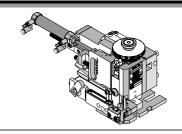
Mini-Mac Applicator Air Feed



Application Tooling Specification Sheet



Order No.63832-0800

FEATURES

- Directly adapts to most automatic wire processing machines
- Applicator designed to industry standard mounting and shut height 135.80mm (5.346")
- Quick set-up time; plus the crimp height, track and feed adjustments can be set without removing the applicator from the press
- Fine adjustment allows users to achieve target with little effort by adjusting in increments of .015mm (.0006") for conductor crimp height and .063mm (.0025") for insulation height
- Independent adjustment rings allow users to quickly adjust the conductor or insulation crimp height without affecting each other.
- Molex applicators with air feed require presses equipped with an air valve. Molex presses with air valves include the TM-4000 (63801-7600).

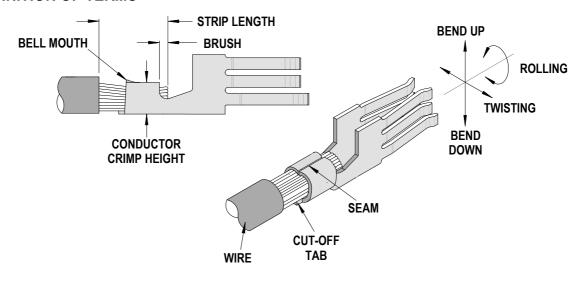
SCOPE

Products: Power 60 Amp Crimp Terminals, 10 AWG

	Terminal Series No.	Terminal Order No		Wire Size		◆Insulatio Maxi	n Diameter mum	Strip Length	
	Selles No.			AWG	mm²	mm	ln.	mm	ln.
46819 46819-0011 10 5.00 9.00 .354 8.00-9.00 .319								.315354	
ſ	◆Overall insulation OD specification for terminal.								

<u>Note:</u> The 63832-0800 applicator must be used with TM-4000 (63801-7600) or an equivalent press with no less than 3 tons.

DEFINITION OF TERMS



Doc No: ATS-638320800 Revision: C Release Date: 07-09-09 Revision Date: 06-14-12 **UNCONTROLLED COPY**

Page 1 of 5

CRIMP SPECIFICATION

Tarminal Carias No.	Bell n	nouth	Cut-off Tak	Maximum	Conductor Brush		
Terminal Series No.	mm	ln.	mm	ln.	mm	ln.	
46819	0.25-1.25	.010049	0.35	.014	1.00-2.50	.039098	

	Bend up Bend down		Twist Roll		Punch Width (Ref)		Seam	
Terminal Series No.	Degree		Degree		Conductor		Seam shall not be	
	Deí	Jiee	Def	jiee	mm	In	open and no wire allowed	
46819	46819 3 3		3	3	4.90	.193	out of the crimping area	

After crimping, the crimp profiles should measure the following.

	Wire	Si-o		Condu	ctor		Pull Force Minimum		
Terminal Series No.	vvire	Wire Size Crim		Height	Crimp Width (Ref.)		Puli Force Wilnimum		
	AWG	mm ²	mm	ln.	mm	ln.	N	Lb.	
46819	10	5.00	2.85-2.95	.112116	5.00	.197	600.51	135.00	

Tool Qualification Notes:

The above specifications are guidelines to an optimum crimp.

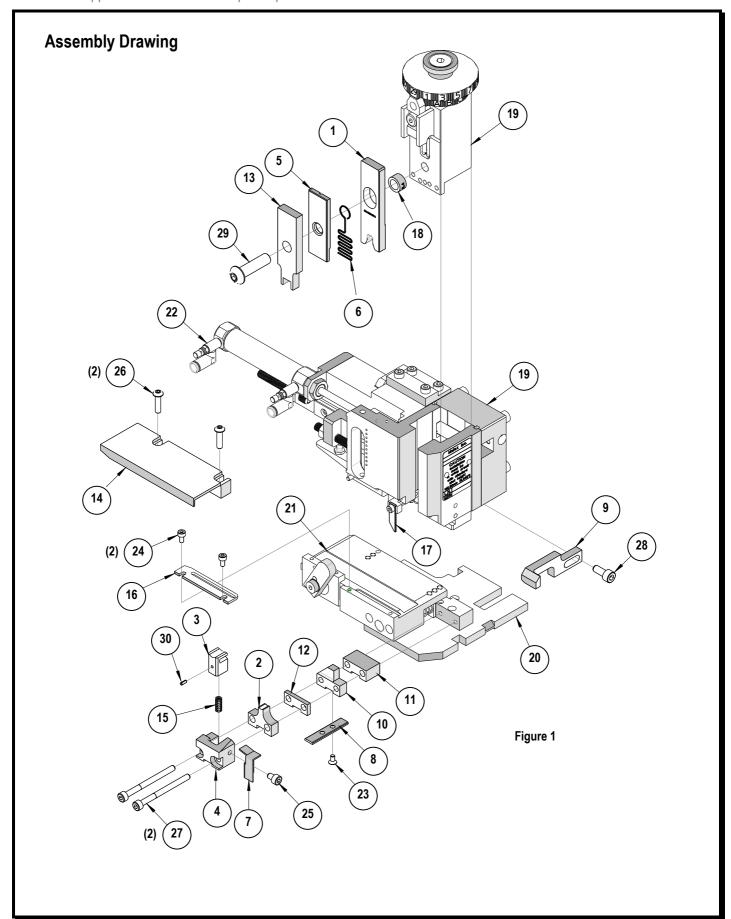
Doc No: ATS-638320800

Release Date: 07-09-09 Revision: C Revision Date: 06-14-12

PARTS LIST

Mini-Mac Applicator 63832-0800										
Item	Order No	Engineering No.	Quantity							
	Perishable Tooling									
	63832-0870 63832-0870		Tool Kit (All "Y" Items)	REF						
1	63465-0070			1 Y						
2	63455-0072	63455-0072	Conductor Anvil	1 Y						
3	63443-0095	63443-0095	Front Cut-Off Plunger	1 Y						
4	63890-0487	63890-0487	Front Plunger Retainer	1 Y						
Other Components										
5	11-18-4848	60800A123	Spring Retainer	1						
6	11-18-4849	60800A124	Wire Hold Down Spring	1						
7	63443-0007	63443-0007	Scrap Chute Front	1						
8	63443-0025	63443-0025	Key	1						
9	63443-1225	63443-1225	Wire Stop	1						
10	63443-1715	63443-1715	Height Spacer (18.50mm)							
11	63443-2214	63443-2214	Coarse Spacer (14.00mm)	1						
12	63443-2304	63443-2304	Fine Spacer (3.20mm)	1						
13	63466-0512			1						
14	63700-0539	63700-0539	Compression Spring	1						
15	63801-3511	63801-3511	Feed Finger	1						
16	63821-0012 Feed Guide		1							
17	63832-0602	3832-0602 63832-0602 Rear Cover		1						
18	63890-0866	63890-0866	Bushing-Punch (Conductor)	1						
Frame										
19	63801-3301	63801-3301	Тор	1						
20	63801-3281	63801-3281	Base	1						
21	63801-4650	63801-4650	Track	1						
22	63801-3501	63801-3501	Air-Feed Assembly	1						
			ware							
23	N/A	N/A	M3 by 6 Long FHCS	1**						
24	N/A N/A		M3 by 6 Long SHCS	2**						
25	N/A N/A		M4 by 6 Long SHCS	1**						
26	N/A N/A		M4 by 12 Long BHCS	2**						
27	N/A N/A		M4 by 50 Long SHCS	2**						
28	N/A	N/A	M5 by 12 Long SHCS	1**						
29	N/A N/A		M8 by 30 Long BHCS	1**						
30										
** Av	** Available from an industrial supply company such as MSC (1-800-645-7270).									

UNCONTROLLED COPY Page 3 of 5 Release Date: 07-09-09 Doc No: ATS-638320800 Revision Date: 06-14-12



Doc No: ATS-638320800 Revision: C Release Date: 07-09-09 Revision Date: 06-14-12

NOTES

- 1. Molex recommends an extra perishable tooling kit be maintained at your facility.
- 2. Verify tooling alignment by manually cycling the press with Applicator before crimping under power. Check that all screws are tight.
- 3. Slugs, Terminals, Dirt and Oil should be kept clear of work area.
- 4. Wear safety glasses at all times.
- 5. For recommended maintenance refer to the Mini-Mac Applicator Manual (Document no. 63880-0000).

CAUTION: This applicator should only be used in a press with a shut height of 135.80 mm (5.346"). Tooling damage could result at a lower setting.

CAUTION: To prevent injury never operate this Applicator without the guards supplied with the press or wireprocessing machine in place. Reference the press or wire processing manufacturer's instruction manual.

CAUTION: Molex crimp specifications are valid only when used with Molex terminals, applicators and tooling.

Contact Information

For more information on Molex Application Tooling please contact Molex at 1-800-786-6539.

Visit our Web site at http://www.molex.com

UNCONTROLLED COPY Doc No: ATS-638320800 Release Date: 07-09-09 Page 5 of 5 Revision Date: 06-14-12