






COMMUNICATIONS

GREENLEE COMMUNICATIONS OFFERS A COMPLETE LINE OF INNOVATIVE AND INDUSTRY-LEADING TEST & MEASUREMENT SOLUTIONS FOR THE COMMUNICATION SERVICE PROVIDER INDUSTRY.



DataScout™ 10G



SPECIFICATIONS

Display & Input	7" WVGA LCD touch screen 800x600 resolution
Weight (Varies by configuration)	0.91 kg (2.0 lbs) minimum 1.36 kg (3.0 lbs) maximum
Dimensions	10 x 6.5 x 2.2 inches (WxHxD) 254 x 165 x 56 millimeters (WxHxD)

ENVIRONMENTAL

Operating Temperature	Operating Temperature: 10°C to 55°C14°F to 131°F
Operating Humidity:	0% to 93% RH non-condensing
Storage Temperature:	-20°C to 70°C -4°F to 158°F
Battery Type:	Li lon battery pack
Run Time:	2-8 hours (varies by test mode)
External Power:	Mains: 110-240VAC, 50-60Hz with adaptors
Enclosure:	Shell: Rugged 1.5mm extruded aluminum Boot: Rubber with Wi-Fi® antenna storage slot Kickstand: Powder coated steel

CONFIGURATION OPTIONS

	CAT. NO.	DESCRIPTION	
	TABLET CONTROLLER		
N	DS10G-HW-B1	Base Controller Without Datacom Interface	
N	DS10G-HW-B2	Base Controller With Datacom Interface	
TEST INTERFACES			
N	DS10-HW-WIFI	Wi-Fi®	
N	DS10-HW-ETH	Dual 10/100/1000T/X & 10G Ethernet	
N	DS10-HW-PDH1	Dual DS1	
N	DS10-HW-PDH2	DS3 & Dual DS1	
N	DS10-HW-P	ISDN-PRI	
N	DS10-HW-DDS	Digital Data Services (DDS)	
N	DS10-HW-T	Transmission Impairment Measurement System (TIMS)	

Wi-Fi® is a registered trademark of the Wi-Fi Alliance.

*As compared to competitive network analyzer model Subject to change without notice.

CUSTOMIZABLE FOR ANY WORKGROUP

FASTER TIME TO RESULTS

- · Ready to test in 25 seconds
- Unique DS0 (TIMS) to 10G Ethernet solution
- · Test multiple services simultaneously

SIMPLE TO USE, FAST TO LEARN

- · Touch screen tablet design
- · Portrait and landscape modes
- Intuitive test configuration
- · Exportable results

RUGGED & RELIABLE

- Plug & stay No modules to lose!
- Replaces up to 8 handhelds*
- · Light yet sturdy aluminum housing
- · Protective non-slip boot with kickstand

DESIGNED FOR:

- · Service Providers
- Utilities
- Mobility
- Enterprise

Test Kits Include:

- · DataScout 10G analyzer
- Universal charger with adapter blades

SOFTWARE OPTIONS

OUT THATE OF TIONS		
CAT. NO.	DESCRIPTION	
ETHERNET TEST OPTIONS		
DS10G-SW-201	Adds dual port 1Gb Ethernet testing	
DS10G-SW-110	Activates single 10G test interface	
DS10G-SW-210	Adds dual port 10Gb Ethernet testing	
DS1 TEST OPTIONS		
DST-SW-DT1	Adds dual port T1 testing	
DST-SW-N1	Adds T1 CSU/NIU emulation	
DST-SW-V	Adds DS0 voice analysis	
DST-SW-E	Adds Euro/Asian ISDN-PRI support	
DST-SW-X	Adds DSO drop, insert & bypass	
DST-SW-DCOM	Adds DATACOM DTE/DCE interface testing	
DST-SW-E1	Adds E1/T1 On-The-Fly testing	
DS3 TEST OPTIONS		
DST-SW-H3	Adds DS3 thru-mode testing	
DST-SW-D1D	Adds DS1 drop from DS3 signal	
DST-SW-NX	Adds DS3 CSU/NIU emulation	
TIMS TEST OPTIONS		
DST-SW-PR04	Adds 4-button frequency program	
DST-SW-4	Adds 4-WIRE $100/135\Omega$ testing	
DST-SW-EM	Adds E&M TYPE I-V signaling, trunk, PBX and Tie Line testing	
DST-SW-DG	Adds measurement of dropouts, hits, amplitude, and phase jitter	
DST-SW-TON	Adds transmit of warble ID tone	



PHONE 1 760-510-9539 PHONE +44 (0) 1633 627710













DataScout™ 10G Product Specifications

PRODUCTIVITY APPLICATIONS

- · Chrome web browser
- Google maps
- · Email, notes & contacts
- · PDF viewer
- Onboard user manual & videos
- · Remote control/upload via LAN

802.11 WIRELESS VALIDATION

- Tests for proper 802.11 b,g,n configuration
- · Performs channel scan
- · Graphical frequency/channel/power
- · Remote control via Wi-Fi

ETHERNET VALIDATION

- Dual 10/100/1000T/X SFP Ethernet ports
- 10 Gigabit Ethernet SFP+
- BERT
- Optical power measurement
- PING & Traceroute
- RFC-2544 with quick test validation
- Loopback, monitor and thru modes
- · Easy to read graphical reports

DS3 TESTING

- · Automatic self test on connection
- STS-1 signal detection
- Simultaneously test Dual T1 and DS3

DS1 TESTING

- Dual T1/E1 testing
- PRI-ISDN NT/TE emulation
- T1 to Ethernet Bridging
- · DS0 Voice & Data Testing
- CSU/NIU Emulation Mode
- VT100 emulation
- · Frame Relay option

SIGNALING (TIMS/DS0) TESTING

- · Comprehensive VF test suite
- TIMS 2/4 wire plus wideband
- CO/PBX emulation
- Perfect replacement for Am5, CXR-704, HP4935A

4 WIRE DDS TESTING

- · CSU/DSU emulation
- 56K primary/secondary modes
- 64K clear channel mode
- Real-time received byte display
- Monitor received signal level

DATACOM TESTING

- Sync/Async & DTE/DCE modes
- V.35, RS232, RS449, RS530, X21

INTELLIGENT TIMING VERIFICATION

- · Verifies network timing systems
- Combines oscilloscope, T1 test and switch box
- Composite clock/pulse analysis
- Eliminates need for expensive storage oscilloscope
- Test 10 T1/E1 circuits in seconds



MULTI-NETWORK TEST ANALYZERS

DataScout™ 1G





DS1G-BAS

FASTER TIME TO RESULTS

- · Ready to test in 15 seconds
- Efficient SLA verification
- · Results can be exported for easy sharing

REDUCE TIME TO REPAIR

 All-in-one analyzer that is simple to use and fast to learn, enabling technicians to quickly determine and resolve network issues, regardless of the source

NO MODULES REQUIRED

- · Eliminates the need for multiple test modules
- Combines seven different physical layer test protocols into one complete handheld testing solution, saving time and money

DESIGNED FOR THE TECHNICIAN

- · Ruggedized for demanding environments
- · Ergonomically designed to be the lightest and smallest on the market
- · Long battery run time provides extended field testing

Test Kits Include:

- DataScout 1G analyzer
- · Universal charger with adapter blades
- · Padded storage case
- Stylus
- USB adapter
- Wi-Fi® Antenna

SPECIFICATIONS

Interfaces	Management: LAN 10/100 Base-T USB: Mini-USB with adapter Headset: Mini USB connector ear bud
Wi-Fi	802.11 b/g/n
Display & Input	3.5" TFT Touch Screen LCD
Weight	1.65 lbs (0.75 kg) without battery 2.2 lbs (1 kg) with battery
Dimensions	3.94 x 8.27 x 1.66 inches (WxHxD) 100 x 210 x 42 millimeters (WxHxD)

CONFIGURATION OPTIONS

CAT. NO.	DESCRIPTION
DS1G-BAS	Ethernet Analyzer
DS1G-PDH1	DS1 analyzer (T1 or E1)
DS1G-PDH2	DS1/DS3 analyzer (T3/T1 or E3/E1)



ENVIRONMENTAL

Operating Temperature	0°C to 50°C
Operating Humidity	5% to 90% non condensing
Storage	-10°C to 70°C
Battery	Type: Li lon battery pack, 7.4V, 4800mAh Run Time: 7-10 hours typical (varies by test mode)
External Power	Mains: 110-240 VAC, 50-60 Hz
Enclosure	Ruggedized ABS with rubber shell

SOFTWARE OPTIONS

CAT. NO.	DESCRIPTION
DS1G-SW-BAS	Adds single stream Ethernet tests to DS1G-PDH1 or PDH2
DS1G-SW-ADV	Adds multiple stream Ethernet and Y.1564 tests
DS1G-SW-WIFI	Adds Wi-Fi® analysis
DS1G-SW-VOIP	Adds VoIP analysis
DS1G-SW-IPTV	Adds IPTV analysis
DS1G-SW-E1	Adds E1 to T1 analyzer
DS1G-SW-T1	Adds T1 to E1 analyzer
DS1G-SW-DC0M	Adds DATACOM testing
DS1G-SW-CODIR	Adds Co-Directional testing
DS1G-SW-E3	Adds E3 testing to T3 analyzer
DS1G-SW-T3	Adds T3 testing to E3 analyzer
DS1G-SW-C37	IEEE C37.94 Teleprotection analysis











WIRELESS TEST SOLUTION

AirScout™





- The innovative Wi-Fi test solution
- Enables whole home or small business Wi-Fi® readiness testing in minutes
- Determines real "Quality of Experience" in multiple locations simultaneously

CAT. NO.

DESCRIPTION

N ASK302 N ASK306

Two Client Solution in Carry Case Six Client Solution in Carry Case

ASM300

Individual Master Controller

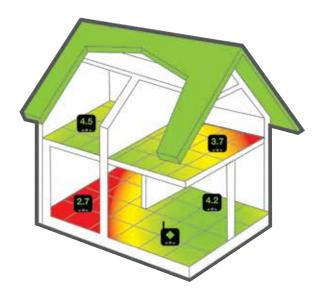
ASC300

Individual Client

SPECIFICATIONS

	Height	1.81" (46.2 mm)
ASM Controller	Width	5.83" (147.6 mm)
	Depth	5.79" (146.8 mm)
	Weight	332 g (11.7 oz)
	Height	1.46" (36.83 mm)
ASC Client	Width	4.88" (124.46 mm)
ASC CHEIR	Depth	4.88" (124.46 mm)
	Weight	247 g (8.71 oz)
	Height	14.6" (370 mm)
ASK306	Width	11.8" (300 mm)
ASKSUO	Depth	6.69" (170 mm)
	Weight	11.7 lbs (187.2 oz)
	Operating Temperature	0 to +55 °C / 0 to +131 °F
Environment	Storage Temperature	-20 to +65 °C / -4 to +149 °F
Elivirollillelit	Operating Humidity	20-80% RH non condensing
	Storage Humidity	10-90% RH non condensing
	FCC	
Compliance	Canada Regulatory Requ	irements (ICES-003)
	CE Compliance	

- · Industry leading Application benchmark testing
- · All 802.11 types benchmarked
- · Validation testing over time increasing accuracy
- Determines, throughout the home in one survey:
 - · Signal strength
 - · Network congestion
 - · Signal to noise ratio
 - · Real throughput rates
 - · Application performance in each location
- Up to 30 Clients supported
- · Results recorded locally and in a cloud database for future reference



Wi-Fi® is a registered trademark of the Wi-Fi Alliance.

NORTH AMERICA PHONE 1 800-642-2155

LATIN AMERICA

EMEA

PHONE 1 760-510-9539 PHONE +44 (0) 1633 627710

www.greenlee.com

CABLE MAINTENANCE TEST SET

Sidekick® Plus Copper and DSL Test Set





- Saves time Easy-to-use mode selection dial and operation minimizes training needs and saves time on the job
- Versatile Combines your copper qualification needs with DSL sync and service testing in one test set
- Fully loaded The Sidekick® Plus xDSL comes complete with all you need to perform tests on the copper networks that support DSL services
- No modules needed Advanced cable diagnosis and troubleshooting in a single test set

Applications

Helps technicians diagnose and troubleshoot problems with twisted pair cable Install, qualify, and maintain DSL services

Features

Bonded Modem With xDSL:

- Pair bonding
- ADSL2+/VDSL2+
- Vectoring
- Broadcom BCM63168
- · Automated test scripts
- USB export/import of test results/profiles
- 35MHz Wideband Noise Spectrum Analysis
- 4.4MHz Loss Measurement Test
- 35MHz Impulse Noise Step
- TDR with auto bridgetap detection (zero dead zone)

ADSL/VDSL Modem Sync And Service Tests:

- DSL Showtime
- · Bits per Tone Graph
- Signal-to-Noise Ratio Graph
- HLOG Graph
- Error Counter
- Upper Layer Testing: Ping, Trace-route, HTTP, FTP

Standard Features:

- Advanced Dual Trace Pulse TDR (Zero Dead Zone)
- Resistive Fault Locator (Detects up to 20MΩ)
- 1GΩ Leakage Test (Insulation Resistance)
- Longitudinal Balance Test
- Ground Resistance Test
- Stress Test
- AC/DC Voltage
- Resistance
- Open Meter
- Loop Current
- Circuit Loss
- Tracing Tone Generator
- Reference Tone

	CAT. NO.	UPC NO.	DESCRIPTION		
N	1155-5001	01316	Sidekick Plus Kit LCC		
N	1155-5003	01324	Sidekick Plus Kit SCC		
N	1155-5005	01463	Kit, Sk Plus, Impulse Noise, Step TDR		
N	1155-5009	01317	Sidekick Plus With Wideband		
N	1155-5010	01318	Sidekick Plus With Wideband & Adsl/Vdsl Sync LCC		
N	1155-5011	02275	Sidekick Plus With Wideband & Adsl/Vdsl Sync SCC		
N	1155-5012	04197	Sidekick Plus Pair Bonded Modem - Fully Featured		
N	1155-5013	03838	Sidekick Plus Pair Bonded Modem - Fully Featured SCC		













Sidekick® Plus ADSL Far-End-Device

NEWPRODUCT



*For use wit	h the Sidekick® Plus Models
1155-5009	Sidekick® Plus with Wideband
1155-5010	Sidekick® Plus with Wideband & ADSL/VDSL Sync LCC
1155-5011	Sidekick® Plus with Wideband & ADSL/VDSL Sync SCC
1155-5012	Sidekick® Plus Bonded Modem - Fully Featured
1155-5013	Sidekick® Plus Bonded Modem - Fully Featured

For use with the Sidekick® Plus as a complete ADSL testing solution

Applications:

- · Helps technicians diagnose and troubleshoot problems with twisted pairs at the far end of the cable
- · Install, qualify, and maintain ADSL services

Benefits:

- · Helps qualify pairs for ADSL service with ease
- · Reduces testing time and increases technician productivity

Features:

- K-Test Far-End-Device straps the pair under test
- TDR Far-End-Device can alternately short and open the pair to verify the end-of-line
- Noise Far-End-Device provides a line termination
- Loss Far-End-Device provides single or multiple reference tones
- Longitudinal Balance Far-End-Device provides an IEEE 455-1985 **Longitudinal Balanced Termination**
- Autotest The Sidekick Plus manages the operation of the Far-End-Device during the test sequence
- Short Pair Verifies loop length
- Short Pair to Ground Determines pair resistive balance
- · Remote activation via Sidekick® Plus
- · Ability to connect and disconnect Central Office and Customer Premise equipment
- · Supports Second Pair Testing
- · Generates tones for pair ID and pair tracing
- Capability to generate tones over a range of frequencies from POTS to ADSL

Kit Includes:

- Sidekick® ADSL Far-End Device Unit
- · RJ45 to Telco clip leads
- · Canvas carry case

	CAT. NO.	UPC NO.	DESCRIPTION
N	1157-5001	03958	Sidekick® FED Kit

NORTH AMERICA LATIN AMERICA **EMEA** PHONE 1 760-510-9539 PHONE +44 (0) 1633 627710 PHONE 1 800-642-2155

Sidekick® T&ND



- · Easy-to-read digital LCD display
- Internal Dialer for making Transmission Test connections
- Autotest performs 22 individual tests at the touch of a button
- Determines the stressed noise susceptibility of dry and working pairs
- Measures AC/DC Volts, Leakage, resistance, and loop current
- Performs circuit loss, circuit noise (metallic noise), and power influence tests
- · Built-in open meter
- · Locates up to 4 load coils
- · Single set up for Tip-Ring, Tip-Ground, and Ring-Ground tests
- · Field replaceable test leads
- · On-screen display of "LOW BATTERY" when batteries are near failure.

SPECIFICATIONS

Weight	2 lbs.	Opens	0 to 60 kft.
Dimensions	10.75" X 4.25" X 2.5"	Loop Current	0 to 100 mA
AC Volts	300 Vrms max.	Load Coil	up to 4
DC Volts	± 300 Volts max.	Circuit Loss	+1 to -15 dB
Resistance	1 Megohm max.	Power Influence	40 to 100 dBmC
Leakage	100 Megohm max.	Circuit Noise	0 to 75 dBrnC
Stress	0 to 82 dBmC	Power	Four AA Batteries

	CAT. NO.	UPC NO.	DESCRIPTION
	1144-5000	60853	Sidekick T&ND Test Set
R	1134-1002S	60752	Case

Sidekick® T&N



- Five transmission and noise tests
- Determines the stressed noise susceptibility of dry and working pairs
- Measures resistance, AC/DC volts, and capacitive kick
- · Provides tone for twisted pair or crossed conductor identification
- Single setup for testing Tip-Ring, Tip-Ground, and Ring-Ground
- Minimal drying effect in all ranges
- · Field replaceable leads
- · Softcase with adjustable strand hook
- · Low battery indicator light

SPECIFICATIONS

Dimensions	10.75" x 4.25" x 2.5"	Stress Test	0 to 82 dBmC
Weight	2 lbs.	Loop Current	0 to 100 mA
Resistance	Rx1: Reads 0 to 2000 Ω	Circuit Noise	0 to 75 dBmC
	Rx1K: Reads 0 to 2 MΩ	Circuit Loss	-15 to +1 dB
Leakage	Rx10K: Reads 0 to 20 $M\Omega$	Power Influence	50 to 100 dBmC
DC Voltage	0 to 300 volts DC	Operating Temp.	-4°F to +140°F
AC Voltage	0 to 300 Vrms	Power	Four AA batteries

	CAT. NO.	UPC NO.	DESCRIPTION
	1137-5002	60526	Sidekick T&N
R	1131-0202	60751	Test Leads
R	1134-1002S	60752	Case











Sidekick® 7B



- · Determines the stressed noise susceptibility of dry and working pairs
- Measures resistance, AC/DC volts, and capacitive kick
- Provides tone for twisted pair or crossed conductor identification
- Single setup for testing Tip-Ring, Tip-Ground, and Ring-Ground
- Minimal drying effect in all ranges
- Field replaceable leads
- · Softcase with adjustable strand hook
- · Low battery indicator light

SPECIFICATIONS

Dimensions	10.75" x 4.25" x 2.5"
Weight	2 lbs.
Resistance	Rx1: Reads 0 to 2000 Ω ; Rx1K: Reads 0 to 2 M Ω
Leakage	Rx10K: Reads 0 to 20 $M\Omega$
DC Voltage	0 to 100 Volts DC
AC Voltage	0 to 200 Vrms
Stress Test	0 to 82 dBmC

	CAT. NO.	UPC NO.	DESCRIPTION
	1134-5029	60525	Sidekick 7B
R	1134-1002S	60752	Case
R	1131-0202	60751	Test Leads

Sidekick® V.O.C.



- Identifies defective inside wire and jacks
- · Measures resistance, AC/DC volts, quasi square wave, and pair balance
- Identifies shorts, opens, crosses and grounds
- · Replaces the need for other meters
- Provides tone for twisted pair or crossed conductor identification
- Single set-up for testing Tip-Ring, Tip-Ground, and Ring-Ground with ground connection
- · Field replaceable leads
- Softcase with adjustable hook
- · Low battery indicator light

SPECIFICATIONS

Dimensions	10.75	x 4.25 x 2.5 inches		
Weight	2 lbs.			
Resistance	Rx1: R	Rx1: Reads 0 to 2000 Ω		
	Rx1K:	Reads 0 to 2 Megohms		
Leakage	Rx10K	C: Reads 0 to 20 Megohms		
DC Voltage	0 to 10	0 to 100 Volts DC		
AC Voltage	0 to 200 Vrms			
Stress Test	0 to 82 dBmC			
Operating Temp	-4°F to +140°F			
Power	Four A	Four AA batteries		
CAT NO	LIDC NO	DECCRIPTION		

	CAT. NO.	UPC NO.	DESCRIPTION
	1143-5000	60527	Sidekick V.O.C.
R	1134-1002S	60752	Case

NORTH AMERICA LATIN AMERICA EMEA
PHONE 1 800-642-2155 PHONE 1 760-510-9539 PHONE +44 (0) 1633 627710

CABLE & SERVICE TESTING

TM-700 Tele-Mate™ Telephone Test Set





VIDEO
A PRODUCT VIDEO IS
AVAILABLE, SCAN THIS QR
CODE OR VISIT:
www.youtube.com/GreenleeDEMO

SPECIFICATIONS

Technical Specifications

 Length:
 9.25" (235 mm)

 Width:
 2.5" (64 mm)

 Height:
 3.25" (83 mm)

- · Complete telephone set with ringer
- Phone-to-phone intercom, compatible with other SmartIntercom[™] devices
- . Modular or alligator clip connection
- · Amplified loudspeaker line monitor
- Headset or handset operation
- Tone and pulse dialing
- Large 10-location speed dialing memory
- · Multi-memory redial
- DTMF digit detection and measurement
- Tone output mode
- Caller ID with name display
- · Call waiting Caller ID
- · Missed call indication
- . DSL compatible, high impedance monitor and filters
- · Glow-in-the-dark keypad
- · Line voltage and current display
- · High voltage detect and lockout
- · High current detect and lockout
- Uses 2 AA/LR6 batteries (included)
- · Quick release belt-clip

CAT NO.	UPC NO.	DESCRIPTION	QTY.
TM-700	00984	TM-700 Tele-Mate™ TELEPHONE TEST SET	1

TM-500 Tele-Mate™ Telephone Test Set



Technical Specifications

SPECIFICATIONS

 Length:
 9.25" (235 mm)

 Width:
 2.5" (64 mm)

 Height:
 3.25" (83 mm)

- · Luminescent (glow-in-the-dark) keypad
- · Can be used safely on a DSL enabled line
- High Impedance Monitor for monitoring line without disrupting existing traffic
- Over voltage and over current protection
- · Tone and Pulse dialing for versatility on old and new phone lines
- Polarity test with LED indicator
- 32 digit last number redial and pause
- 10 number speed dial
- · Adjustable volume control plus mute
- Pause
- · Flash to generate a timed break recall
- · Line powered, no battery needed
- · Headset (included) for hands free operation
- · RJ11 socket
- · Quick release belt-clip

CAT NO.	UPC NO.	DESCRIPTION	QTY.
TM-500	00486	Telephone Test Set W/ ABN "Bed-Of-Nails" Croc Clips (POP)	1
TM-500T	00494	Telephone Test Set W/ ABN "Bed-Of-Nails" Croc Clips (Boxed)	1
TM-500i	00643	Telephone Test Set W/ Small Croc Clips (Boxed)	1















Nautilus Range Telephone Test Sets



- Waterproof tested to an IEC IP67 rating, these test sets are so impervious to water they can actually withstand submersion, though they actually float
- The PE961 features our DigAlert™ over-voltage alarm and lock-out function to reduce the risk of damaging or knocking out digital service lines
- Built-in DSL Filter
- Ten-number speed dial memory (32 digits each)
- · Last number redial
- · Precise hook flash
- · Microphone mute
- · Audible and visual mode indicators
- Polarity test in any mode
- Unique quick-release belt clip
- · Premium cord set with bed-of-nails and piercing pin clips
- · Luminescent Keymat

	CAT. NO.	UPC NO.	DESCRIPTION
	PE930	60487	Telephone Test Set
	PE945	60489	Test Set with Two-Way Hands Free
	PE961	60511	Test Set with Two-Way Hands Free and DigAlert
A	PE901	60492	Ground Start Cord Set
R	PE902	60493	Cord Set

FEATURE	PE930	PE945	PE961	
Monitor safe for data	V	~	V	_
Adjustable Ringer	~	✓	✓	
Waterproof Design	~	✓	✓	
Loud Speaker Listening		✓	✓	
Two-Way Hands Free		✓	✓	
DigAlert™ Data Lock-out			✓	
ADSL Compatible	~	✓	✓	

NORTH AMERICA LATIN AMERICA EMEA
PHONE 1 800-642-2155 PHONE 1 760-510-9539 PHONE +44 (0) 1633 627710

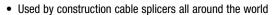
ToneRanger



- Direct buried fault location, it gives an exact location to the fault.
- · Locates open shield and open bond faults
- Locates twisted-pair resistance faults in aerial, underground, and direct buried cable
- Locates splits, opens and bridge taps
- Uses low voltage and does not damage cable, circuit cards, C.O. or subscriber equipment
- Sends Pair ID tone through wet pulp and saves service outage time on small count section throws
- · Locates open shields and shield to earth faults
- · Does not interfere with DSL, IPTV or digital services on adjacent lines
- · NEW easy user interface

CAT. NO.	UPC NO.	DESCRIPTION
10101-50000	12734	TF1A Kit, ToneRanger Aerial
10101-51000	20206	TF1ABL Kit, ToneRanger Aerial and Buried
10101-51100	20202	TF1AP Kit, ToneRanger Aerial with Pair ID
10101-51200	12733	TF1AB Kit, ToneRanger Aerial with Buried Wand
10101-51300	12732	TF1AL Kit, ToneRanger Aerial with Layup Stick
10101-51400	52019	TF1ABLP Kit, ToneRanger with Aerial, Buried & Pair ID
52042471	-	Transmitter Test Cable

Throwmaster® Paragon



• Transfer telephone/broadband services during normal working hours.

· Does not interrupt important customers

· Simple to follow interface and process for successful transfer of circuits

• LED's on the cords aid in telling the user in the cut, transfer and splice

 Compatible with T-1, HDSL, HDSL-2, HDSL-4, ADSL and other services less than 10Mb/s

 Each step is automatically tested and verifies the circuit is complete at the end of the transfer













1155 Fault Loop Simulator



- Simulates 8 faults that can be used individually, or in a combination:
 - Cross battery
 - Resistive 5 kohm load to ground
 - Resistive 500 ohm short
 - Two balanced bridge taps
 - 60 ohm series resistance fault
 - 60 Hz Power Influence
 - High frequency noise
- · 1910 foot cable length
- Battery operated
- Rugedized case
- Convenient Test Lead connections.
- Three access locations in the span for custOm faults
- Train users on real twisted-pair faults
- Test multiple test set functions such as RFL, TDR, Power Influence, Stress, Leakage, Resistance, impulse noise and others
- Verify results from the field in a controlled environment
- Demonstrates how noise increases with pair imbalances
- Show differences between shorts, bridge taps, series faults and opens with a TDR

CAT. NO.	UPC NO.	DESCRIPTION
1155-7001	57691	Test Set

4-6-8 Modular Adapters



- Nylon-reinforced ABS plastic body.
- Easy-to-read wire layout.
- Removable/replaceable patch cord.
- Inline adapters.
- Snagless plugs.
- Belt clip.
- Notched copper contacts keep alligator clips attached during testing.

CAT. NO.	DESCRIPTION
PA1902	RJ45 Modular Adapter (8-way)
PA1903	RJ11 Modular Adapter (6-way)

NORTH AMERICA PHONE 1 800-642-2155

LATIN AMERICA PHONE 1 760-510-9539 PHONE +44 (0) 1633 627710

EMEA

TurTEL® Modular Adapters/Polarity Tester





- Use with tone generators, test sets and other test devices to troubleshoot and isolate problems with telephone circuits
- Two jacks allow in-line testing without service interruption
- The TurTEL 8 has two eight-position, eight-wire jacks
- Simple, push button operation to check polarity and power
- Reduced chance of shorting adjacent alligator clips due to unique shape
- Test contacts are perforated to provide sure grip for alligator clips or use of probes
- · Patch cord included
- · Heavy-duty stainless steel belt clip

CAT. NO.	UPC NO.	DESCRIPTION
46050	46050	TurTEL 8 Modular Adapter

TelScout® TS90



SPECIFICATIONS

Operating: 32° F to 77°F (0° C to +45° C). Non-operating: 12° F to 92°F (-20° C to +60° C).Humidity - 95% RH, non-condensing.

EMI Emissions – EN55011 class A. EN60555-2.

Power

Battery Operation – Battery Type: Six AA Alkaline.

Operating Time: >4.5 hrs. with backlight off.

Battery Saver:

Selectable for 5 to 30 minutes or disabled.

- · Two Pair Test Capability
- · One-Step Setup
- · Automatic Instrument Control Mode
- 45,000' (15 km) Fault Location Capability
- Splash and Drip Proof
- · Single-Button Zoom Function
- · Pair Comparison Mode
- Splits/Crosstalk Mode
- Intermittent Fault Location
- . Measures Distance to Fault in Feet, Meters, or Time
- Configurable for Any Cable Type and Vp (0.300 to 1.000)
- Accurate (±3 ft. at 10,000 ft.)
- On-line Tutorials
- Large Backlit Display

SPECIFICATIONS

Physical	Dimensions	in.	mm	
	Height	5.6	141	
	Width	8.3	211	
	Depth	1.8	43	
	Weight Net	.lb 2.2	kg. 1	

	CAT. NO.	UPC NO.	DESCRIPTION
	TS90INTL	26345	Telescout, International TS90
R	012154500	60740	Leads
R	THM5BAT	60756	Rechargeable Battery Pack







CableScout™ TV220 - TDR Cable Tester for CATV



- Easier-to-use GUI interface requires little or no training
- PC application is compatible with all the current operating systems
- Improved clarity and trace functionality makes it even easier to identify faults on-screen and determine noise versus the fault
- Even higher SNR and Resolution makes it easier to identify events that were previously difficult or impossible to find
- Zero dead zone at the launch allows the user to see faults immediately
- Improved trace update rate allows you to see changes to the fault faster (5 times/sec. versus 2 times/sec.)
- Higher capacity to hold traces
- · USB interface for trace download
- · Lighter weight and longer charge life with the new lithium-ion battery
- TestWizard[™] one-button testing
- Automatic Return Loss Measurements
- **Automatic Multiple Event Marking**
- High-Resolution, Short Pulse Width (1 ns)
- · Rugged enough to withstand a 2 meter drop

	CAT NO.	UPC NO.	DESCRIPTION
	TV220	00676	TDR for CATV Broadband
R	TV220-0350	17404	Soft Carrying Case
Α	1155-1010	25877	Power Supply, AC-DC
Α	174173401	21640	Vehicle DC Adapter/Charger
R	174326900	21641	Replacement Power Cord

SPECIFICATIONS

Output	Test Signal Output - 1/2 Sine
	A 11 1 AV. 1 75 A

Amplitude – 4V into 75 Ω Pulse Width - 1 ns, 5 ns, 25 ns Output Impedance – 75 Ω

Acquisition System Bandwidth - 400 MHz

Return Loss Automatic at cursor location

Resolution: ±1 dB

Input Protection $-\pm400$ VDC + peak AC up to 440 Hz,

30-second duration

Maximum Distance Range - 12,000 ft. (3,658 m),

depending on cable type and condition

Gain - 0 to 72 dB

Waveform Storage - Minimum of 20 waveforms with notes

Distance Accuracy

0 to 2,000 ft.: ± 2 ft. \pm uncertainty in Vp 2,001 to 6,000

ft.: ± 3 ft. \pm uncertainty in Vp 6,001 to 12,000 ft.: ± 4 ft. \pm

uncertainty in Vp Meters:

0 to 610 m: ± 0.6 m \pm uncertainty in Vp

611 to 1830 m: ±0.9 m ± uncertainty in Vp 1831 to 3658

m: ±1.2 m ± uncertainty in Vp

Resolution: 640 x 440 (281,600 pixels) Display

Size: 7.2 inch

Type: High contrast LCD

Backlight: Operator switchable

Waveform Display Resolution - 0.33% of selected range,

4.5 cm (0.15 ft.) minimum

Display Ranges - Twelve display ranges from 6 ft. (1.8 m) to 12,000 ft. (3,658 m), plus single-button

zoom window

Output Port - Serial 9-pin D type connector Distance Measurements - Meters, feet, nanoseconds

SPECIFICATIONS

Power

AC Operation -Voltage Ranges: 110 V, 220 V, or 240 V with appropriate

AC to DC adapter

Line Frequency: 50 Hz to 60 Hz

DC Operation -

Voltage Range: 9 to 16 VDC @ 1A (charging and operating) Battery Operation -Type: Internal Li-Ion rechargeable battery

Operating Time: Typically 12 hours continuous operation

(backlight off)

Battery Savers (user selectable) -Shutoff: 5 to 30 minutes or disabled

Backlight: Shutoff 5 to 30 minutes, disabled, or always on

General Characteristics

Temperature -Operating: -10° C to +40° C (+11° F to +104° F) Non-

operating: -20° C to +60° C (-4° F to +140° F) Humidity

- 10% to 95% (non-condensing)

Field Usage - Shock, water, and dust resistant

Durability - Survives drop of 2 meters (6 ft.) to concrete in

standard soft case. Drip proof, dust resistant

EMI Emissions -EN55011, Class A

EN60555-2

Safety -CE (Low Voltage Directive)

PHYSICAL

Dimensions	Centimeters	Inches	
Height	24	9.5	
Width	30	11.5	
Depth	9	3.5	
Weight	Kilograms	Pounds	
Net	3	6.4	

NORTH AMERICA LATIN AMERICA **FMFA** PHONE 1 760-510-9539 PHONE +44 (0) 1633 627710 PHONE 1 800-642-2155

CableScout™ TV90



- High performance easy to use Time Domain Reflectometer for Coaxial testing applications
- Employs optimized pulsing and sampling, coupled with advanced filtering and signal-processing techniques to ensure clean waveform and easy identification
- · Context-sensitive help screens for all functions
- Small, portable and lightweight 2.2 lbs. (1kg)
- Includes rechargeable battery pack
- Includes twisted pair adapter and test probe

	CAT. NO.	UPC NO.	DESCRIPTION
	TV90US	12600	TV90 CableScout™ TDR
R	THM5BAT	60756	Rechargeable Battery Pack
Α	THM5AC	21729	AC Adapter 110V
R	TS90-0350	21739	Soft Carrying Case

SPECIFICATIONS

- Easy to operate (help screens available for all functions)
- Fast fault finding with automatic gain and vertical waveform positioning
- One-button Expand/Full View Function and zoom control.
- Precision accuracy 0-200 ft +- 2 ft. 1% beyond.
- · Range up to 4000 ft.
- · High-resolution with optimizing pulse and sampling and advanced filtering
- Input Protection: 200 VDC + Peak AC.
- Rugged designed for harsh environments
- · Large 7.2-in. high-resolution backlit display.
- International power supply options

Environmental Temperature:

Operating: 32° F to 77°F (0° C to +45° C). Non-Operating: 12° F to 92°F (-20° C to +60° C).

Durability: Survives Drop test of 6 foot (2m) to concrete in soft case Power: 110 V, 220 V, 240 V with appropriate power adapter Battery type: 6 AA Alkaline and NiCad rechargeable pack. 4.5 hours continuous operation with adjustable battery saver modes

Standards UL, FCC EMI, CAN/CSA, EN, and CE









WIRE & CABLE IDENTIFICATION

Classic 77 Series Tone Generators

FEATURES / SPECIFICATIONS	77HP-G	77HP-G/6A	77M-G	
Selectable Warble Tone	V		·	
Continuity Testing	LED & Beeper	LED & Beeper	LED	
Polarity Testing	V	✓	✓	
Talk Battery Supply	✓	✓	✓	
Two-line Modular Test Lead (RJ-11)	✓	✓		
Three-color LED (identifies AC ring voltage)	V	<i>V</i>	✓	
Weather-Resistant Design	✓	✓	✓	
Bent Nose Clips with Bed-of-Nails Penetrator		✓		
RJ11 & RJ45 socket	✓	✓		
Lanyard	V	<i>V</i>		
Battery Operated (9V not included)	V	V	V	







Classic 77 Series Tone Generators



Permits technicians to identify the conductor within a bundle, at a crossconnect point or at the remote end. Can be used on twisted pair wiring (telecom, datacom, etc.), single conductors, coaxial cables, de-energized AC wiring and most other wiring.

	CAT. NO.	UPC NO.	DESCRIPTION		
77HP-G 49991		49991	77H-GP Tone Generator		
	77HP-G/6A 49992		77HP-G/6A Tone Generator (ABN clips)		
	77M-G	49993	77M-G Tone Generator (basic)		
Note: Not for use on energized AC wiring					
	CAT. NO.	UPC NO.	DESCRIPTION		

Tone Generators

Leather Belt Holster for Classic 77 Series



08686

77CS

Replacement Piercing Clips



- These traditional telco-style clips can be used with almost any style
- · Clips feature bent nose design for use on 66 style punchdown blocks and bed-of-nails penetrator for use on insulated wires.
- · Package of two clips with red and black boots.

	CAT. NO.	UPC NO.	DESCRIPTION
R	RPC	08710	Piercing Clips

Station Master Pro



- Troubleshoot irrigation systems
- Activate and cycle solenoids
- Test solenoids for continuity
- Send tone to identify wires
- Measure clock voltage
- · Low battery indication
- Easy-to-understand LEDs
- Test leads with Bed-of-Nails and piercing Pin Clips
- 1-year limited warranty

SPECIFICATIONS

Minimum Voltage for Clock LED 15 VAC

(LED intensity increases as voltage increases)

 Minimum Battery while Testing
 10.5 VDC

 Maximum Input Voltage between Test Leads
 28 VAC

 Solenoid Circuit Recharge Time
 2.5 seconds

Maximum Distance Range to Activate one Solenoid

12 AWG Loop 3000-13000 feet 14 AWG Loop 2000-8500 feet 18 AWG Loop 500-3000 feet 9V alkaline batteries

Power Source9V alkaline batteriesBattery Life3 hours continuousOperating/Storage Temp. $32^{\circ}F - 122^{\circ}F (0^{\circ} - 50^{\circ}C)$

CAT. NO.	UPC NO.	DESCRIPTION
24B	86786	Station Master Pro

Station Master Pro Kit



- Troubleshoot irrigation systems
- · Chatter mode for audible locating of valves
- · Activate any 24V AC valve solenoid
- · Test solenoids for continuity
- · Send tone to identify wires
- Check clock AC voltage
- · Low battery indication
- Easy-to-understand LEDs
- · Test leads with 'bed-of-nails' and piercing pin plips
- Tracing valve wiring
- · Locates underground solenoids

SPECIFICATIONS

Minimum voltage for clock LED 15 V AC
Minimum battery while testing 10.5 V DC
Maximum input voltage between test leads: 28 V AC
Solenoid activate output voltage: 27 to 18 V AC
Battery: 2 - 9V Alkaline

Battery: 2 - 9V Alkaline batteries

Operating/storage temperature: 32°F to 122°F (0°C to 50°C)

Relative humidity (max): 80%

CAT. NO.	UPC NO.	DESCRIPTION
24BK	86787	Station Master Pro Kit













Professional GX Series Tone Generators



- · Microprocessor controlled circuitry for increased reliability
- Two-line polarity indication for fast outlet identification
- · Automatic shutoff to prevent battery drain
- · Snag-proof boot prevents broken plug tabs
- Convenient wrist/hanging lanyard
- Three distinct, selectable tone signal outputs for multiple line identification
- Two selectable tone power outputs for use on open and shorted pairs
- · Independent continuity test function
- Independent talk battery supply with higher output voltage
- Fixed alligator clips and removable modular plug for multiple connection options
- 77GX2 includes premium telco-style bent nose clips with piercing pin and bed-of-nails connectors

CAT. NO.	UPC NO.	DESCRIPTION
77GX	60556	77GX Tone Generator
77GX2	60560	77GX2 Tone Generator

Note: Not for use on energized AC wiring

AdapToner Modular Breakout Tone Generator



- The AT8 Tone Generator makes it simple to test continuity, polarity, send tone and even supply talk battery to any configuration of pairs in 8-position modular jacks and plugs
- Combines the features of our tone generators and a modular breakout adapter
- In-line testing is made simple with both a modular plug and jack on each unit
- 8-position "snag-proof" modular plug
- 8-position jack with protective cover
- · Quick reference guide with common wiring configurations
- Selectable solid/warble tone signal
- · Tone, continuity and talk battery supply using alligator clips
- · Weather-resistant design
- Battery operated (9V not included)

CAT. NO.	UPC NO.	DESCRIPTION
AT8	08693	AdapToner Modular Breakout Tone Generator

Note: Not for use on energized AC wiring

NORTH AMERICA LATIN AMERICA EMEA

PHONE 1 800-642-2155 PHONE 1 760-510-9539 PHONE +44 (0) 1633 627710

LAN Toner with HUB Blink and Detect



- The LAN Toner is designed for the network installation and maintenance professional and can be used on any wiring system including datacom, telecom, security/alarm, audio and CATV
- Blinks HUB, Switch Port, and PC activity lights for fast identification
- · Detect LAN hubs & switches
- Provides tone signaling, continuity testing and telephone line polarity indication combined with a modular breakout adapter
- · Selectable tone outputs for identifying multiple cable runs
- Includes multiple connection options

CAT. NO.	UPC NO.	DESCRIPTION
AT8L	60583	LAN Toner

Note: Not for use on energized AC wiring

Tone Test Set



- Our most comprehensive tone test set
- · Traditional alternating tone signal for wire identification
- Audible line condition testing (level) indicates dead, working and off-hook lines
- Line 1 and 2 polarity testing using 4-conductor modular plug
- Improved talk battery supply for communication over inactive pairs
- Tone and test functions using either modular plug or 24" alligator clip leads
- · Audible resistance level measurement
- Audible capacitance level measurement
- · Battery operated (9V not included)

CAT. NO.	UPC NO.	DESCRIPTION
600LS	08680	Tone Test Set

Note: Not for use on energized AC wiring









Alarm Loop Verifier/Tone Generator



- Designed specifically for the security and alarm industry, the PE620 can be connected to a normally open or normally closed loop pair and provides a distinct audible tone when the alarm condition occurs
- Latching feature provides a simple method for identifying intermittent failures ("swingers") and confirming operation of switches at remote locations
- In the latching mode, the unit will catch the alarm condition and continue sounding until the tester is reset
- As a tone generator, the unit provides a traditional variable tone that can be applied using the 24" red and black test leads or a convenient 6-position modular plug
- Convenient magnetic back plate allows the PE620 to be mounted directly to the control panel cabinet or door
- Battery operated (9V not included)

CAT. NO.	UPC NO.	DESCRIPTION	
PE620	08665	Alarm Loop Verifier/Tone Generator	
Note: Not for use an engrained AC wiring			

Note: Not for use on energized AC wiring

Data Mate™ Precision Tracing Tone Generator



- Trace wire or cable without interfering with digital two-way cable or ADSL services
- The model 7780 Data Mate[™] Precision Tone Generator is intended to provide tone for tracing and troubleshooting communication circuits without disrupting digital traffic on the line or adjacent lines
- The high purity of the tracing tones combined with internal isolating filters allows safe tracing on circuits that carry digital services above the baseband (two-way cable and ADSL)
- The high-power differential output of the 7780 makes tones easy to find, even over long distances. Also useful for continuity testing and polarity testing, the 7780 provides the standard warble tone and talk battery supply
- High Power Tone Output.
- Line Voltage and Polarity Indication.
- · High Purity Tone Signal.
- · Low Crosstalk.
- Low Battery Indicator.
- Filter-isolated Circuitry.
- Two-way Broadband Compatible.
- Modular and Telco Pro Alligator Leads.
- ADSL Service Compatible.
- · Long Range.
- Popular, Standard Warble Tone Frequencies Continuity Testing
- · Compatible with existing tone.

SPECIFICATIONS

Electrical

Output Power +9dBm
Output Signal Frequency 577/982 Hz alternating

Output Impedence 3,500 ohms minimum, 25kHz to 1.1 MHz

Mechanical

Length 5.5" (140 mm) Depth 1.0" (25 mm)
Width 2.25" (57 mm) Weight 0.38 lbs. (0.17 kg)

CAT. NO. UPC NO. DESCRIPTION
PE7780 60777 Data Mate™ Tone Generator

Note: Not for use on energized AC wiring

NORTH AMERICA LATIN AMERICA EMEA
PHONE 1 800-642-2155 PHONE 1 760-510-9539 PHONE +44 (0) 1633 627710

Tone Probes Selection Guide

Powerful 2" Rear-fire Speaker One-button Operation Adjustable Volume Control LED for Visual Signal Strength Indication Recessed Tabs for Telephone Test or Headset Connection Headset Jack (audio shock protected) LED Flashlight Noise Filtration Replaceable Tip Five-Minute Auto Shutoff Low-battery Indicator Battery Operated (9V not included) Water Resistant "Mains Power" Warning (acAlert® option) Patented	V V V	\(\times \)	\ \ \ \ \ \ \ \ \ \ \ \ \ \ \ \ \ \ \	<i>V V V</i>	Two-Button
Adjustable Volume Control LED for Visual Signal Strength Indication Recessed Tabs for Telephone Test or Headset Connection Headset Jack (audio shock protected) LED Flashlight Noise Filtration Replaceable Tip Five-Minute Auto Shutoff Low-battery Indicator Battery Operated (9V not included) Water Resistant "Mains Power" Warning (acAlert® option)	<i>V</i>	V V	<i>V</i>	· /	V
LED for Visual Signal Strength Indication Recessed Tabs for Telephone Test or Headset Connection Headset Jack (audio shock protected) LED Flashlight Noise Filtration Replaceable Tip Five-Minute Auto Shutoff Low-battery Indicator Battery Operated (9V not included) Water Resistant "Mains Power" Warning (acAlert® option)	<i>V</i>	V	~	•	
Recessed Tabs for Telephone Test or Headset Connection Headset Jack (audio shock protected) LED Flashlight Noise Filtration Replaceable Tip Five-Minute Auto Shutoff Low-battery Indicator Battery Operated (9V not included) Water Resistant "Mains Power" Warning (acAlert® option)	~	-		✓	
Headset Jack (audio shock protected) LED Flashlight Noise Filtration Replaceable Tip Five-Minute Auto Shutoff Low-battery Indicator Battery Operated (9V not included) Water Resistant "Mains Power" Warning (acAlert® option)		v	V		V
LED Flashlight Noise Filtration Replaceable Tip Five-Minute Auto Shutoff Low-battery Indicator Battery Operated (9V not included) Water Resistant "Mains Power" Warning (acAlert® option)			•	✓	
Noise Filtration Replaceable Tip Five-Minute Auto Shutoff Low-battery Indicator Battery Operated (9V not included) Water Resistant "Mains Power" Warning (acAlert® option)	· ·				V
Replaceable Tip Five-Minute Auto Shutoff Low-battery Indicator Battery Operated (9V not included) Water Resistant "Mains Power" Warning (acAlert® option)	_				
Five-Minute Auto Shutoff Low-battery Indicator Battery Operated (9V not included) Water Resistant "Mains Power" Warning (acAlert® option)			V	✓	V
Low-battery Indicator Battery Operated (9V not included) Water Resistant "Mains Power" Warning (acAlert® option)	V	~	V	~	~
Battery Operated (9V not included) Water Resistant "Mains Power" Warning (acAlert® option)			V	✓	V
Water Resistant "Mains Power" Warning (acAlert® option)			· ·	✓	✓
"Mains Power" Warning (acAlert® option)			V	✓	✓
					✓
Patented					✓
			· ·	V	V
				- July - Mone	
200B-G	200EP-G	200GX	200FP	200XP	500XP

Tough & Water Resistant Multi-Filter Tone Probe



- Water resistant (floats) and tough, combined with all the very best digital signal processing filtering 500XP will help identify signals buried in the worst of noise
- Simple two-button operation with dual signal strength indicating LEDs can work with any tone generator
- Headset allows discrete use in quiet environments and can help in acoustiacally noisy areas
- Option to enable acAlert[®], which helps warn users if brought near hazardous ac power voltages which may be inaudible if using the advanced filtering

CAT. NO.	UPC NO.	DESCRIPTION
500XP	01125	500XP Pair Tracing Probe (POS)
500XPB	01085	500XP Pair Tracing Probe (Boxed)
HS001	01126	Replacement Headset
500XPH	02642	500XP Pair Tracing Probe Holster

Tone Probe Amplifiers



- Used in conjunction with any tone generator, Tone Probe Amplifiers permit wire and cable identification without having to make direct metallic contact with the conductor
- All models feature a powerful speaker for noisy environments, recessed on/off button control and high gain for accurate wire identification in congested cable bundles and equipment rooms
- The 200B-G also includes adjustable volume control for precise identification
- The 200GX also includes an LED for visual signal strength indication and recessed telephone test set connectors
- The 200EP-G also includes a headset jack (audio shock protected) and an LED Flashlight for working safely behind furniture, inside racks or in dim lighting conditions

CAT. NO.	UPC NO.	DESCRIPTION
200B-G	49986	Tone Probe, Basic
200GX	60557	Tone Probe, Standard
200EP-G	49987	Tone Probe, Standard, with Headset Jack & Flashlight
200C	08670	Leather Belt Holster for 200 Series Tone Probe Amplifiers











Filter Tone Probe



- . By selectively filtering out 60Hz (or 50Hz) and its harmonics, the 200FP can be used with any tone generator for faster, more accurate, cable and wire identification
- · Slim, comfortable design for use in limited-space areas
- Recessed on/off push-button control to conserve battery life
- Adjustable sensitivity/volume control to increase accuracy
- Blended carbon/plastic tip to reduce the risk of shorting terminals
- Patented

CAT. NO.	UPC NO.	DESCRIPTION
200FP	08672	Filter Tone Probe (60Hz mains)
200FP/50	60467	Filter Tone Probe (50Hz mains)

Multi-Filter Tone Probe



- · Single button selects between default mode and two kinds of powerful noise filters
- Filtering means faster, more accurate pair tracing
- Digital signal processor for accuracy and sensitivity
- Durable, light weight
- Audible and visible signal detection
- Continuous, wide-range volume control
- Butt set terminals
- Field replaceable tip, spare tip included
- Uses a single 9V battery
- One probe for many applications
- Works with any tone generator
- The narrowband filter mode is especially well suited for 577Hz Telco tone sources and a version is available for 1kHz systems (983Hz)

CAT. NO.	UPC NO.	DESCRIPTION
200XP	60887	Multi-Filter Tone Probe (60Hz mains, 577Hz narrowband)
200XP/50	60888	Multi-Filter Tone Probe (50Hz mains, 983Hz narrowband)

Replacement Plastic Tips for 200 Series Probes



- · Plastic tips perform much the same as traditional metal tips while reducing the risk of shorting terminals
- Specially formulated with a carbon powder and carbon fiber blended plastic
- Tips fit 200B, 200EP, 200GX, 200FP and 200XP probes
- RPT-1 comes with two pencil-style tips and two spade-style tips

	CAT. NO.	UPC NO.	DESCRIPTION
	RPT-1	08711	Plastic Tips for 200B, 200EP, 200FP and 200XP
R	RPT-2	60561	Plastic Tips for 200GX

Replacement Metal Tips for 200B and 200EP Probes



- Metal tips provide maximum performance when probing insulated wires or making direct metallic contact
- Made of nickel-plated brass
- Tips fit 200B and 200EP probes
- Package contains two pencil-style tips

	CAT. NO.	UPC NO.	DESCRIPTION	
R	RMT-1	08709	Metal Tips for 200B and 200EP Probes	

Precision Tone Generator



- Used in the telecommunications industry for pair identification and fault locating
- Supplies a precise 577.5Hz crystal controlled signal frequency.
- Variable output allows technicians to adjust signal strength to suit field conditions and improve accuracy
- Designed to work with any common amplifier and exploring coil for aerial fault locating
- For communications over inactive pairs, the unit supplies talk battery to power two telephone test sets (buttsets)
- Each of the three test leads is equipped with traditional bent nose piercing clips with "bed-of-nails" insulation piercing pins
- The tone generator and test leads fit neatly in a durable, protective woven polyester carrying case with shoulder strap
- Battery-operated (1 6V lantern included)

CAT. NO.	UPC NO.	DESCRIPTION
177	08657	Precision Tone Generator
SPECIFICA	ATIONS	

Power RequirementsOne 6V lantern batteryBattery Life40 hours nominal

Transmitter Frequency 577.5Hz pulsed at 1Hz, crystal controlled

Construction High impact ABS plastic in woven polyester case

Dimensions 7.25" x 5.5" x 4.5" in case **Weight** 3 lbs. with battery

T-Bug® Digital Signal Identifier



- Used to detect digital signals on twisted pair cables, identify and isolate digital pairs for special handling and help technicians avoid accidentally putting pairs out of service
- Operation is non-invasive and does not involve metallic contact so there's no risk of service interruption
- Simple to use just place the probe between the pairs in question
- Differential amplifier saves time by allowing the technician to determine whether the signal is truly present or is an induced signal from adjacent pair
- · False readings due to noise are virtually eliminated
- Continuous self test ensures that the unit is functioning properly
- Emits both visible and audible indication when digital signals are present
- Patented

CAT. NO.	UPC NO.	DESCRIPTION
0134-0500	60764	T-Bug® Digital Signal Identifier









Classic Tone and Probe Kits



- 701K-G Kits include the 77HP-G High Power Tone Generator and the 200EP Tone Probe Amplifier in a rugged, woven nylon carrying case (700C)
- 601K-G Kit is a more basic version of the 701K-G kit, and includes the 77M-G Tone Generator and the 200B-G Tone Probe amplifier in a zippered nylon pouch

CAT. NO.	UPC NO.	DESCRIPTION	
601K-G	49989	Classic Tone and Probe Kit, Basic	
701K-G	49990	Classic Tone and Probe Kit, Standard	
701K-G/6A	35775	Classic Tone and Probe Kit, Standard with ABN clips	

Premium Tone and Probe Kit



- Designed for more accurate wire identification, the 801K virtually eliminates power-related noise from the tone and probe operation
- Kit includes the 77HP/6A High Power Tone Generator and 200 FP Filter Probe in a convenient Cordura® case (700C).

CAT. NO.	UPC NO.	DESCRIPTION	
801K	08690	Premium Tone and Probe Kit	
801K/50	60466	Premium Tone and Probe Kit (50Hz)	

Xpert Tone and Probe Kit



- The Xpert Tone and Pobe Kit includes the 77GX (or 77GX2) Tone Generator and 200XP Multi-Filter Tone Probe Amplifier in a rugged, woven nylon
- · Especially suited for tracing in noisy environments

CAT. NO.	UPC NO.	DESCRIPTION
811K	36001	Tone and Probe Kit, Xpert
811K/6A-B0X	26375	Tone and Probe Kit, Xpert with ABN clips

AdapToner Kit



- . Designed for fast, accurate wire identification by combining the features of our tone generators and modular breakout adapter
- Kit includes the AT8 Modular Breakout Tone Generator and 200EP Inductive Amplifier in a convenient carrying case (700C)


CAT. NO.	UPC NO.	DESCRIPTION
AT8K	08694	AdapToner Kit

NORTH AMERICA PHONE 1 800-642-2155 LATIN AMERICA

EMEA

PHONE 1 760-510-9539 PHONE +44 (0) 1633 627710

802K Digital LAN Tracing Kit



- The 802K Digital LAN Tracing Kit is a powerful, unique troubleshooting and tracing solution for LANs and other types of VDV wiring. The industry standard 200FP filter probe (60Hz) is designed to eliminate hum from fluorescent lights and AC power wiring that can obscure tracing tones
- The AT8L LAN Toner not only generates multiple tracing tones and provides basic wiring tests, but indicates the presence of 10/100Base-T network service

CAT. NO.	UPC NO.	DESCRIPTION
802K	36000	Digital LAN Tracing Kit

LAN Toner Kit



- Designed for the network installation and maintenance professional, the LAN Toner sends tone and blinks HUB, Switch Port, and PC activity lights for fast identification. This kit can be used on any wiring system including Datacom, Telecom, security/alarm, audio and CATV
- Kit includes the AT8L LAN Toner and the 200GX Inductive Amplifier in a rugged, woven nylon carrying case (700C)

CAT. NO.	UPC NO.	DESCRIPTION
AT8LK	60584	LAN Toner Kit

CATV Cable Tone Test Kit



- Designed specifically for the CATV industry, this kit allows you to tone through splitters, directional couplers and traps
- Simple to use, the 402K provides accurate results and will eliminate long delays trying to figure out non-tagged or mis-tagged cable drops
- Kit includes one transmitter, one receiver, one male F-to-F connector adapter cable, one male F-to-alligator clip adapter cable and a carrying case (700C)
- Transmitter and receiver are equipped with female F-connectors
- Three methods of signal reception: electrostatic pickup for non-terminated cables, electromagnetic pickup for terminated or shorted cables and direct connection when identifying in the presence of passive devices
- In continuity mode, provides both audible tone and LED display
- Identifies the presence of AC or DC voltage on the cable under test
- · Four selectable tone outputs for multiple line identification

	CAT. NO.	UPC NO.	DESCRIPTION
	402K	08677	CATV Cable Tone Test Set
R	402T	60376	Transmitter
R	402R	60377	Receiver
R	CS9	60374	Male to male F-connector adapter cable
R	CS19	60378	F-connector to alligator clip







Security and Alarm Kit



- . Designed specifically for the security and alarm industry, the 620K provides a simple method for identifying intermittent failures (swingers) and confirming operation of switches at remote locations
- To better satisfy industry requirements, we've combined the Model PE620 Tone Generator with the popular Model 200EP Inductive Amplifier in a durable woven nylon pouch (700C)

CAT. NO.	UPC NO.	DESCRIPTION
620K	08682	Security and Alarm Kit

Tone and Probe Plus Cable-Check™



RJ45 LAN Tester

- True cable mapping function identifies:
 - Good connection, opens, shorts and crosses
 - Connector and cable pin-out
 - Clear LED display for each pin and shield
 - Shielded RJ45 modular plug socket
- · Automatic display of mapping with dual speeds: slow or fast
- Tests RJ11 and RJ45 cables with runs up to 600'
- Check polarity of telephone line
- View telephone line status: dial tone, ringing or busy line
- Provides talk power for telephone lines and butt set use
- Selectable dual/single tone application for balanced and unbalanced circuits
- Four tone generator patterns
- Test continuity of wires, cables and loads
- Tone generator features auto-off function
- Jack for headset
- Audible speaker with adjustable volume control

CAT. NO.	DESCRIPTION	
PA1573	Tone & Probe Plus Cable-Check™ Kit	

NORTH AMERICA LATIN AMERICA PHONE 1 800-642-2155

EMEA PHONE 1 760-510-9539 PHONE +44 (0) 1633 627710

Cabling Pouch

750C



- Designed to hold a complete set of wiring tools including: any (one)
 77 Series Tone Generator, any (one) 200 Series Inductive Amplifier, a punchdown tool, a cabling knife and scissors
- Convenient loop to hold most telephone test sets
- Removable "parts pouch" allows you to keep small components in reach
- Made of a durable woven nylon
- Fits belts up to 5" wide.

CAT. NO.	UPC NO.	DESCRIPTION
750C	08685	Cabling Pouch

Tone and Probe Carrying Case



- Allows you to build your own kit using any tone generator and 200 Series probe
- · Durable woven nylon
- Fits belts up to 3" wide

CAT. NO.	UPC NO.	DESCRIPTION	
700C	08683	Tone and Probe Carrying Case	





STRUCTURED WIRING TESTERS

NETcat® Pro 2 NC-500







NC-500 Contents:

NC-510

- NETcat Pro 2 main unit with stylus
- · Removable remote jack and patch lead test and ID unit
- Twisted-pair (modular RJ45), coax (F) and alligator clip test cords
- · 9V alkaline battery

NC-510 NETcat Pro 2 Accessory Kit Contents:

- · Seven additional remote jack test and ID units, RJ45 and F (male)
- · Carrying case to hold additional remote test ID units and content of NC-500 main kit

NC-520:

- · Netcat Pro 2 Main Unit With Stylus
- · Removable Remote Jack And Patch Lead Test and
- Twisted-Pair (Modular Rj45), Coax (F) And Alligator ClipTest Cords
- · Seven additional remote jack test and ID units, RJ45 and F (male)
- Carrying case to hold additional remote test ID units and content of NC-500 main kit
- · 9V Alkaline Battery

- · Test and troubleshoot telephone, data and coax wiring
- NETcat Pro 2 Additional Features:
 - Gigabit device capability detection (still detects 10baseT and 100baseT too)
 - Cable type, velocity of propagation library, user editable
 - Power over Ethernet (PoE) detection
 - Memo pad
- · Detect split pairs, short circuits, broken and crossed wires
- Step TDR technology shows length to open or short of all pairs
- Test shielded twisted-pair (STP), unshielded twisted-pair (UTP) & coaxial cables.
- · Test patch cords and remote jacks
- Touch-screen control, included stylus slots into main unit
- Large icons ensure easy use with your finger too
- Large 3" (76mm) backlit high-contrast (user adjustable) monochrome display is highly visible in dark or brightly lit areas
- · Remote test and ID unit stores in base of main unit
- Can identify up to 8 remote test ID units (7 extra available in NC-510 accessory kit along with carrying case)
- · Tone generator with four selectable precision frequency tones, compatible with Greenlee advanced digital signal processing probes
- · Operates on single 9V battery with low battery indication

SPECIFICATIONS

SPECIFICATIONS	,	
Dimensions	3.3" x 1.4" x 6.7" (8.5 cm x 3.5 cm x 17 cm)
Weight	0.45 lb. (200 g)	
Power	9V Alkaline battery	(PP3)
Requirements		
User Interface	Display LCD	Dot Pixels: 128 x 128 dots
	Viewing Area	60.0 x 58.4
	Backlight	White LED
	Buttons	LCD touch-screen, Single
		momentary contact push button
Environmental	Operating	0°C to 50°C
	Temperature	
	Storage	-20°C to 70°C
	Temperature	
Interface	RJ45 shielded jack	S
Connections	F-type threaded fe	male coaxial connectors
TDR	User selectable bas	sed on a known cable length.
Calibration	40% to 100% in st	eps of 1%
TDR Range 0 to 2000 ft		
Resolution	1 ft. (0.3 m)	
Accuracy to	±4% or 2 ft. (0.6 n	n) whichever is greater
Open/Short		
Remote	2000 ft. (609.6 me	eters) maximum distance
Identifier		
Wiremap	358 ft (100 meters) maximum distance

	CAT. NO.	UPC NO.	DESCRIPTION
	NC-500	23639	NETcat Pro 2 Digital VDV Wiring Troubleshooter
Α	NC-510	23640	NETcat Pro 2 Accessory Kit w/carry case
	NC-520	05450	Netcat Pro 2 Main Unit With Stylus

NORTH AMERICA LATIN AMERICA **FMFA** PHONE 1 760-510-9539 PHONE +44 (0) 1633 627710 PHONE 1 800-642-2155

NETcat® Micro NC-100



- Tests shielded twisted pair (STP), unshielded twisted pair (UTP) and coaxial cables
- TIA/EIA standard wiring pair verification
- Detects shorts, opens, reversed polarity, crossed and split pairs
- Generates three distinct, selectable digital tone patterns for cable tracing and troubleshooting
- Tracing modes can be adjusted for high performance LAN cables.
- Complete set of connector types standard (telephone, LAN and coax)
- Nested remote allows end-to-end testing of all wiring types
- Simple testing of LAN wiring and phone lines
- · Detection of common wiring and connector errors
- · Warning of hazardous voltages
- Checks for reversed telephone wires

SPECIFICATIONS

Dimensions	150 x 70 x 33mm		
Weight	220g including remote unit and battery		
Power Source	9V Alkaline battery (PP3)		
User Interface	Display LCD Backlight Buttons	Icon and seven segment type Green LED Four momentary contact push button	
Environmental	Operating Temperature	0°C to 50°C	
	Storage Temperature	-10°C to 60°C	
	Humidity	up to 95% non-condensing	
Interface Connections	RJ45 shielded socket RJ12 6-way socket F-type threaded female coaxial connectors		
Network Split Pair Detection	Minimum cable length	2 to 3 meters (5 to 10 ft.) depending on cable type	
Pair Tracing Tones	Alternating frequencies of 577Hz and 983Hz are produced at three user selectable rates. Designed for standard tone probes, but compatible with precision digital Greenlee tone probes.		

CAT. NO.	UPC NO.	DESCRIPTION	
NC-100	23636	NETcat® Micro Digital Voice Data and Video Wiring Tester	





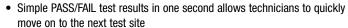






LAN ProNavigator® Tester & Remote





- Generates oscillating audio tone for use with tone probes to locate cables
- Tests data and telephone cables up to 320 feet (100 meters) for proper pairing for EIA/TIA-568A, EIA/TIA-568B, Token Ring, 10 Base T, and common category 5 configurations
- Tests unshielded UTP and shielded STP data cable
- · Detects good connections, open connections, crossed wires and split pairs
- Tests common BNC connected 50 and 75 ohm coaxial cables up to 320 feet (100 meters) for continuity
- Tests coaxial cable types RG58, RG59, RG6, RG6 Quad, Belden 8281, RG8, RG11 and more
- Belt clips provided and lanyard holes embedded in case to attach to belt or wrist
- Features low battery test and auto-off function to preserve battery life
- Includes standard 9V battery

DECCRIPTION

The state of the s	GAI. NO.	DESCRIPTION
July July	PA1543	LAN ProNavigator® test set (main & remote),
Contract of the second		2 RJ45 patch cords, 2 belt clips, 12 oz.(342 g)
	PA901066	LAN ProNavigator® test set (main & remote),
		2 RJ45 patch cords, 2 BNC coaxial cables,
		2 CATV "F"-to-BNC adapters, 1 BNC/BNC adapter,
		1 shielded RJ45 coupler, 2 belt clips in durable case
	PA901074	Adapter, CATV "F" (female) to BNC (male)
The state of the s	NOTE: May not b	e compatible with CAT-6 flat or oval cable, or bonded cable.



SPECIFICATIONS	MAIN	REMOTE	КІТ
Weight Dimensions	8 oz. (228 g) 5.25" x 6.75" x 2.25" 133 mm x 171 mm x 57 mm	2 oz. (57 g) 3.45" x 1.6" x 0.9" 87 mm x 41 mm x 24 mm	2 oz. (1140 g) 8.5" x 7.6" x 3" 216 mm x 193 mm x 76 mm

NORTH AMERICA LATIN AMERICA EMEA
PHONE 1 800-642-2155 PHONE 1 760-510-9539 PHONE +44 (0) 1633 627710

Wiremap Tester



- · Quickly identifies opens, shorts, reversals and transposed pairs
- · Economical tester includes all the basic functions
- Connecting the receiver unit automatically activates the test process
- Sequencing red and green LEDs provide fast, accurate and simple-to-understand results
- · Alerts the technician if connected to an active circuit without harming the unit
- Connect any eight-position modular plug to the appropriate jack on the transmitter and a sweeping tone signal is applied to all pairs
- At the far end of the cable, use any Greenlee Communications inductive amplifier (probe) to locate the corresponding plug or jack
- Battery operated (9V not included)

	CAT. NO.	UPC NO.	DESCRIPTION
	468	08661	Wiremap Tester
R	468C	60382	Carrying Case for the Wiremap Tester
R	468T	60379	Transmitter
R	468R	60380	Receiver
R	CSI0	60381	Modular Adapter Cable

Data/Link ID and Cable-Check™



- Cable mapping function tests data & phone connection schemes including patch cords and installed cables
- Identifies cross-over telephone connections
- Detects PC (NIC) & HUB data transmissions and PC (NIC) & HUB NLP or FLP link pulse
- Identify data & link transmission speeds with real time detection: 100/10 MB
- Automatically scans with choice of slow or fast speeds
- · Low battery detection on LAN ID tester
- Includes 9V battery, 2 RJ45 patch cords and durable nylon carrying case with belt loop

CAT. NO.	DESCRIPTION
PA1576	Data/Link ID and Cable-Check™





- · Identifies cross-over telephone connections
- Automatically scans when cables connected and unit turned on
- Two scan speeds: fast or slow
- Maps connector and cable pin-out
- Tests cables up to 1,650' or 500 m
- Also tests RJ11 connections using an RJ11 adapter (not included).
- 2, RJ45 patch cords and 9V battery included
- · Contained in a durable nylon carrying case with belt loop

CAT. NO.

DESCRIPTION

PA1574

LAN Cable-Check™ Tester

LAN and A/V Cable-Check™



Network

- Tests RJ45 patch cords and network installations to identify good connections, opens, shorts or cross-connections
- · Identifies data and telephone connection schemes
- Maps cable pin-out

Coax

- Tests continuity of cords and installed cable runs
- Identifies good connections, opens and shorts

Features and Benefits:

- · Automatic scanning
- User selectable slow or fast speeds
- Quickly check cable installations and patch cords
- · Easy-to-use with clear LED read-outs

Includes:

- 2 RJ45 patch cords
- 75-ohm male terminator
- 9V battery
- · Durable, nylon carrying case
- Cable TV "F" female adapter
- RCA to CATV "F" adapter.

CAT. NO.

DESCRIPTION

PA1594

LAN and A/V Cable-Check™

PC Cable-Check™ PRO



- Quickly & easily troubleshoot cables to eliminate the cable as the source of a problem
- True cable mapping for over 20 different cable types: BNC coax & S-Video, VGA, Firewire, USB & Mini-USB, PS/2, parallel printer, RS-232 serial and Cat5e or Cat6 LAN
- Supports these connectors: male and female DB9, DB15, DB25 and HDB15; 36-pin Centronics printer; RJ11, RJ12, RJ45 shielded & unshielded; BNC coax female; male and female mini-DIN6; female mini-DIN4; USB-A and USB-B; mini-USB 5-pin; IEEE 1394 FireWire 4- and 6-pin
- Tests 50 ohm cables up to 1000' (305 m) & 75 ohm cables up to 600' (183 m)
- Easy to read and understand LED indicator lights
- New rugged case with built-in handle for easy transport
- Auto scan or manual scan modes
- Rubber feet grip to desk or bench to prevent slipping
- Auto-off after 30 seconds of non-use to extend battery life
- 9V battery included

DESCRIPTION CAT. NO. PA1577 PC Cable-Check™ Pro

NORTH AMERICA PHONE 1 800-642-2155

LATIN AMERICA PHONE 1 760-510-9539 PHONE +44 (0) 1633 627710

FMFA

BURIED FACILITY LOCATION AND MARKING

Tracker II

501



•	Traces the path and determines the depth of wires and metallic pipes on active or
	dead systems without having to deactivate the system

- · Lightweight receiver provides audible and visual indications of signal strength
- Transmitter output and receiver sensitivity are fully adjustable for maximum accuracy
- Transmitter offers three methods of connection: direct, inductive coupler and inductive antenna
- Includes transmitter assembly, receiver assembly, inductive coupler (clamp), built-in inductive antenna, two 8' (2.4 m) test leads with heavy-duty alligator clips and durable polyethylene case
- High frequency transmitter provides range up to 4,000' (1,219 m) and depths up to 7' (2 m)
- Receiver is 32" long (813 mm)
- Battery operated (eight AA and one 9V battery is included)
- Molded carrying case included

U.	OF G NO.	DESCRIF HUN
	08662	Tracker II
	60353	Transmitter

R	501T	60353	Transmitter
R	501R	60352	Receiver
R	IC1	60354	Inductive Clamp
R	CS16	60355	Transmitter Cord Set
R	500CA	60351	Case with Antenna

SPECIFICATIONS

Power Requirements Transmitter – (8) AA batteries; Receiver – (1) 9V battery **Battery Life** Transmitter - 30 hours nominal; Receiver - 10 hours nominal

Transmitter Frequency 447.5kHz

Transmitter Power 40Vp-p (140mW) maximum Voltage Protection 240VAC/500VDC

Automatic Shut Off 90 Min. Transmitter and Receiver Construction Transmitter/Receiver - powder coated aluminum

Case - vacuum formed polyethylene

Dimensions Transmitter – 4.25" x 3" x 3.25" (108 x 76.2 x 82.6 mm)

> Receiver – 32" x 2.75" x 4" (812.8 x 69.9 x 101.6 mm) Case - 33.5" x 8.25" x 3.75" (850.9 x 209.6 x 95.3 mm)

Weight 6.7 lbs. complete kit (3.04 kg)

Buried Line Locator



- LED and LCD signal strength indicators make it quick and easy to find exact line location
- Lightweight and ergonomically balanced
- Automatic signal boost makes it easy to trace lines, even those with very weak signals
- Receiver may be used in active or passive mode
- Receiver locates multiple passive frequencies with a single setting
- Receiver automatically locks out passive range when it detects a transmitter signal, reducing the chance of tracing other lines carrying weaker signals
- Microprocessor-based circuitry delivers increased accuracy and features auto-gain control in all environments

Receiver

Depth Range

- Traces 20' (6 m) underground and provides depth readings up to 15' (4.57 m).
- Transmitter can be connected to live lines up to 600V
- Molded carrying case included
- Limited Lifetime Warranty

SPECIFICATIONS

CAT. NO.	UPC NO.	DESCRIPTION
BLL-200	07796	Buried Line Locator

Transmitter **Operating Voltage** 0-600VAC, 0-300 VDC Current 13mA (open line) 150mA (live or shorted line) 33.3kHz Frequency **Operating Temperature** 0°F to 120°F (-17°C to 50°C) Size 7.5" x 4" x 2.1"

(190.5 mm x 101.6 mm x 53 mm) Power 6 VDC (4 AA batteries) 15 oz. (425 g)

(with batteries and clamp)

Depth Resolution Passive Trace Frequency Operating Temperature

Size

4.1" x 8.5" x 38" (104.1 mm x 215.9 mm x 965.2 mm)

6 VDC (4 AA batteries) Weight 1 lb. 12 oz. (794 g)





Power

Weight

NORTH AMERICA PHONE 1 800-642-2155

LATIN AMERICA

Measures:

0.1 ft. increments

- 12Hz-24kHz

0°F to 120°F

(-17°C to 50°C)

Traces:

PHONE 1 760-510-9539 PHONE +44 (0) 1633 627710

0-15 ft


0-20 ft.





G GREENLEE . COMMUNICATIONS A Textron Company

Pulser Fault Locator



	CAT. NO.	UPC NO.	DESCRIPTION
	PE2003	08666	Pulser
R	2000H	60357	Transmitter (Includes CH1 & CH2)
R	2000R	60358	Receiver
R	AF2	60482	A-Frame
R	CH1	60360	AC Charger
R	CH2	60361	DC Charger
R	59F0002	66216	Battery, Replacement (12V 2.5 Ah)

- Identifies the exact location of even the smallest breaks in insulation by "pulsing" a high-voltage signal that radiates into the earth at the location of the faults. With the A-frame mounted receiver, a visual analog meter points the way to the source of the voltage
- Multiple faults on a single wire can be identified indicating the need to replace instead of repair
- Extra-long test leads feature heavy-duty alligator clips for use on multiple cable types
- Includes a rechargeable transmitter, receiver, A-frame, ground stake, 120V charger and a 12V DC (cigarette lighter) adapter
- Battery operated (one 12V and one 9V battery are included)
- · Molded carrying case included

SPECIFICATIONS

Power Requirements	Transmitter: (1) 12V rechargeable battery
	Receiver: (1) 9V battery
Battery Life	Transmitter: 23 hours per charge; Receiver: 200 hours
Transmitter Power	2400VDC peak
Voltage Protection	240VAC/400VDC
Construction	Transmitter – aluminum housing in polyethylene case
	Receiver – powder coated aluminum
Dimensions	Transmitter – 17" x 8.5" x 6.5" (421 mm x 215 mm x 160 mm) in case
	Receiver – 33.5" x 21.75" x 3.25" (840 mm x 550 mm x 8 mm) on A-Frame
Weight	12.5 lbs. (5.7 kg) complete

Wire Finder/Mini Locator



	CAT. NO.	UPC. NO	DESCRIPTION
	508S	08678	Wire Finder/Mini Locator
R	508ST	60363	Transmitter
R	508SR	60364	Receiver
R	CS14	60366	Alligator Clip Cord set
R	CS15	60367	AC Outlet Cord set

- Traces energized or non-energized wires in walls and drop ceilings
- Provides reliable results on buried cables to depths of 3' (1 m) and lengths up to 1000' (308 m)
- · Determines the approximate depth of the wire before digging
- Compact design and easy-to-understand operations
- Fully adjustable transmitter and receiver for accurate locating
- Quick change test leads for use in any industry, even international power outlets
- Voltage protection to allow use on live AC circuits
- Automatic shut-off to prevent accidental battery discharge
- Housed in a durable, molded carrying case with a quick reference operation guide on the inside of the lid
- Battery-operated: (2) 9V batteries included

SPECIFICATIONS

Power Requirements	(1) 9V each (transmitter and receiver, included)
Battery Life	Transmitter 35 hours nominal; Receiver 20 hours nominal
Transmitter Frequency	447.5kHz
Transmitter Power	9Vp-p (11mW)
Voltage Protection	240VAC/500VDC
Construction	Transmitter/Receiver - high-impact ABS plastic,
	Case – vacuum-formed polyethylene
Dimensions	Transmitter – 4" x 2.3" x 1" (101.6 x 58.4 x 25.4 mm), Receiver –
	6" x 2.35" x 1" (152.4 x 59.7 x 25.4 mm),
	Case - 9.5" x 8" x 3"(241.3 x 203.2 x 76.2 mm)
Weight	2.6 lbs. (1.2 kg)

NORTH AMERICA LATIN AMERICA EMEA
PHONE 1 800-642-2155 PHONE 1 760-510-9539 PHONE +44 (0) 1633 627710

Wire and Valve Locator



	CAT. NO.	UPC NO.	DESCRIPTION
	521A	86788	Wire and Valve Locator
R	521A-R	12623	Receiver
R	HS-1	08695	Headset

- Adjustable transmit power allows you to select the best signal for maximum performance
- · Transmitter's high power output offers extended range and use on higher resistance wire paths that other locators can't touch
- · Receiver provides both audible and visual indications of signal strength.
- Lightweight receiver wand makes it easy for you to move along quickly to locate even the longest wire path
- Rugged headphones block ambient noise and improve "feel" for the signal
- Includes transmitter, receiver, headset, ground stake, and complete instructions
- Battery-operated: (8) "D" Cells and (1) 9V

SPECIFICATIONS

Transmitter: (8) "D" Cell;
Receiver: (1) 9V battery
Transmitter: 50 hours nominal
Receiver: 100 hours nominal
1748Hz
750Vp-p 285Vrms
120VAC/250VDC
Powder-coated aluminum housing in polyethylene case
33.5" x 8.25" x 3.75"
12 lbs. complete

Locators Application Guide

FEATURE	BLL-200	501	PE2003	508S	521A
Trace concealed wiring in walls and floors		•		•	
Locate junction box relays and transformers	•				
Locate switch gear	•				
Find shorts to ground			•2		•1
Trace wires in PVC (nonmetallic conduit)	•	•		•	
Find opens in a circuit					•
ocalize power and lighting panels	•	•		•	
Operate on energized circuits	•	•		•	
Operate on telecom circuits	•	•	•	•	
Operate on power circuits (600VAC)	•				
Operate on unenergized circuits	•	•	•	•	•
race shielded cable	•	•3		•3	•3
race buried metal conduit					
race coax cable	•	•5		• 5	•4
Auto gain circuitry for improved accuracy	•				
AC voltage range	0-600V	0-240V	0-240V	0-240V	0-120V
OC voltage range	0-300V	0-500V	0-400V	0-500V	0-250V
Distance-receiver from transmitter	5,000 ft.	•7	5000 ft.	1000 ft.	•6
ransmitter battery	(4) AA	AA (8)	12V rechargeable	(1) 9V	(8) D
Receiver battery	(4) AA	(1) 9V	(1) 9V	(1) 9V	(1) 9V

- 10,000 ohms and less-both ends isolated from grounds.
- Does not locate the path-has to be predetermined and only in direct burial applications. 5,000,000 and less.
- Transmitter connected to metallic shield.
- Will trace coax providing the bOnd is in place at the remote end-will disrupt service. No sorting (high RF bleeds) can trace coax if transmitter connected to braid.
- 6. Low frequency locators need a "path to earth" (dirt), 5000 ft. on an open conductor and 2500 ft. on a metallic pipe at 3 ft. deep

7. Direct Connection 4,000 ft at 7 ft deep Inductive Coupler 1,000 ft at 3 ft deep Inductive Antenna 700 ft at 3 ft deep









Marker-Mate®



- Designed to locate buried electronic markers, including Omni Marker[™], and Uni Marker[®]
- Five+ foot depth range
- Detects up to seven different marker types
- Scan mode provides simultaneous detection of all marker types
- User-adjustable Detection Threshold
- · Digital signal processor accuracy
- Large-character display is easy to read
- · Bar graph, numeric & audible signal strength indicators
- · Speaker volume adjust
- · Headphone jack
- · Battery level indicator
- Low battery warning
- Adjustable time out feature prolongs battery life (and can be turned off)
- · Weather resistant
- · Rugged construction

SPECIFICATIONS

Electrical:		Twelve AA batteries
		Battery Life: 20 hours typical
Environmen	nt:	
Operati	ing Temperatur	re: -4°F to 122°F (-20°C to 50°C)
Storage	e Temperature:	-40°F to 158°F (-40°C to 70°C)
Weath	er Resistant	
Physical:		
Length	:	30.7 in. (780 mm)
Width:		7.8 in. (198 mm)
Height:		12.8 in. (325 mm)
Weight	:	4.5 lbs. with batteries (2 kg)
CAT. NO.	UPC NO.	DESCRIPTION
ML100	60798	Marker-Mate Electronic Marker Locator

Omni Marker™



- Electronically marks and relocates buried facilities
- Unique design produces a uniform, spherical RF field in every direction
- Easily located up to 5' away with any modern marker locator
- Wider field with a signal peak directly above the marker provides precise location
- · Requires no particular orientation when buried
- Greater range than standard 4" ball markers
- · High-reliability design lasts as long as your buried plant
- · Color coded by utility application
- Patented
- Limited lifetime warranty

APPLICATION	COLOR	FREQUENCY	CAT NO.	UPC NO.
Power	Red	169.8 kHz	0160-0001-1	60765
Water	Blue	145.7 kHz	0161-0001-1	60766
Sanitary	Green	121.6 kHz	0162-0001-1	60767
Telephone	Orange	101.4 kHz	0163-0001-1	60768
Gas	Yellow	83.0 kHz	0164-0001-1	60769
Cable TV	Orange/Black	77.0 kHz	0165-0001-1	60770
Non-Potable/Gen I	Purple	66.35 kHz	0168-0001-1	11050
EuroPower	Red/Blue	134.0 kHz	0181-0001-1	05160

Uni Marker®



- Electronically marks buried facilities for later relocation
- Rugged polyethylene case ensures years of useful life
- Small size and flat design attach easily to non-metallic utility box lids, hand holes and other buried enclosures
- Location is simple with any modern marker locator
- Range is 25% more than other similar-style markers
- · Signal peak ensures location within inches of the marker
- · Color coded by utility application
- · Limited lifetime warranty

APPLICATION	COLOR	FREQUENCY	CAT NO.	UPC NO.
Power	Red	169.8kHz	0170-0001-1	60771
Water	Blue	145.7kHz	0171-0001-1	60772
Sanitary	Green	121.6kHz	0172-0001-1	60773
Telephone	Orange	101.4kHz	0173-0001-1	60774
Gas	Yellow	83.0kHz	0174-0001-1	60775
Cable TV	Orange/Black	77.0kHz	0175-0001-1	60776
Non-Potable/Gen I	Purple	66.35kHz	0178-0001-1	11059







FIBER OPTIC TEST EQUIPMENT

Optical Fusion Splicer



- Designed to meet virtually any FTTx installation indoors and out. P2P installations including backhaul, cellular, and LAN
- Core alignment minimizes splice losses
- Fully compatible with Greenlee® Splice-On Connectors. 250 Splice/ Shrink cycles per battery charge

SPECIFICATIONS

SM (G.652); MM (G.651); DS (G.653); NZDS (G.655); **Applicable Fibers** BIF (G.657)

Fiber Cleaved Length 10mm **Cladding Diameter** 80 to 150µm **Coating Diameter** 100 to 1000µm **Fiber Count** Single

Fiber Aligning Method Auto Core Alignment

0.02 dB (SM); 0.01 dB (MM); 0.04 dB (DS); 0.04 dB Splice Loss (Typical)

(NZDS & BIF)

9 seconds (SM)

Splicing Mode 60 Preset / User Definable Modes

Splice Time (Typical)

Number Of Splices Per Bat-

tery Charge

250 (including 60mm heat shrink cycle)

Splice-On-Connector SC, LC, FC, ST **Arc Calibration Mode** Automatic and Manual **Protection Sleeve Length** 60mm, 40mm, Micro Sleeves

5,000 Results **Storage Of Splice Results**

Tension Test 2N **Fiber Display Magnification** 240X

Tube Heating Mode 20 Preset / User Definable Modes

Adjustable 0-240 seconds

Tube Heating Time (Typical) 36 seconds **Attenuator Mode** 0.1 to 15 dB Electrode Life 3,000 Splices

Display 5.7" Color, Turn-Over LCD

Connectivity RS-232; USB

Operating Conditions Pressure: 0 to 16,404 feet

(0 to 5,000 meters) above Sea Level

Humidity: 0 to 95%

Temperature: 14 to 122°F (-10 to 50°C) **Storage Conditions** Temperature: -4 to 158°F (-20 to 70°C)

Power Supply 100 to 240V AC Adapter;

Li-ion Battery (6600 mAh)

Weight with Battery 6.92 lbs (3.14 kg)

Dimensions (HxWxD) 7.08" x 6.29" x 6.10" (180 x 160 x 155 mm)



CAT NO.	UPC NO.	DESCRIPTION
910FS	01328	Optical Fusion Splicer
910FS-KIT1	01433	Fusion Splicer & Cleaver Kit
910FS-KIT2	01432	Contractor Fusion Splicer Kit
910FS-ELEC	01329	Replacement Electrodes
910FS-PS	01330	Replacement Power Supply
910CL	01331	Optical Fiber Cleaver
910CL-BLADE	01640	Cleaving Wheel
910FS-250	01332	250µm Adapter
910FS-900	01333	900µm Adapter
910FS-S0C-SC-LC	01335	Adapter, Splice-On Connector, SC & LC
910FS-SOC-ST-FC	02401	Adapter, Splice-On Connector, ST & FC
910FS-BATT	01452	Battery (910FS)
910FS-EUR-CORD	02571	European Line Cord
910FS-UK-CORD	02570	UK Line Cord
910FS-CHARG	02641	Battery Charger
910FS-CAR-ADAPTER	25689	12 V DC Car Adapter
PA1171	12225	ProGrip 5-in-1 Fiber Optic Stripper

NORTH AMERICA PHONE 1 800-642-2155 LATIN AMERICA

FMFA

PHONE 1 760-510-9539 PHONE +44 (0) 1633 627710

www.greenlee.com

Optical Fiber Cleaver



Note: If the 910CL is purchased without a splicer. Please order either the 250um or 900um adapters or the fixed clamp.

- · Accurate Cleaves. Cleave multi-mode and single-mode fiber optic cables
- · Long Life. Blades rotate for longer life over 48,000 cleaves
- Adaptable. Supports 250um, 900um fibers
- For use with the 910FS Optical Fusion Splicer for maximum speed and efficiency
- · Dust bin. Safely collects end cuts during cleaving process

SPECIFICATIONS

SM (G.652); MM (G.651); DS (G.653); NZDS (G.655); BIF (G.657) Applicable Fibers **Fiber Cleaved Length**

Cladding Diameter 125µm

Coating Diameter 0.25 mm and 0.9 mm

Fiber Count Single **Cleaving Angle** < 1.5° Blade Life 48,000 Cleaves Weight 0.56 lbs (255 q)

2.29" x 2.17" x 1.89" (58 x 55 x 48 mm) **Dimensions**

CAT. NO.	UPC NO.	DESCRIPTION	
910CL	01331	Optical Fiber Cleaver	
910CL-BLADE	16403	Cleaving Wheel	
910C-CLAMP	31529	Fixed Clamp with Screw (910CL)	
910FS	01328	Optical Fusion Splicer	
910FS-250	01332	250µm Adapter	
910FS-900	01333	900µm Adapter	
PA1171	12225	Buffer Strippers	
PA1511	10312	Keylar Cutter	

Splice-On Connector



- Return loss: APC >60dB, UPC >55dB and MM 35dB (typical)
- 19 styles available: SM, MM, 10Gig
- · Compatible with selected AFL, Sumitomo, and Fitel fusion splicers, suitable adapter may be required
- 900um boot protects splice for easy cable management
- Includes color coded 900um buffer, boot, cleave protector and extended dust cap for easy fiber indentification

SPECIFICATIONS

Connector Type	SM/APC	SM/UPC	MM/62.5UM	MM/50UM	MM/0M3	MM/0M4
Insertion Loss (Max)	0.3	3dB	0.4dB			
Optical Return Loss	>65dB	>55dB	35dB (Typical)			
Ferrule Type	All Zirconica Pre-Polished Ferrules					
Color Code	Green	White	Beige	Black	Aqua	Aqua
Operating Temperature	-40 to 85 degrees C					
Industry Standards		RoHS Compliant, Tecordia GR-326-CORE Compliant				

COMPATIBLE FUSION SLICERS

Manufacturer	AFL			Sumitomo	Fitel	INNO	FIS
Model	FSM11 (S/M)	FSM-17S	FSM-18S	Type-25e (U/S/M)	S122 (A/C/M/)	IFS10	CA3
			FSM-19S	Type-39FH	S121 (A/M)	IFS15	
			FSM-60(S/R)	Type-46	S123 (C/M)		
			FSM-70(S/R)	Type-66	S153		
				Quantum (Q101-CA)	S178A		
Compatible fiberTOOLS® SOCs	All Versions	SC and LC Only	SC,LC and ST Only	All Versions	All Versions	All Versions	All Versions











Splice-On Connectors & Adapters

	CAT. NO. (12 PACK)	UPC	CAT. NO. (100 PACK)	UPC	DESCRIPTION
N	SCAPC-SOC-12	02302	SCAPC-SOC-100	02360	SC/APC Singlemode, Green 900µm Boot
N	SCUPC-SOC-12	02303	SCUPC-SOC-100	02361	SC/UPC Singlemode, Blue 900µm Boot
N	SC62-SOC-12	02304	SC62-SOC-100	02364	SC/PC 62.5µm Multimode (OM1), Beige 900µm Boot
N	SC50-S0C-12	02305	SC50-SOC-100	02365	SC/PC 50µm Multimode (OM2), Black 900µm Boot
N	SC0M3-S0C-12	02306	SC0M3-S0C-100	02368	SC/PC 50µm Multimode (OM3), Aqua 900µm Boot
N	SC0M4-S0C-12	02308	SC0M4-S0C-100	02371	SC/PC 50µm Multimode (OM4), Aqua 900µm Boot
N	FCAPC-SOC-12	02313	FCAPC-SOC-100	02372	FC/APC Singlemode, Green 900µm Boot
N	FCUPC-SOC-12	02314	FCUPC-SOC-100	02377	FC/UPC Singlemode, Blue 900µm Boot
N	FC62-S0C-12	02316	FC62-SOC-100	02378	FC/PC 62.5µm Multimode (OM1), Beige 900µm Boot
N	FC50-S0C-12	02322	FC50-S0C-100	02379	FC/PC 50µm Multimode (OM2), Black 900µm Boot
N	FCOM3-SOC-12	02323	FC0M3-S0C-100	02381	FC/PC 50µm Multimode (OM3), Aqua 900µm Boot
N	FCOM4-SOC-12	02328	FC0M4-S0C-100	02384	FC/PC 50µm Multimode (OM4), Aqua 900µm Boot
N	STUPC-SOC-12	02330	STUPC-SOC-100	02385	ST/UPC Singlemode, Blue 900µm Boot
N	ST62-S0C-12	02332	ST62-S0C-100	02386	ST/PC 62.5µm Multimode (OM1), Beige 900µm Boot
N	ST50-S0C-12	02334	ST50-S0C-100	02387	ST/PC 50µm Multimode (OM2), Black 900µm Boot
N	ST0M3-S0C-12	02335	ST0M3-S0C-100	02388	ST/PC 50µm Multimode (OM3), Aqua 900µm Boot
N	ST0M4-S0C-12	02343	ST0M4-S0C-100	02389	ST/PC 50µm Multimode (OM4), Aqua 900µm Boot
N	LCAPC-SOC-12	02345	LCAPC-SOC-100	02390	LC/APC Singlemode, Green 900µm Boot
N	LCUPC-SOC-12	02346	LCUPC-SOC-100	02395	LC/UPC Singlemode, Blue 900µm Boot
N	LC62-S0C-12	02348	LC62-SOC-100	02397	LC/PC 62.5µm Multimode (OM1), Beige 900µm Boot
N	LC50-S0C-12	02351	LC50-S0C-100	02398	LC/PC 50µm Multimode (OM2), Black 900µm Boot
N	LCOM3-SOC-12	02355	LCOM3-SOC-100	02399	LC/PC 50µm Multimode (OM3), Aqua 900µm Boot
N	LCOM4-SOC-12	02359	LCOM4-SOC-100	02400	LC/PC 50µm Multimode (OM4), Aqua 900µm Boot

	ADAPTER	UPC	DESCRIPTION
R	AFL SOC ADAPTER	01304	AFL/Fujikura SOC Adapter
R	FITEL SOC ADAPTER	02052	Furakawa/Fitel SOC Adapter
R	SUMI SOC ADAPTER	02058	Sumitomo SOC Adapter
R	INNO SOC ADAPTER	02060	Inno SOC Adapter
R	FIS SOC ADAPTER	02062	FIS Super Cougar SOC Adapter

CAT. NO.

930XC Handheld Singlemode OTDR





- Up to 38 db dynamic range
- · Large backlight LCD display
- · Measure length and defects of coiled fiber
- Fiber analysis software for data management and report generation
- . 1625 nm operation for live fiver testing
- RS-232/USB interface
- Economical
- · Compact handheld design
- · Easy to use
- · Fast automated testing
- NiMH batteries for 8 hours continuous use

930XC-20C UPC SC 89882 N 930XC-20C UPC FC 89872 N 89877 N 930XC-20C UPC ST N 930XC-20C APC SC 89892 89887 N 930XC-20C APC FC 930XC-30P UPC SC Ν 19237 930XC-30P UPC FC 19238 N 930XC-30P UPC ST 19239 N 930XC-30P APC SC N 19240 930XC-30P APC FC 02618 N N 930XC-30F UPC SC 19247 N 930XC-30F UPC FC 19248 N 930XC-30F UPC ST 02621 N 930XC-30F APC SC 19249 N 930XC-30F APC FC 19250 930XC-20M PC FC 25688 930XC-20M PC SC 25689 930XC-20M PC ST 25690 R 946 60571 R 948 60692 20988 20988 20989 20989 20990 20990 AC-CONN-FC-L2 20996 AC-CONN-ST-L2 R 20997 R AC-CONN-SC-L2 20998 AC-ADPT-20-UNIV 25691 930XC-QR 25692 20999 20999 1155-0526 10582

UPC NO. DESCRIPTION Handheld OTDR, 1310/1550 nm, SC/UPC Handheld OTDR, 1310/1550 nm, FC/UPC Handheld OTDR, 1310/1550 nm, ST/UPC Handheld OTDR, 1310/1550 nm, SC/APC Handheld OTDR, 1310/1550 nm, FC/APC Handheld OTDR, 1310/1490/1550 nm, SC/UPC Handheld OTDR, 1310/1490/1550 nm, FC/UPC Handheld OTDR, 1310/1490/1550 nm, ST/UPC Handheld OTDR, 1310/1490/1550 nm, SC/APC Handheld OTDR, 1310/1490/1550 nm, FC/APC Handheld OTDR, 1310/1550/1625 nm, SC/UPC Handheld OTDR, 1310/1550/1625 nm, FC/UPC Handheld OTDR, 1310/1550/1625 nm, ST/UPC Handheld OTDR, 1310/1550/1625 nm, SC/APC Handheld OTDR, 1310/1550/1625 nm, FC/APC Handheld OTDR, 850/1300 nm, FC/PC Handheld OTDR, 850/1300 nm, SC/PC Handheld OTDR, 850/1300 nm, ST/PC Cleaning Wand 10/PK REEL Cleener CONN Cleaner (948) Soft Carrying Case USB Cable for OTDR RS-232 Cable FC Connector (for UPC & APC) ST Connector (for UPC only) SC Connector (for UPC & APC) Power Supply Universal Quick Reference Guide - UN NiMH Battery (9.6V) Car Adapter 02729 OTDR Kit - Single and Multimode OTDR Kit.

SINGLEMODE SPECIFICATIONS

SINGLEMODE SPECIFICATIONS				, , , , , , , , , , , , , , , , , , ,	
Fiber Type	930XC-20C	930XC-30F	930XC-30P	930XC-20M	
Wavelength (± 20nm)	1310/1550	1310/1550/1625	1310/1490/1550	800/1300	
Dynamic Range (dB)	35	38	38	18/22	
Event deadzone (m)	2.5	1.5	2.5	7	
Attenuation Deadzone (m)	14	10	14	20	
Emitter Type		Laser		LED	
Pulsewidth (ns)	5, 10, 30,	100, 300, 1 us, 2.5 us, 10 u	s, 20 us	12/30/100/275/1us (850nm) 30/100/275/1us/2us (1300nm)	
Selectable Ranges (km)	0.3/1.3/	2.5/5/10/20/40/80/120/160	0/240	0.1/0.3/0.5/1.3/2.5/5/10 (850nm) 0.1/0.3/0.5/1.3/2.5/5/10 (20/40/80 (1300nm)	
Average Time			15s/30s/1 min/2 min/3 i	, ,	
Distance measurement accuracy		±(1m +	5 X 10 ⁻⁵ x distance + san	npling space)	
Connector Type	UPC or APC (interchangeable FC, SC, ST)				
Visual Fault Locator			, ,	· · ·	
Wavelength			650 nm		
Peak power output			-3 dBm		
Connector interface			(interchangeable FC, SC,	ST)	
Fiber Analysis Software					
Reflection detect accuracy			±4 dB		
Attenuation detect accuracy			$\pm 0.05 \text{ dB/dB}$		
Measurement data storage			1,000 test curves		
Data transmission			RS-232/USB port		
General					
Power Supply		NiN	1H chargeable battery/AC	adapter	
Battery Life		Support over 8 hours	operating on one charge	or over 20 hours standby	
Operating Temperature	-10° to 50° C				
Storage Temperature			-20° to 60° C		
Relative Humidity	0 to 95% (non-condensing)				
Weight			1.9 lbs. (0.87 kg)		
Dimensions		7.7" H x 3.9)" W x 2.4" L (196mm x 1	00mm x 64mm)	

930XC-SM-MM



PHONE 1 760-510-9539 PHONE +44 (0) 1633 627710











Fiber Identifier





FI-100

SPECIFICATIONS

ENVIRONMENTAL

Operating temperature $-10 \degree \text{C to } +60 \degree \text{C}$ Storage temperature

Dimensions Weight Certifications -25° C to +70° C

14.2 x 4.3 x 3.3 cm (5.6 x 1.7 x 1.3 in.)

120 g (4.2 oz.) with batteries

CE, FCC, WEEE

- Non-intrusive low insertion loss prevents alarm conditions
- Identifies fiber with tone detect and a clear indication of signal transmission direction
- Supports all common fibers including 250µm, 900µm, 2mm, and 3mm and is able to sense light in bend insensitive fibers

SPECIFICATIONS

Identified Wavelength Range	800-1700nm				
Identified Signal Type	270Hz ±5%, 1kHz =	±5%, 2kHz ±5%			
Detector Type	1mm InGaAs				
	Ø0.25 (Applicable fo	or Bare Fiber)			
Adapter Tunes	Ø0.9 (Applicable for	Ø0.9 Cable)			
Adapter Types	Ø2.0 (Applicable for	Ø2.0 Cable)			
	Ø3.0 (Applicable for Ø3.0 Cable)				
Signal Indication	Left & Right LED				
Signal Direction Test Range	-46 to 10dBm (1310nm)				
(CW/0.9mm fiber)	-50 to 10dBm (1550nm)				
Signal Power Test Range (CW/0.9mm fiber)	-50 to +10dBm				
Signal Frequency Display	270Hz, 1kHz, 2kHz				
	00 0 00 0 00 0	-30 to 0dBm	(270Hz, 1kHz)		
Tone Detect Test Range	Ø0.9, Ø2.0, Ø3.0	-25 to 0dBm (2kHz)			
(Average)	Ø0.0E	-25 to 0dBm	(1kHz, 2kHz)		
	Ø0.25	-20 to 00	IBm (2kHz)		
Insertion Loss	0.3 / 0.8dB at 1310nm				
(Typical/ Maximum)	1.5 / 2.5dB at 1550	nm			
Battery	AAA Alkaline (2)				

	CAT. NO.	UPC NO.	DESCRIPTION
N	FI-100 Kit	03353	Fiber Identifier Kit
R	FI-100-250	03354	250µm Adapter
R	FI-100-900	03355	900µm Adapter
R	FI-100-2MM	03356	2mm Adapter
R	FI-100-3MM	03357	3mm Adapter
R	FI-100-CASE	03358	Soft Carry Case
R	FI-100-SUNSHADE	03359	Sun Shade

180XL Visual Fault Locator





- The 180XL can be used to confirm fiber continuity on fibers up to 7km in length
- A 1.25mm adapter is available
- · Has up to 80 hours of operation
- · Ruggedized design not made of plastic
- · Class 2 for safe operation 1mW output power
- 650nm propagates more efficiently than 635nm in single mode fiber

SPECIFICATIONS

 Wavelength
 650nm +/-10nm

 Output Power
 0dBm (1mW)

 Maximum Distance
 7km

 Laser Classification
 2

Bulkhead 2.5mm Universal

1.25mm adapter available

Battery Life AA (2)
Battery Life 80 hours

Weight 120 g (not including batteries)

Dimensions 180mm x 15mm (diameter)

	CAT. NO.	UPC NO.	DESCRIPTION
N	180XL	84501	Visual Fault Finder

Fiber Cleaning Pens - 1.25mm & 2.5mm



- Cleans 2.5mm & 1.25mm ferrules and bulkheads
- · Compact, easy-to-use single click operation
- Rated for 800 cleaning cycles
- Anti-static design prevents secondary contamination

SPECIFICATIONS

Ferrule & Connector Sizes 1.25mm & 2.5mm Weight 1 oz (20g)

Dimensions 7.1" x 0.7" x 0.7" (180mm x 18mm x 18mm)

 $\begin{array}{lll} \mbox{Working Temperature} & -10 \mbox{°C to } +50 \mbox{°C} \\ \mbox{Storage Temperature} & -30 \mbox{°C to } +70 \mbox{°C} \\ \end{array}$

	CAT. NO.	UPC NO.	DESCRIPTION
N	FCP-1.25	03577	1.25mm Cleaning Pen
N	FCP-2.5	03576	2.5mm Cleaning Pen











Optical Light Sources





SPECIFICATIONS

ENVIRONMENTAL

 $\begin{array}{ll} \textbf{Operating temperature} & -10 ^{\circ} \text{C to } +50 ^{\circ} \text{C} \\ \textbf{Storage temperature} & -30 ^{\circ} \text{C to } +60 ^{\circ} \text{C} \\ \textbf{Weight} & 3 \text{ oz } (85g) \\ \end{array}$

- · Durable and compact
- Provides a stable light source
- Interfaces to all industry standard connectors

SPECIFICATIONS	GDLS 350	GDLS 355 / GDLS 360	
Wavelength	850nm & 1300nm LED	1310nm, 1550nm Laser/ 1490nm, 1625nm Laser	
Output power	- 20dBm Typical	-4dBm Typical	
Laser Classification	N/A	Class 1 (FDA 21 CFR1040.11)	
Output stability		IB, 1 hour, + /- 0.03dB r 15 minute warm-up	
Spectral Width	40nm/120nm	5nm/5nm	
Optical interface	Universal Connect	tor Interface (FC, SC, ST & LC)	
Power on	Push bu	itton ON, Auto shutoff	
Tone Output		2kHz	
Dimensions	6.1 x 0.94 x 0.	75in (15.5 x 2.38 x 1.90cm)	
Weight		3oz (85g)	
Operating Temperature		-10C to 50°C	
Storage Temperature	-30C to 60°C		

	CAT. NO.	UPC NO.	DESCRIPTION
	Optical Light Sources		
N	GDLS 350	00518	850/1300 Dual LED
N	GDLS 355	00519	1310/1550 Dual Laser
N	GDLS 360	03203	1490nm/1625nm Dual Laser
N	78-0160-70	21033	Single Instrument pouch
	Connector Options		
R	GAC 022B	00440	SC Adapter for source
R	GAC 023B	00441	FC Adapter for source
R	GAC 024B	00442	ST Adapter for source
R	GAC 025B	00443	LC Adapter for source

Note: SC Adapter included with all laser and LED sources

Optical Power Meter





GRP460

- Singlemode and multimode application
- Calibrated wave lengths of 850nm, 1310nm, 1490nm, and 1550nm
- Data transfer via USB for the GRP 460
- 2kHz Tone detect
- NIST traceable
- · Long Battery Life

SPECIFICATIONS	GRP 450-02 GRP 460-02	GRP 450-04 GRP 460-04	
Diode	Ge	Filtered InGaAs	
Wavelength range	850	nm to 1625nm	
Measurement range	+3 to -60 dBm	+23 to -45dBm	
Resolution		0.01dB	
Absolute accuracy [∆]	-	+/- 0.25dB	
Optical interface	Universal 2.5mm (Order 1.25mm or screw on adaptors separately)		
Tone identification	2kHz Incoming signal, Audible Alert		
Power on	Push button ON, Auto shutoff		
Storage	Store up to 1000 m	easurements per wavelength*	
Data transfer	Mini USB Port (1000 points/wavelength)*		
Dimensions	6.1 x 0.94 x 0.75	5 in (15.5 x 2.38 x 1.90cm)	
Weight	3.0oz (85g)		

	CAT. NO.	UPC NO.	DESCRIPTION
	Optical Power Meter		
N	GRP 450-02	00502	Germanium, 0.01dB, Zero ref set
N N	GRP 450-04	00505	Filtered InGaAs, 0.01dB, Zero ref set
N	GRP 460-02	00509	Germanium, 0.01dB, Zero/Set Ref
N	GRP 460-04	00511	Filtered InGaAs, 0.01dB,Zero ref set
	78-0160-70	21033	Single Instrument Pouch
	Connector Options:		
R	GAC 020	00525	2.5mm Universal Adapter
R	GAC 021	00526	1.25mm Universal Adaptor
R	GAC 026	00531	SC Adaptor for OPM
R	GAC 027	00532	ST Adaptor for OPM
R	GAC 028	00533	FC Adaptor for OPM
R R R	GAC 029	00534	LC Adaptor for OPM
R	GAC 126	02046	SC/APC Adapter for OPM
R	GAC 540	02038	OptiTap Patchcord SC/APC for OPM
	Kit Options:		
N	GMFT-SM	03426	Single Mode Kit Kit includes: 1-GDLS 355 1310/1550 Dual Laser 1-GDLS 350 850/1300 Dual LED 1-GRP 460-02 Optical Power Meter 1-Soft Carry Case
N	GMFT-MM	03429	Multimode Kit Kit includes 1- GDLS 350 850/1300 Dual LED 1- GRP 460-02 Optical Power Meter 1- Soft Carry Case
N	GMFT-SM-MM	03431	Singlemode/Multimode Kit Kit includes 1- GDLS 355 1310/1550 Dual Laser 1- GDLS 350 850/1300 Dual LED 1- GRP 460-02 Optical Power Meter 1- Soft Carry Case













Video Inspection Scope





- · Unique external focus mechanism eliminates need for "focus wheel"
- 3/4 µm scratch resolution
- Thin (less than 1" dia.) ergonomic probe design
- · Quick change adapter tips for all connector styles
- · 3.5 inch LCD Display
- · Advanced Li Ion Battery & smart technology AC charger system
- Rugged and compact size

SPECIFICATIONS

FOV (Field of View)		630µm x 440µm
Resolution		3⁄4 micron
Light Source		Blue LED
Lighting Technique		Coaxial
Display screen size		3.5 in diagonal
Battery Life		8 to 10 hours continuous
Battery charge time		3 hours
Size		Probe – 180mm x 25mm x 19mm Monitor – 120mm x 89mm x 32mm
Weight - (monitor, pro	be &	0.54kg
Operating Temperature		0° to 50 °C
Storage Temperature		-40°C to 70 °C
CAT. NO.	UPC NO.	DESCRIPTION

	CAT. NO.	UPC NO.	DESCRIPTION
N	GVIS 300 MP-USB	00540	GVIS 300 Monitor w/USB option, Probe, SC Bulkhead and 2.5mm Universal Adaptor tips, battery charger, basic cleaning kit and hard carry case

Video Inspection Scope





- Automatic PASS/FAIL analysis equipped to meet IEC 61300-3-35 USB or Wi-Fi® streaming. Easily connects with laptops, smart phones, and tablets
- · Greenlee GVIS application for analysis and reporting
- Unique external focus system and enhanced magnification produce clear high-definition images

SPECIFICATIONS

			Live - 800µm x 600µm
	FOV (Field of View)		Enlarge - 485µm x 365µm
			Magnify and center - 485µm x 365µm
	Resolution		<1 micron
	Light Source		White LED
	Lighting Technique		Coaxial
Size (Probe)			Probe – 180mm x 25mm x 19mm
Weight - (Probe(102 g
Operating Temperature		re	0° to 50 °C
	Storage Temperature		-40°C to 70 °C
	CAT. NO.	UPC NO.	DESCRIPTION
	GVIS 400-HDP	03178	GVIS 400 Probe Auto Pass/Fail with USB

WIN 400 HOLE AUTO 1000 AUTO 1000

Video Inspection Scope





GPAD-250

- Industry leading field of view
- Transmits live images and data via Wi-Fi from the GVIS 400-HDP via GPAD 250 USB
- PASS/FAIL via GPAD 250 conforming to IEC 61300-3-35
- · Compatible with Greenlee inSpec and OpTest apps for Android
- · Wireless transmission of dB loss readings from the GRP 460

SPECIFICATIONS

Dimensions	4.5"L x 1.5"W x 2.75"H (114 mm x 38 mm x 70 mm)
Weight	0.5 lbs (23 kg)
Wi-Fi Connectivity	802.11 abgn Wi-Fi Access Point
Battery	11.1 volt lithium ion, 4 hour battery life
Battery Charger	AC Wall pack 12.6 volt lithium ion charger
Communication Distance	200 feet / 61 meters (GPAD 250 to wireless device)

	CAT. NO.	UPC NO.	DESCRIPTION
N	GPAD-250	03179	Wi-Fi Portable Access Device - For use with the GVIS-400 HDP

Video Inspection Scope Adapter Tips







GAC 048B

DESCRIPTION CAT. NO. UPC NO. GAC 034B 03180 E2000 Adapter GVIS **GAC 040B** R 03181 SC Adapter GVIS GAC 041B 03182 SC/APC Adapter GVIS R **GAC 042B** 03183 FC Adapter GVIS R FC/APC Adapter GVIS **GAC 043B** 03184 **GAC 044B** 03187 LC Adapter GVIS R R **GAC 045B** 03188 LC/APC Adapter GVIS **GAC 046B** 03189 ST Adapter GVIS R MTP/APC Adapter GVIS **GAC 047B** 03192 **GAC 048B** 1.25mm Universal Adapter GVIS 03190 R R **GAC 049B** 03191 2.5mm Universal Adapter GVIS R **GAC 050B** MTP Straight Adapter GVIS 03193 R **GAC 052B** 01896 OptiTap SC/APC Adapter for GVIS FC Adapter, 60-Degree Angled GVIS R **GAC 104B** 03199 R **GAC 107B** SC Adapter, 60-Degree Angled GVIS 03202 R **GAC 109B** 03200 LC Adapter, 60-Degree Angle GVIS **GAC 115B** 02050 2.5mm APC Adapter for GVIS R **GAC 116B** 02051 1.25mm APC Adapter for GVIS











SensoLITE® Light Detector



Promotes workplace safety – can help prevent accidental eye exposure to hazardous laser radiation when used as directed

SPECIFICATIONS

ENVIRONMENTAL

 $\begin{array}{ll} \textbf{Operating temperature} & -15^{\circ} \text{ C to } +55^{\circ} \text{ C} \\ \textbf{Storage temperature} & -25^{\circ} \text{ C to } +70^{\circ} \text{ C} \\ \end{array}$

 Humidity
 0 to 90% RH, non-condensing

 Dimensions
 14.2 x 4.3 x 3.3 cm (5.6 x 1.7 x 1.3 in.)

 Weight
 120 g (4.2 oz.) with batteries

- Detects visible and invisible light wavelengths (630 nm to 1600 nm)
- · Saves time and eliminates guesswork
- · Simple, durable, and easy to use
- · Works with bare and connectorized fibers
- · Accepts all fiber and most connector types
- Wide sensitivity range: from -55 dBm to +25 dBm
- Presence of light indicated by an audible signal and an illuminated front panel LED
- Unique design permits testing in bright ambient light conditions
- Long battery life—up to one year of normal use
- · Low battery indicator
- · Replaceable light blocking curtain

SPECIFICATIONS

OPTICAL	
Center Wavelength	630 nm to 1600 nm
Detector	PIN-type germanium
Optical Interface	Direct connection to bare or connectorized fibers; No spe-
	cialized adapters required

Sensitivity

 630nm
 < -40 dBm</td>

 850nm
 < -55 dBm</td>

 1300nm
 < -55 dBm</td>

 1550nm
 < -55 dBm</td>

Output Indicators

Light > -40dBm Amber LED/audible signal

Battery test Green LED

Power Requirements Two AA size 1.5V batteries

(approx. 100 hours continuous operation)

CAT. NO.	UPC NO.	DESCRIPTION
510XL	00024	Visual Fault Finder

Fiber Optic Power Meter



SPECIFICATIONS

Environmental

-15° C to +55° C **Operating temperature** Storage temperature -35° C to +70° C Humidity 0 to 95% non-condensing

Dimensions 7.2 x 14.2 x 3.5 cm (2.8 x 5.6 x 1.4 in.)

Weight 241 g (8.5 oz.)

CE EN61010; EN50081-1: 1992; EN55011,

Group 1, Class A EN50082-1: 1992 IEC 801-2, -3, -4

- Easy to use three buttons control all functions
- · Loss measurements in (dB); power measurements in (dBm).
- 0.01 dB measurement resolution
- Multi-wavelength storage store and recall reference power levels for faster, more efficient measurements
- Snap-On connector interface adapts to FC, SC and ST connectors.
- Long battery life
- User selectable auto shut-off
- Rugged and splash-proof
- Economically priced

	CAT. NO.	UPC NO.	DESCRIPTION
	560XL	84485	Fiber Optic Power Meter
Α	T1062	60575	SC/PC UCI Adapter
Α	T1020	60576	FC/PC SOC Adapter
Α	T1030	60577	ST/PC SOC Adapter

SPECIFICATIONS

OPTICAL

Calibration Wavelengths 850 nm, 1300 nm, 1310 nm and 1550 nm **Power Range** +3 dBm to -60 dBm $\pm 0.25 dB$ **Accuracy**

Linearity

+3dBm to -3dBm $\pm 0.5 \; dB$ -3dBm to -50dBm $\pm 0.5 \text{ dB}$ -50dBm to -60dBm $\pm 0.5 \text{ dB}$ 0.01 dB

Resolution

Power Requirements Two AA size 1.5V batteries

· Loss measurements in (dB); power measurements in (dBm)

(approx. 100 hours continuous operation)

Connector interface FC, SC or ST SOC Adapter

Silicon Fiber Optic Power Meter



· 0.01 dB measurement resolution

· Easy to use - three buttons control all functions

- Snap on connector interface adapts to FC, SC and ST connectors. Contact Greenlee for other available adapters.
- Long battery life
- User selectable auto shut-off
- · Rugged and splash-proof
- Economically priced

CAT. NO.	UPC NO.	DESCRIPTION
567XL	00025	XL fiberTOOLS® - Silicon Fiber Optic Power Meter

SPECIFICATIONS

OPTICAL

Detector Type 3 x 3.5 mm Silicon **Calibration Wavelengths** 635 nm, 780 nm, and 850 nm **Power Range** +3 dBm to -60 dBm ±0.25 dB

Accuracy

Linearity at: +3 dBm to -3 dBm ±0.5 db -3 dBm to -50 dBm ±0.05 db

-50 dBm to -60 dBm $\pm 0.5 db$

Resolution 0.01 dB

Two AA size 1.5V batteries **Power Requirements**

(approx. 100 hours continuous operation)

Connector Interface SOC

Environmental

CE

Operating temperature Storage temperature **Humidity**

-15° C to +55° C -35° C to +70° C 0 to 95% non-condensing 7.2 x 14.2 x 3.5 cm (2.8 x 5.6 x 1.4 in.)

Dimensions Weight 241 g (8.5 oz.)

> EN61010; EN50081-1: 1992; EN55011, Group 1, Class A EN50082-1:

1992 IEC 801-2, -3, -4





PHONE 1 760-510-9539 PHONE +44 (0) 1633 627710











High Intensity Fiber Optic Power Meter



SPECIFICATIONS

Environmental

 $\begin{array}{ll} \textbf{Operating temperature} & -15^{\circ} \text{ C to } +55^{\circ} \text{ C} \\ \textbf{Storage temperature} & -35^{\circ} \text{ C to } +70^{\circ} \text{ C} \\ \textbf{Humidity} & 0 \text{ to } 95\% \text{ non-condensing} \\ \textbf{Dimensions} & 7.2 \times 14.2 \times 3.5 \text{ cm } (2.8 \times 5.6 \times 1.4 \text{ in.}) \\ \end{array}$

Weight 241 q (8.5 oz.)

CE EN61010; EN50081-1: 1992; EN55011, Group 1, Class A EN50082-1:

1992 IEC 801-2, -3, -4

Easy to use - three buttons control all functions

- Multi-Wavelength Storage: Store and recall reference power levels for faster, more efficient measurements
- 0.01dB measurement resolution
- Loss measurements in (dB); power measurements in (dBm)
- Snap on connector interface adapts to FC, SC and ST connectors; Contact Greenlee for other available adapters
- Long battery life
- User selectable auto shut-off
- · Rugged and splash-proof
- Economically priced

CAT. NO	. UPC NO.	DESCRIPTION
568XL	00026	XL fiberTOOLS® - High Intensity Optic Power Meter

SPECIFICATIONS

OPTICAL	
Detector Type	2 mm inc

Detector Type 2 mm indium-arsenide (InGaAs) **Calibration Wavelengths** 980 nm, 1310 nm, and 1550 nm

Power Range +25 to -30 dBm (1310 nm and 1550 nm);

+25 to -27 dBm measurement range at 980 nm. To avoid thermal damage, limit exsposure high power (greater than +23 dBm) to less than 30 minutes.; +25 to -27 dBm (980 nm only)

Linearity at: +25 dBm to +22 dBm ±1.0 dB (1310nm and 1550nm) +22 dBm to +18 dBm ±0.5 dB +18 dBm to +10 dBm ±0.2 dB

Absolute Accuracy ±0.25dB at calibration conditions

 Wavelength Dependence
 975 to 985 nm
 0.025 dB/nm

 1270 to 1330 nm
 0.0033 dB/nm

 1500 to 1625 nm
 0.0016 dB/nm

1500 to 1625 nm **Polarization Dependence** <0.1 dB

Resolution ±0.01 dB
Power Requirements Two AA size 1.5V batteries

(approx. 100 hours continuous operation)

Connector Interface SOC

850/1300 nm LED Source



SPECIFICATIONS

ENVIRONMENTAL

CE

Operating temperature -15° C to +55° C Storage temperature -35° C to +70° C Humidity 0 to 95% non-condensing **Dimensions** 7.2 x 14.2 x 3.5 cm (2.8 x 5.6 x 1.4 in.)

Weight 241 q (8.5 oz.)

EN61010; EN50081-1: 1992; EN55011, Group 1, Class A EN50082-1:

1992 IEC 801-2, -3, -4

- 850/1300 nm wavelengths
- Stable calibrated output
- Easy to use
- Continuous wave and modulated output
- · Fixed connector interface FC, SC or ST
- Long battery life approx. 80 hours
- User selectable auto shut-off
- Rugged and splash-proof
- Economically priced

CAT. NO.	UPC NO.	DESCRIPTION
570XL-FC	84486	850/1300 nm LED source w/FC interface
570XL-SC	84487	850/1300 nm LED source w/SC interface
570XL-ST	84488	850/1300 nm LED source w/ST interface

SPECIFICATIONS

OPTICAL

850 nm **Center Wavelengths** 1300 nm Range (typical) 840 nm to 880 nm 1270 nm to 1345 nm Max. spectral width 60 nm 150 nm Stability (1 hour) ±0.05 dB ±0.05 dB Typical power output 100/140um -20 dBm -20 dBm 62.5/125um -21 dBm -20 dBm 50/125um -121dBm -21 dBm **Modulation frequency** 270 kHz, 1 kHz and 2 kHz 270 kHz, 1 kHz and 2 kHz Two AA size 1.5V batteries **Power Requirements** Two AA size 1.5V batteries (approx. 40 hours continuous operation)

FC. SC or ST

FC. SC or ST

650 nm LED Source for Large Core Plastic and Glass Fiber



SPECIFICATIONS

ENVIRONMENTAL

Operating temperature -15° C to +55° C Storage temperature -35° C to +70° C Humidity 0 to 95% non-condensing **Dimensions** 7.2 x 14.2 x 3.5 cm (2.8 x 5.6 x 1.4 in.)

241 g (8.5 oz.) Weight

EN61010; EN50081-1: 1992; EN55011, CE

Group 1, Class A EN50082-1: 1992 IEC 801-2, -3, -4

· 650 nm wavelength

Connector interface

- · Stable calibrated output
- Easy to use
- Continuous wave and modulated output
- ST connector interface
- Long battery life approx. 24 hours
- · User selectable auto shut-off
- · Rugged and splash-proof
- · Economically priced

CAT. NO.	UPC NO.	DESCRIPTION
573XL-ST	00023	650NM LED source w/ST interface
573XL-UNIV	00598	650NM LED source w/UCI interface

SPECIFICATIONS

OPTICAL

Center Wavelength 650 nm 630 nm to 670 nm Range (Typical) Max. Spectral Width (FWHM) 40 nm Stability (1 hour) ±0.05 dB Power Output into -15 dBm ±0.5 dB

MM 200/300 SI Fiber

270 kHz, 1 kHz and 2 kHz \pm 0.5 dB Modular Frequencies Power Requirements Two AA size 1.5V batteries

(approx. 24 hours continuous operation)

Connector Interface ST





NORTH AMERICA PHONE 1 800-642-2155

LATIN AMERICA

PHONE 1 760-510-9539 PHONE +44 (0) 1633 627710











850 nm LED Source with AS-100 Launch Condition using 100/140 Fiber



SPECIFICATIONS

ENVIRONMENTAL

Operating temperature -15° C to +55° C Storage temperature -35° C to +70° C Humidity 0 to 95% non-condensing

Dimensions 7.2 x 14.2 x 3.5 cm (2.8 x 5.6 x 1.4 in.)

Weight 241 q (8.5 oz.)

EN61010: EN50081-1: 1992: EN55011.

Group 1, Class A EN50082-1: 1992 IEC 801-2, -3, -4

- 850 nm wavelength
- Stable calibrated output
- Easy to use
- Continuous wave and modulated output
- Universal connector interface
- Long battery life approx. 24 hours
- · User selectable auto shut-off
- · Rugged and splash-proof
- Economically priced

	CAT. NO.	UPC NO.	DESCRIPTION
	577XL AS100	00029	850 nm LED source w/AS100 Launch
	APC-108	60572	FC/PC UCI Adapter
Α	ATS-108	60573	ST/PC UCI Adapter
Α	ASC-108	60574	SC/PC UCI Adapter

SPECIFICATIONS

OPTICAL

Center Wavelength 850 nm Range (Typical) 840 nm to 880 nm Max. Spectral Width (FWHM) <55 nm Stability (1 hour) $\pm 0.05 \, dB$ **Launch Profile** AS100 Power Output into MM 100/140 $-13 \text{ dBm } \pm 0.5 \text{ dB}$

GI fiber

Modular Frequencies 270 kHz, 1 kHz and 2 kHz $\pm 5\%$ **Power Requirements** Two AA size 1.5V batteries

(approx. 24 hours continuous operation)

Connector Interface Universal connector interface, physical contact (UCI-PC)

1300 nm LED Source with M90 Launch Condition using 62.5/1.25 Fiber

SPECIFICATIONS

ENVIRONMENTAL

Operating temperature -15° C to +55° C Storage temperature -35° C to +70° C Humidity 0 to 95% non-condensing **Dimensions** 7.2 x 14.2 x 3.5 cm (2.8 x 5.6 x 1.4 in.)

Weight 241g (8.5 oz.)

EN61010; EN50081-1: 1992; CE

EN55011,

Group 1, Class A EN50082-1: 1992 IEC 801-2, -3, -4

SPECIFICATIONS

OPTICAL

1300 nm Center Wavelength Range (Typical) 150 nm Max. Spectral Width (FWHM) <55 nm Stability (1 hour) $\pm 0.05 dB$ **Launch Profile** M90 Power Output into MM 62.5/125 -20 dBm

GI fiber

Modular Frequencies 270 kHz, 1 kHz and 2 kHz \pm 5% **Power Requirements** Two AA size 1.5V batteries (approx. 24 hours continuous

operation)

Connector Interface Universal connector interface, physical contact (UCI-PC)

• 850 nm wavelength

- Stable calibrated output
- · Easy to use
- · Continuous wave and modulated output
- · Universal connector interface
- Long battery life approx. 24 hours
- User selectable auto shut-off
- · Rugged and splash-proof
- Economically priced

	CAT. NO.	UPC NO.	DESCRIPTION
	578XL-M90	00753	LED Source 1300 NM, 62.5/1.25 Fiber
Α	APC-108	60572	FC/PC UCI Adapter
Α	ATS-108	60573	ST/PC UCI Adapter
Α	ASC-108	60574	SC/PC UCI Adapter

NORTH AMERICA LATIN AMERICA **FMFA**

1310/1550 nm Laser Source



SPECIFICATIONS

ENVIRONMENTAL

Operating temperature -15° C to +55° C Storage temperature -35° C to +70° C

Humidity 0 to 95% non-condensing **Dimensions** 7.2 x 14.2 x 3.5 cm (2.8 x 5.6 x 1.4 in.)

Weight 241 q (8.5 oz.)

CE EN61010; EN50081-1: 1992; EN55011,

Group 1, Class A EN50082-1:

1992 IEC 801-2, -3, -4

CDRH Laser Class 1

• 1310/1550nm wavelengths

- · Stable calibrated output
- · Easy to use
- · Continuous wave and modulated output
- · Fixed connect interface FC, SC or ST
- Long battery life approx. 80 hours
- · User selectable auto shut-off
- Rugged and splash-proof
- · Economically priced

CAT. NO.	UPC NO.	DESCRIPTION
580XL-FC	84489	1310/1550nm Laser source w/FC interface
580XL-SC	84490	1310/1550nm Laser source w/SC interface
580XL-ST	84491	1310/1550nm Laser source w/ST interface

SPECIFICATIONS

OPTICAL

 Center Wavelengths
 1310 nm
 1550 nm

 Range (typical)
 1280 nm to 1340 nm
 1520 nm to 1580 nm

Typical power output (9/125)

 Minimum
 -8 dBm
 -8 dBm

 Typical
 -7 dBm
 -7 dBm

 Modulation frequency
 270 kHz, 1 kHz and 2 kHz
 270 kHz, 1 kHz and 2 kHz

 Power Requirements
 Two AA size 1.5V batteries
 Two AA size 1.5V batteries

(approx. 40 hours continuous operation)

Connector interface FC, SC or ST FC, SC or ST

Multimode Fiber Optic Test Set



- Insertion loss test set for multimode fiber
- 850/1300 nm loss measurements
- . Connector for FC, SC or ST
- · Rugged package design
- Easy to use portable package
- · Economically priced

SPECIFICATIONS

5670-FC INCLUDES:

560XL Optical Power Meter

570XL-FC 850/1300 nm LED Source w/FC Connector

T1020 FC/PC SOC Adapter

914B Carrying Case

5670-SC INCLUDES:

560XL Optical Power Meter

570XL-SC 850/1300 nm LED Source w/SC Connector

SC/PC SOC Adapter

914B Carrying Case

5670-ST INCLUDES:

560XL Optical Power Meter

570XL-ST 850/1300 nm LED Source w/ST Connector

T1030 ST/PC SOC Adapter

914B Carrying Case

CAT. NO.	UPC NO.	DESCRIPTION
5670-FC	84492	Multimode Fiber Optic Test Set w/FC interface
5670-SC	84493	Multimode Fiber Optic Test Set w/SC interface
5670-ST	84494	Multimode Fiber Optic Test Set w/ST interface











Singlemode Fiber Optic Test Set



CAT. NO.	UPC NO.	DESCRIPTION
5680-FC	84495	Singlemode Fiber Optic Test Set w/FC interface
5680-SC	84496	Singlemode Fiber Optic Test Set w/SC interface
5680-ST	84497	Singlemode Fiber Optic Test Set w/ST interface

- Insertion loss test set for singlemode fiber
- 1310/1550 nm loss measurements
- Connector for FC, SC or ST
- Rugged package design
- Easy to use portable package
- **Economically priced**

KIT SPECIFICATIONS

5680-FC INCLUDES:

560XL Optical Power Meter

580XL-FC 1310/1550 nm Laser Source w/FC Connector

T1020 FC/PC SOC Adapter

914B Carrying Case

5680-SC INCLUDES:

560XL Optical Power Meter

580XL-SC 1310/1550 nm Laser Source w/SC Connector

T1062 SC/PC SOC Adapter

914B Carrying Case

5680-ST INCLUDES:

560XL Optical Power Meter

580XL-ST 1310/1550 nm Laser Source w/ST Connector

T1030 ST/PC SOC Adapter

914B Carrying Case

Multimode and Singlemode Fiber Optic Test Set



- · Insertion loss test set for multimode and singlemode fiber
- 850/1300 nm Loss measurements
- 1310/1550 nm Loss measurements
- . Connector for FC, SC or ST
- · Rugged package design
- · Easy to use portable package
- · Economically priced

KIT SPECIFICATIONS

5890-FC INCLUDES:

560XL Optical Power Meter

570XL-FC 850/1300 nm LED Source w/FC Connector

580XL-FC 1310/1550 nm Laser Source w/FC Connector

T1020 FC/PC SOC Adapter

915B Carrying Case

5890-SC INCLUDES:

560XL Optical Power Meter

570XL-SC 850/1300 nm LED Source w/SC Connector

580XL-SC 1310/1550 nm Laser Source w/SC Connector

T1062 SC/PC SOC Adapter

915B Carrying Case

5890-ST INCLUDES:

560XL Optical Power Meter

570XL-ST 850/1300 nm LED Source w/ST Connector

580XL-ST 1310/1550 nm Laser Source w/ST Connector

T1030 ST/PC SOC Adapter

915B Carrying Case

CAT. NO.	UPC NO.	DESCRIPTION
5890-FC	84498	Multimode and Singlemode Fiber Optic Test Set w/FC interface
5890-SC	84499	Multimode and Singlemode Fiber Optic Test Set w/SC interface
5890-ST	84500	Multimode and Singlemode Fiber Optic Test Set w/ST interface

525N-30 Smart Optical Loss Test Set



- · Automated dual cable testing
- · Optical return loss measurements
- Dual wavelength insertion loss measurements
- Multi-mode and Single-mode models feature user settable PASS/FAIL thresholds
- · Communications between units via messaging
- · Wide dynamic range optical power meter
- Test record storage and data management software

UPC NO. DESCRIPTION

• Rugged outside plant instrument package

00891

00892

00893

Universal connector interface

CAT. NO. 525N-30-FC

525N-30-SC

525N-30-ST

SPECIFICATIONS		525N-30-XX	
	Instrument Type	Singlemode Smart	Loss Test Set
	Interface	PC Connector Inter	face AUTOTEST
	Connector	performs	
	AUTOTEST	Insertion Loss Test	t and Manual Return
	measurements	Loss	
POWER METER			
Detector Type		InGaAs	
Display Range		+10 dBm to -70 dBr	n
Calibrated Wavelengths		850, 980, 1300, 131	0, 1550, 1480, 1625 nm
Absolute Accuracy		<±0.25 dB	
Resolution		0.01 dB	
Measurement Units		dBm, dB	
SOURCE SPECIFICATIONS			
Center Wavelength		850 nm ±30 nm	1300 nm ±30 nm
Spectral Width		<170	<170
Output Power		>-21 dBm	>-21 dBm
Output Stability		<±0.10 dB/8 hrs	<±0.10 dB/8 hrs
AUTOTEST INSERTION LOSS	SPECIFICATIONS		
Test Port Measurement Range		25 dB	
Calibrated Wavelengths		850, 1300 nm	
GENERAL DESCRIPTIONS			
Display Type			ystal with Backlight
Fiber Type		Singlemode 9/125	
Standard Adapter Type			dapter options availab
Laser Classification		Class 1 CFR 1040	
Operating Temperature		0° C to +50° C	
Storage Temperature		-20° C to +60° C	
Relative Humidity		0 to 95% RH non-	
Size			m (7.6 x 4.3 x 2.3 in)
Weight		1.0 kg (2.2 lbs)	
			I APRALL

850/1300nm Smart Optical Loss Test Set - FC interface

850/1300nm Smart Optical Loss Test Set - SC interface

850/1300nm Smart Optical Loss Test Set - ST interface





Power

Battery Life

Internal rechargeable NiMH







525N-60 Smart Optical Loss Test Set



- Automated bi-directional testing
- Optical return loss measurements
- Dual wavelength insertion loss measurements
- Multi-mode and single-mode models feature user settable PASS/FAIL thresholds
- · Communications between units via messaging
- Wide dynamic range optical power meter
- Test record storage and data management software
- · Rugged outside plant instrument package
- · Universal connector interface

CAT. NO.	UPC NO.	DESCRIPTION
525N-60-ST	00896	1310/1550 nm Smart Optical Loss Test Set - PC Connectors
525N-60-FC	00894	1310/1550 nm Smart Optical Loss Test Set - PC Connectors
525N-60-SC	00895	1310/1550 nm Smart Optical Loss Test Set - PC Connectors

SPECIFICATIONS		525N-60-XX	
	Instrument Type	Singlemode Smart	Loss Test Set
	Interface	PC Connector Interf	ace AUTOTEST
	Connector	performs	
	AUTOTEST	Insertion Loss Test	and Manual Return
	measurements	Loss	
POWER METER SPECIFICATION	ONS		
Detector Type		InGaAs	
Display Range		+10 dBm to -70 dB	m
Calibrated Wavelengths		850, 980, 1300, 13	10, 1550, 1480, 1625
Absolute Accuracy		±0.25 dB	
Resolution		0.01 dB	
Measurement Units		dBm, dB, W	
Adapter Type		UCI-UPC flat polish	adapter 9/125SM
SOURCE SPECIFICATIONS			
Center Wavelength		1310 nm ±30 nm	1550 nm ±30 nm
Spectral Width		<5	<5
Output Power		>-10 dBm	>-10 dBm
Output Stability		±0.15 dB	±0.15 dB
		8 hours	8 hours
AUTOTEST INSERTION LOSS	SPECIFICATIONS		
Test Port Measurement Range		40 dB	
Calibrated Wavelengths		1310, 1550 nm	
RETURN LOSS SPECIFICATIO	NS		
Measurement Range		10 to 45 dB	
Accuracy		.5 dB	
GENERAL DESCRIPTIONS			
Display Type		Graphics Liquid Cry	stal with Backlight
Fiber Type		Singlemode 9/125 (ım
Standard Adapter Type		FC, SC, ST other ad	apter
		options available	
Laser Classification		Class 1 CFR 1040	
Operating Temperature		0° C to +50° C	
Storage Temperature		-20° C to +60° C	
Relative Humidity		0 to 95% RH non-c	ondensing
Size		19.3 x 10.9 x 5.8 cr	n
		(7.6 x 4.3 x 2.3 in)	
Weight		1.0 kg (2.2 lbs)	
Power		Internal rechargeab	le NiMH
Battery Life		>8 hours	

Connector Cleaning Systems



- Special lint-free fabric-on-a-reel quickly cleans ferrule endfaces of dust, oil and other contaminants
- · Cleaning system is completely self-contained
- No need for alcohol
- A single cleaning reel can be used for over 400 ferrule cleanings
- ReelCleaner[™] can be used on all connector types including MTP and MT-RJ

	CAT. NO.	UPC NO.	DESCRIPTION
	948	60692	ReelCleaner [™] Connector Cleaning System
R	948/2	10792	Reel Set, 2/Package
R	945/ESD/1	24053	Reel Set, 1/Package

Adapter Cleaning Wands



• Specially-created, lint-free materials clean hard-to-reach fiber optic interfaces, bulkhead adapters and ferrule alignment sleeves

CAT. NO.	UPC NO.	DESCRIPTION
946	60571	2.5 mm Cleaning Wands, 10/Package
946/K	60689	2.5 mm Cleaning Wands, 200/Box
947	60690	1.25 mm Cleaning Wands, 10/Package
947/K	60691	1.25 mm Cleaning Wands, 200/Box





Optical Fiber Monitors





OFM130

OFM1020

- mm Resolution
- Zero Deadzone
- 90dB Return loss dynamic range
- 850/1300 nm operation
- · Measure optical components, cables and sensors.
- · Monitor bend loss and fiber stress
- · Universal optical interface
- · Ruggedized for field deployment
- AC/DC operation
- Custom configurations available (fiber, outputs, wavelengths)

OFM130

- mm Resolution
- · Zero Deadzone
- 85dB Return loss dynamic range
- 1310/1490/1550/1625 nm operation
- Measure optical components, cables and sensors
- · Analyze optical amplifiers
- · Monitor bend loss and fiber stress
- Custom configurations available (fiber, outputs, wavelengths)

CAT. NO. UPC NO. DESCRIPTION

Please consult with a customer service representative for ordering details. (800) 642-2155

SPECIFICATIONS

Fiber Type	OFM1020	OFM130	
Distance			
Range	0-20 km	(65,000 ft.)	
Accuracy	0.02% +	- 2.5cm (1")	
Single Point Resolution		n (0.2")	
Two Point Resolution	10 0	cm (4")	
Deadzone			
Event	12 cm t	typical (5")	
Attenuation	38 cm t	ypical (15")	
Return Loss			
Dynamic Range	9	0dB	
Accuracy	±1	1.0dB	
Insertion loss, fresnel			
Dynamic Range	4	OdB	
Accuracy	±().3dB	
Insertion loss, rayleigh			
Dynamic Range	2	20dB	
Accuracy	±0.	±0.02 dB	
Wavelength			
Accuracy	40	0 nm	
Spectral Width	20	0 nm	
Mechanical			
Size	36 cm x 48 cm x 20 cm (14.2"x18.9"x7.9")	35 cm x 39 cm x 20 cm (13.8"x15.3"x7.9")	
Weight	11 kg (24 lb.)	9.5 kg (21 lb.)	
Power			
AC	110/220\	V, 60/400Hz	
DC	24V	n/a	

Fiber Optic Instrument Adapters – SOC and UCI

- Our SOC and UCI adapters provide direct connectivity for Tempo fiberTOOLS® to a wide range of industry-standard fiber optic connectors
- Adapter design ensures maximum accuracy and repeatability when performing critical measurements on fiber optic systems
- · Easy to clean and use
- Single-mode and multimode compatible

- SOC adapters are compatible with both PC and Angled APC physical contact interfaces
- · UCI adapters feature durable phosphor bronze alignment sleeve
- SOC (Snap-On Connector) adapter is used on all power meters and 250 "B" series LED Sources
- UCI (Universal Connector Interface) adapter is used on all 250/260
 "A" Series Sources and 330 Series Variable Optical Attenuators

Fiber Optic Instrument Adapters - SOC and UCI

CONNECTOR TYPE	SOC ADAPTER			UCI ADAPTER		
DESCRIPTION		CAT. NO.	UPC NO.		CAT. NO.	UPC NO.
1.25 mm Quick-Connect Universal Adapter (LC, MU, etc.)		T1026	60588	Use Hybri	d Cable Only *	
2.5 mm SOC Quick-Connect Adapter (E2000, FC, SC, ST, etc.)		T1025	60587		AU-250	60703
E-2000		T10E2	60599		AE2-10	60698
FC		T1020	60576		APC-108	60572
HMS-10/HP		T1040	60590		AHP-10	60699
LC		T10LC	60600	Use Hybrid Ca	able * or FoPro®	_x
MIL-T-29504/4 & /5 Termini		T1038	60589	Use Hybrid Ca	able * or FoPro®	_x
MT-RJ		T13A2	60605	Use Hybri	d Cable Only *	
SC		T1062	60575		ASC-108	60574
SMA 905/906		T1087	60596		ASM-90	60702
ST		T1030	60577		ATS-108	60573
TOSLINK – Simplex		T10TB	60602	Use Hybri	d Cable Only *	
Versatile Link – V/Z PIN		T10ZP	60604	Use Hybri	d Cable Only*	

^{*} FoPro ferrule options include 2.5 mm, 1.57 mm (MIL-style 16AWG optical contacts) and 1.25 mm.



90SOC (60687) SOC adapter tool for easy installation and removal of SOC adapters from instrument interfaces. (Product shown may vary)





LATIN AMERICA

FMFA

PHONE 1 760-510-9539 PHONE +44 (0) 1633 627710

^{*} When using a Hybrid Adapter Cable, the instrument UCI adapter and one end of the Hybrid Adapter Cable should be a commonly available connector type. (i.e. FC, SC or ST)











FIBER OPTIC HAND TOOLS

ProGrip 5-in-1 Fiber Optic Stripper



- · Precision ground stripping cavities for:
 - 2.0 2.4 mm outer jacket
 - 2.0 3.0 mm loose tube
 - 2.8 3.0 mm outer jacket
 - 900 µm buffer insulation
 - 900/125 μm and 250/125 μm buffer/acrylate
- · Factory calibrated

CAT. NO.	DESCRIPTION
PA1171	ProGrip 5-in-1 Fiber Optic Stripper

ProGrip 3-in-1 Fiber Optic Stripper



- Precision ground stripping cavities for:
 - 2.0 mm outer jacket
 - 900 µm buffer insulation
 - 250 µm buffer/acrylate
- · Factory calibrated

CAT. NO.	DESCRIPTION
PA1177	ProGrip 3-in-1 Fiber Optic Stripper

Economy Kevlar® Cutter



- Cut protective Kevlar strands in fiber optic cable
- Hard-chromed serrated edges to easily cut through Kevlar
- · Comfortable handles with large finger openings
- 7.75" (197 mm) long

CAT. NO.	DESCRIPTION	WEIGHT
PA1511	Economy Kevlar Cutter	2 oz
Kevlar is a registered	f trademark of E.I. Dupont, Inc.	

Economy Fiber Optic Stripper



- · Pre-calibrated and factory set to ensure precision
- · Bright orange rubber dipped handles
- · Lock closure for safety and transport
- Tool is for stripping 2.0-3.0 mm Fiber Optic cable, micron-cladded core
- 5" (127 mm) long

SPECIFICATIONS

Weight Length	3 oz. (86 g) 5" (127 mm)	
CAT. NO.	DESCRIPTION	WEIGHT
CAT. NO. PA1162	DESCRIPTION Economy Fiber Optic Stripper	WEIGHT 3 oz

NORTH AMERICA PHONE 1 800-642-2155

LATIN AMERICA PHONE 1 760-510-9539 PHONE +44 (0) 1633 627710

EMEA

www.greenlee.com

Pocket Cable Stripper



- Specifically designed for stripping power and telecommunications cables from 3/4" to 1-1/2" in diameter (19 mm to 40 mm)
- Strips solid conductor, stranded conductor and multiple conductor cables
- · Easy blade depth adjustment
- Blade rotates for circular, longitudinal and spiral cuts.

	CAT. NO.	UPC NO.	DESCRIPTION
	1903	12679	Cable Stripping Tool
R	13544	13544	Replacement Blade (2 per package)
R	13545	13545	Replacement Small Hook
R	13546	13546	Replacement Large Hook

Fiber Optic Scribe



- · Pen-type scribe with screw-in non-reversible carbide tip
- · Wedge shaped tip
- Pocket-clip
- · Stainless steel barrel
- 5.25" (197 mm)

CAT. NO.	DESCRIPTION	WEIGHT
PA1922-1	Fiber Optic Scribe	2 oz

Fiber Optic Polishing Pucks



- · Manufactured from aluminum with tungsten coating
- Cleaner than conventional plastic pucks because less debris left behind
- Double the lifetime of conventional plastic pucks
- Length: 7.75" (197 mm)

CAT. NO.	DESCRIPTION	WEIGHT
PA1920-1	SC, ST, FC Polishing Puck	2 oz
PA1926-1	LC Polishing Puck	2 oz











FIBER OPTIC KITS

Ultimate Fiber Tool Kit



This Ultimate Kit contains all the slitters, strippers, and Kevlar® cutters you will need to start your fiber optic terminations. Also included is the premium 1600 Series Crimper with three interchangeable dies. The Ultimate Tool Bag also has plenty of room for you to add your consumables

CAT. NO.	DESCRIPTION	WEIGHT
PA4924	Ultimate Fiber Tool Kit	5.65 lbs

ULTIMATE FIBER TOOL KIT INCLUDES

	OLI IMATE I IDEN TOOL KIT INOLODES		
R	PA1511	Kevlar® Cutter	
R	PA1171	ProGrip 5-in-1 Fiber Optic Stripper	
R	PA1162	Economy Fiber Optic Stripper	
R	PA1161	Adjustable Jacket Stripper	
R	PA1820	AM 25 Slitter	
R	PA1821	AM 35 Slitter	
R	PA1258	LC CST- Mini Stripper	
R	PA1600	1600 Series Crimp Frame	
R	PA2044	STII Type Die Set	
R	PA2664	SMA/SMB/FC/BICONIC Die Set	
R	PA1922-1	Fiber Optic Scribe	
R	PA1920-1	SC/ST/FC Polishing Puck	
R	PA1926-1	LC Polishing Puck	
	N/A	Plano® Tackle Box	
R	PA4923	Ultimate Tool Bag	

Kevlar is a registered trademark of E.I. Dupont, Inc.

FiberReady Tool Kit



This kit contains an assortment of cable sliters, strippers and Kevlar® cutters to prep fiber optic cable along with our 1600 Series premium crimper with interchangeable dies

CAT. NO.	DESCRIPTION	WEIGHT
PA906001	FiberReady Tool Kit	3.1 lbs

FIRERREADY TOOL KIT INCLUDES

	FIDERREADT TOOL KIT INCLUDES		
R	PA1511	Kevlar® Cutter	
R	PA1171	ProGrip 5-in-1 Fiber Optic Stripper	
R	PA1822	Universal Cable Stripper	
R	PA1600	1600 Series Crimp Frame	
R	PA2044	STII Type Die Set	
R	PA2664	SMA/SMB/FC/BICONIC Die Set	
	N/A	Zippered Portfolio Case with Handles	

Kevlar is a registered trademark of E.I. Dupont, Inc.

NORTH AMERICA PHONE 1 800-642-2155

LATIN AMERICA

EMEA

PHONE 1 760-510-9539 PHONE +44 (0) 1633 627710

www.greenlee.com

COMMUNICATIONS KITS

GripPack Quick-Release Tool Holster





- · Easy-on, easy off with new quick-release belt clip
- Belt clip swivels so the holster moves with you and the tools stay out of your way
- Form fitted PVC material ensures that tools don't fall out even if you drop your kit or they are upside down
- Molded specifically to hold the following Greenlee Communications Tools:
 Data SureStrip® UTP/STP & flat satin phone cutter/stripper, Datacomm scissors with serrated blades & ergonomic handles, Punchdown tool either the ergonomic SurePunch Pro or the original SurePunch PDT®, Mini-MagLite® or SurePunch Pro detachable LED, and a Sharpie® marker

CAT. NO.	DESCRIPTION
PA4940	GripPack Quick-Release Tool Holster
PA4941	GripPack SurePunch <i>Pro</i> Technician's Kit
PA4942	GripPack SurePunch <i>Pro</i> Installer's Kit
PA4943	GripPack SurePunch Technician's Kit
PA4946	GripPack UTP Essentials
PA4940-31	Replacement Belt Clip

Grip Pack Kits



DESCRIPTION	MODEL	PA4941	PA4942	PA4943	PA4946
GripPack Tool Holster	PA4940	1	1	1	
Data SureStrip® UTP/STP & flat satin cutter/stripper	PA1116	✓	✓	✓	✓
Reversible 110/66 blade	PA4571	✓	✓	✓	✓
SurePunch Pro PDT punchdown tool handle	PA3589	✓	✓		
SurePunch PDT® punchdown tool handle	PA3570			✓	✓
SurePunch Pro detachable LED light & batteries	PA4599	✓	✓		
MagLite® with 2 AA batteries	N/A	✓		✓	
Black Sharpie® pen	N/A	✓		✓	

Pro COAX Tool Kit



Designed for the professional CATV cable installer. Offers the convenience in having six essential tools needed for coaxial repair and installation with a unique Grip Pack Pouch

CAT. NO.	UPS NO.	DESCRIPTION
46601	01292	Pro COAX Tool Kit

46601 PRO COAX TOOL KIT INCLUDES

R	0251-08D	8" Diagonal Cutting Pliers, Dipped Grip
R	45591	RG59/6/6Q, RG7/11 Coaxial Cable Stripper
R	PA70020	RG59/6/6Q, RG7/11 Coaxial Cable Crimper
R	0153-42C	6-in-1 Multi-Tool (Screwdriver/Nut Driver Tool)
R	0354-14	Combo Ratcheting Closed and Open Ended 7/16" Wrench
R	FL2AAAP	LED Water Resistant Penlight
R	PA5000	Custom Grip Pack Pouch with Belt Clip





Ultimate Technician Kit



	CAT. NO.	DESCRIPTION	WEIGHT
	PA4932	Ultimate Technician Kit	7.2 lbs
_		IMATE TECHNICIAN KIT INCLUDES	
R	PA1179	KT8 round cable cutter	
R	PA1116	Data SureStrip® UTP/STP & flat satin cutter/stripper	
R	PA1257	LC-CST CATV "F" coax stripper	
R	PA1923	Untwist tool	
R	PA1927	CATV "F" flaring & attachment tool - RG6/RG6 QS	
R	PA1559	SealTite® Pro compression crimper	
R	PA3589	SurePunch Pro punchdown tool	
R	PA4599	SurePunch Pro detachable LED light	
R	PA4572	110 blade	
R	PA4591	Double 110 blade	
R	PA4573	66 blade	
R	PA4574	BIX blade	
R	PA4575	Krone LSA blade	
R	PA1543	LAN ProNavigator® tester & remote	
R	PA1573	Telephone Test Set & LAN Cable-Check™	
R	PA1902	RJ45 adapter	
R	PA1900	Can wrench	
	N/A	(10) RJ22 handset plugs	
R	PA9520	(10) RJ11/12 plugs, stranded, flat cable	
R	PA9546	(10) RJ45 plugs, Cat5e, solid, round cable	
R	PA9644	(10) CATV "F" RG6/RG6 QS connectors	
R	PA901074	(2) BNC-to-CATV "F" adapters	
R	PA4923	Ultimate Tool Bag	
	N/A	Plano® plastic tackle box	

Ultimate Premise Service Kit



This kit is designed for today's on-the-go LAN professional. It provides all the tools and testers you need to maintain your data, voice and video networks all in our Ultimate Tool Bag that's always ready

CAT. NO.	DESCRIPTION	WEIGHT
PA4933	Ultimate Premise Service Kit	6.1 lbs

PA4932 ULTIMATE PREMISE SERVICE KIT INCLUDES

R	PA1179	KT8 round cable cutter		
R	PA1116	Data SureStrip® UTP/STP & flat satin cutter/stripper		
R	PA1257	LC-CST CATV "F" coax stripper		
R	PA8000	CrimpALL® crimp frame with EZI-CHANGE™ thumb screws		
R	PA3589	SurePunch Pro punchdown tool		
R	PA4572	110 blade		
R	PA4573	66 blade		
R	PA1543	LAN ProNavigator® tester & remote		
R	PA1573	Telephone Test Set & LAN Cable-Check™		
R	PA1902	RJ45 adapter		
R	PA901074	(2) BNC-to-CATV "F" adapters		
R	PA4923	Ultimate Tool Bag		
	N/A	Plano® plastic tackle box		
	Die Sets:			
R	PA2062	Die Sets: RJ11/12 WE/SS-style		
R	PA2687	Die Sets: RJ45 WE/SS-style & RG6/RG6 QS CATV "F"		

NORTH AMERICA PHONE 1 800-642-2155 LATIN AMERICA

EMEA

PHONE 1 760-510-9539 PHONE +44 (0) 1633 627710

www.greenlee.com

Ultimate Coax Compression Tool Kit



This kit is for installing home theaters, HDTV, satellite and digital cable TV systems. It contains everything needed for new home construction or retrofitting sophisticated A/V solutions

CAT. NO.	DESCRIPTION	WEIGHT
PA4939	Ultimate Coax Compression Tool Kit	8.25 lbs

PA4939 ULTIMATE COAX COMPRESSION TOOL PRO KIT INCLUDES

R	PA1821	AM 35 Slitter
R	PA1179	KT8 Cutter
R	PA1119	UTP/Coax Cutter/Stripper
R	PA1280	CST Pro Coax tool
R	PA2280	CST Pro GRN Cassette
R	PA2281	CST Pro OG – Kings & Amphenol BNC
R	PA2282	CST Pro BK - ADC, Amphenol HDTV BNC
R	PA2283	CST Pro BL - CATV "F"
R	PA2284	CST Pro Rollers
R	PA1927	CATV "F" Flaring & Insertion Tool
R	PA1557	SealTite® Pro Compression Crimper
R	PA1907	BNC Extraction Tool
R	PA1908	CATV "F" Extraction Tool
R	PA1594	LAN & A/V Cable-Check™ Tester
	N/A	Plano® Tackle Box
R	PA4923	Ultimate Tool Bag
R	PA9645	(50) SealTite™ CATV "F" - RG59
R	PA9720	(10) SealTite [™] RCA – RGX
R	PA9730	(10) SealTite [™] BNC – RGX
R	PA906002	(30) Connector & Adapter Assortment Pack

Ultimate DataReady® Pro Kit



If you're an installer or technician needing a data cable tool kit solution, this is it. It includes all the tools you need for Cat5, Cat5e and Cat6 installation or maintenance in our rugged Ultimate Tool Bag

CAT. NO.	DESCRIPTION	WEIGHT
PA4934	Ultimate DataReady® Pro Kit	5.15 lbs
PA4932 ULT	IMATE DATAREADY® PRO KIT INCLUDES	

	PA4932 ULT	IMATE DATAREADY® PRO KIT INCLUDES
R	PA1116	Data SureStrip® UTP/STP & flat satin cutter/stripper
R	PA1923	Untwist tool
R	PA8000	CrimpALL® crimp frame with EZI-CHANGE™ thumb screws
R	PA3589	SurePunch Pro punchdown tool
R	PA4599	SurePunch Pro detachable LED light
R	PA4571	110/ 66 blade
R	PA4591	Double 110 blade
R	PA1543	LAN ProNavigator® tester & remote
R	PA4923	Ultimate Tool Bag
N/A Plano® plastic tackle box		
	Die Sets:	
R	PA2061	RJ45 WE/SS-style
R	PA2062	RJ11/12 WE/SS-style
R	PA2063	RJ22 handset
R	PA2064	RJ45 AMP-style
R	PA2067	RJ11 DEC-MMJ













Ultimate Data/Voice Pro Kit



This complete kit is for data and voice installation and maintenance stored in the new versatile Ultimate Tool Bag

CAT. NO.	DESCRIPTION	WEIGHT
PA4935	Ultimate Data/Voice Pro Kit	4.5 lbs

PA4935 ULTIMATE DATA/VOICE PRO KIT INCLUDES

	1 A-1300 OLI	MIATE DATA TOIGE THE INT INCESSES
R	PA1116	Data SureStrip® UTP/STP & flat satin cutter/stripper
R	PA1923	Untwist tool
R	PA1561	All-in-One Phone/Data tool
R	PA3589	SurePunch Pro punchdown tool
R	PA4572	110 blade
R	PA4573	66 blade
R	PA4591	Double 110 blade
R	PA1573	Telephone Test Set & LAN Cable-Check™
R	PA1900	Can wrench
R	PA4923	Ultimate Tool Bag
	N/A	Plano® plastic tackle box

Ultimate Tool Bag



Tools and bits not included

- · Main compartment features removable inner tote and three additional pockets
- Removable inner tote with eight adjustable storage slots keeps smaller tools handy
- · Detachable shoulder strap with three anchor points to carry bag horizontally or vertically
- Deep Velcro pockets holds large tools or test equipment
- Plano® divided tackle box neatly stores dies, blades & connectors and fits into all outer pockets
- · Sturdy bottom prevents bag from flopping over when sitting upright

CAT. NO.	DESCRIPTION	WEIGHT
PA4923	Ultimate Tool Bag with Plano® tackle box	2.2 lbs

NORTH AMERICA PHONE 1 800-642-2155

LATIN AMERICA

EMEA

PHONE 1 760-510-9539 PHONE +44 (0) 1633 627710

SealTite® Pro A/V Kit



The SealTite® Pro A/V kit is all you need to make custom length digital and analog audio and component video cables using compression RCA, BNC and cable TV "F" connectors.

CAT. NO.	DESCRIPTION	WEIGHT
PA4915	SealTite® Pro A/V Kit	46 oz

SEALTITE® PRO A/V KIT INCLUDES

PA1119	Combination UTP/Coax Data SureStrip®
PA1559	SealTite Pro Compression Crimper
	0 1 (1 1 1 (DOA 0 DNO 0

N/A 2 sets of color bands for RCA & BNC Connectors

6 BONUS RG6/RG6 QS Compression Connectors

PA9714	(2) RCA
PA9715	(2) BNC
PA9643	(2) Cable TV "F"

SealTite® Pro Cable TV "F" Kit



Tackle all of your compression crimping jobs with the complete SealTite® Pro Kit. Includes all the tools you need to prepare the cable and terminate any compression connector using RG59, RG6 or RG6 Quad shield cables

CAT. NO.	DESCRIPTION	WEIGHT
PA4910	SealTite® Pro Kit	46 oz

SEALTITE® PRO KIT INCLUDES

R	PA1179	KT8 round cable cutter
R	PA1257	LC CST CATV "F" coax stripper
R	PA1917	RG6/RG6 Quad shield flaring tool
R	PA1559	SealTite® Pro compression crimper

PA1559 SealTite® Pro compression crimper
N/A RG6/RG6 Quad SealTite® connectors (10)









CoaxReady™ Compression Tool Kit



Adding to our CoaxReady[™] solutions, this kit has everything you will need to terminate any manufacturers' cable TV "F", RCA or BNC compression connectors using RG6, RG6 Quad or RG59 cable sizes

- 12 piece kit
- Includes zippered Cordura® portfolio case

CAT. NO.	DESCRIPTION	WEIGHT
PA906003	CoaxReady [™] Compression Tool Kit	3.5 lbs

COAXREADY™ COMPRESSION TOOL KIT INCLUDES

R	PA1821	AM 35 Slitter
R	PA1179	KT8 Cutter
R	PA1119	Data & AVV UTP & Coax Cutter/Stripper
R	PA1280	CST Pro Coax tool
R	PA2280	CST Pro GRN 3-Level Strip Blade Cartridge
R	PA2283	CST Pro OG 3-Level Strip Blade Cartridge
R	PA2282	CST Pro BK 3-Level Strip Blade Cartridge
R	PA2284	CST Pro Rollers
R	PA1927	CATV "F" Flaring & Insertion Tool
	N/A	Zippered Cordura® Portfolio Case

CoaxReady™ Deluxe Kit



Perfect for LAN/Ethernet or video & CATV installation. For a wide variety of coaxial connectors including mini-coax and HDTV applications, CoaxReady™ Deluxe combines our most popular tools for a complete coax solution in a handy zipper case

· Kit also includes terminators and adapters

CAT. NO.	DESCRIPTION	WEIGHT
PA901081	CoaxReady™ Deluxe Kit	3 lbs

COAXREADY™ DELUXE KIT INCLUDES

	OUANILADI	DELOXE KIT INCCODES
R	PA1179	KT8 round cable cutter
R	PA1255	LC CST-58/59 coax stripper
R	PA1302	1300 crimp tool frame with EZI-CHANGE™ thumb screws
	DIE SETS:	
R	PA2034	BNC/TNC - RG58/59/62AU
R	PA2649	BNC/TNC - CATV "F" RG59/6/Belden 8281/1694A and 1505A
R	PA2653	SMA/SMB/Mini 59 BNC & TNC/Mini-UHF

CoaxReady™ Kit



With this kit a technician is set to tackle most coaxial cabling challenges Perfect for the LAN/Ethernet or video installation installer. For a wide variety of coaxial connectors including mini-coax applications, CoaxReady™ combines our most popular tools with the new LC CST coax stripper in a handy zippered case

CAT. NO.	DESCRIPTION	WEIGHT
PA901054	CoaxReady™ Kit	2.5 lbs

COAXREADY™ KIT INCLUDES

R	PA1179	KT8 round cable cutter
R	PA1255	LC CST-58/59 coax stripper
R	PA1302	1300 crimp tool frame with EZI-CHANGE™ thumb screws
	DIE SETS:	
R	PA2034	BNC/TNC - RG58/59/62AU
R	PA2075	BNC/TNC - RG58/59/62AU RG6 Teflon/Plenum
R	PA2653	SMA/SMB/Mini 59 BNC & TNC/Mini-UHF

345

Teflon® is a registered trademark of Dupont

NORTH AMERICA LATIN AMERICA EMEA

Telco Technician Tool Kit



	CAT. NO.	DESCRIPTION	WEIGHT
	PA4938	Telco Technician Kit	7.6 lbs
	BROADCAST	TREADY® PRO KIT INCLUDES	
R	PA1116	Data SureStrip® UTP/STP Cutter/Stripper	
R	PA1933	Datacomm Scissors	
R R	PA3570	SurePunch Pro Punchdown Tool	
R	PA4571	110/66 blade	
R	PA4599	SurePunch Pro Detachable LED Light	
	N/A	Mini-MagLite®	
	N/A	Sharpie® Black Marker	
R	PA4940	GripPack Quick Release PDT Holster	
R	PA1561	All-in-One Phone/Data Crimp Tool	
R	PA9655	(50) RJ45 Cat5e Modular Plugs	
	PA1902	RJ45 Adapter	
R	PA1903	RJ11 Adapter	
R	PA1573	Tone Probe Plus Cable-Check™	
R	TM500	Butt Set	
	N/A	Plano® Tackle Box	
R	PA4923	Ultimate Tool Bag	

BroadcastReady® Kit



The BroadcastReady $^{\text{\tiny M}}$ Kit includes professional tools for cutting, stripping, crimping and testing coaxial cable connections for HDTV, video and RF communications. Protected by a padded, zipper case. Also includes a screwdriver to change out die sets

CAT. NO.	DESCRIPTION	WEIGHT
PA901083	BroadcastReady® Kit	3 lbs

BROADCASTREADY® PRO KIT INCLUDES

R	PA1179	KT8 round cable cutter
R	PA1280	CST Pro Coax tool
R	PA2280	CST Pro GRN – common connectors
R	PA2281	CST Pro OG - Kings & Amphenol 3-piece
R	PA2282	CST Pro BK – ADC, Amphenol HDTV
	N/A	Screwdriver to change dies
R	PA1543	LAN ProNavigator® tester & remote
R	PA1600	1600 Series crimp frame









DataComm Pro Starter Kit Max



This kit is also a starter kit for datacomm professionals

- 66 piece kit
- Includes the complete solution for cutting, crimping, and terminating
- All the tools included come in a compact zipper case

CAT. NO.	DESCRIPTION	WEIGHT
PA4908	DataComm Pro Starter Kit	1.8 lbs

DATACOMM PRO STARTER KIT INCLUDES

R	PA1116	Data SureStrip® UTP/STP Cutter/Stripper
R	PA3570	SurePunch Pro Punchdown Tool
R	PA4528	110 Reversible blade
R	PA1561	All-in-One Phone/Data Crimp Tool
R	PA9520	(10) RJ45 Cat5e Modular Plugs
	N/A	Compact Zipper Case

DataReady™ Pro Kit



A complete data cable installation kit providing everything to support the installer using commonly-available connectors, and punchdown termination blocks. All tools contained in a professional-quality, soft-sided zipper case with heavy-duty wrist strap

CAT. NO.	DESCRIPTION	WEIGHT
PA901378	DataReady [™] PRO Kit	4 lbs
PA9013781	DataReady™ PRO Kit - Krone*	4 lbs

DATAREADY™ PRO KITS INCLUDE

R	PA1116	Data SureStrip® UTP/STP & flat satin cutter/stripper
R	PA1923	Untwist Tool
R	PA3589	SurePunch Pro punchdown tool
R	PA4599	SurePunch Pro detachable LED light
R	PA4591	Double 110 blade
R	PA4571	110/ 66 blade**
R	PA1543	LAN ProNavigator® UTP/STP continuity tester & remote
R	PA8000	CrimpALL® crimp frame with EZI-CHANGE™ thumb screws
	DIE SETS:	
R	PA2061	RJ45 WE/SS-style
R	PA2062	RJ11/12 WE/SS-style
R	PA2063	RJ22 handset
R	PA2064	DRJ45 AMP-style
R	PA2067	RJ11 DEC-MMJ
	* Additional 110	blade included in PA9013781 Kit

- ** Replaced with Krone blade PA4575 (only with PA9013781 Kit)

DataReady™ Kit



The complete Category 5 datacomm tool set in a handy zipper case. Everything needed for a CAT-5 installation except the cable

CAT. NO.	DESCRIPTION	WEIGHT
PA901053	DataReady [™] Kit	3 lbs
PA9010531	DataReady™ Kit - AMP/Krone*†	3 lbs

DATEREADY™ KITS INCLUDE

R	PA1116	Data SureStrip® UTP/STP & flat satin cutter/stripper
R	PA1561	All-in-One Phone/Data tool*
R	PA3570	SurePunch Impact Punchdown Tool
R	PA4571	110/ 66 blade**
R	PA1576	Data Link/ID and Cable-Check™Tester
	N/A	(20) RJ45 plugs, Cat5e, solid/stranded; flat/round cable
	N/A	Zipper Case with Carrying Strap

^{*} WE/SS - style replaced with AMP - style #1557

Premise Service Kit



Our biggest data, voice, and coaxial LAN installation kit provides everything for twisted pair and coaxial cable installation. All tools contained in a professional blow-mold case complete with form-fitting foam

CAT. NO.	DESCRIPTION	WEIGHT
PA901039	Premise Service Kit	7.6 lbs
PA9010391	Premise Service Kit - AMP/Krone*	7.6 lbs

PREMISE SERVICE KITS INCLUDE

R	PA1179	KT8 round cable cutter	
R	PA1257	LC-CST CATV "F" coax stripper*	
R	PA1116	Data SureStrip® UTP/STP & flat satin cutter/stripper	
R	PA8000	CrimpALL® crimp frame with EZI-CHANGE™ thumb screws	
R	PA3589	SurePunch Pro punchdown tool	
R	PA4599	SurePunch Pro detachable LED light	
R	PA4573	66 blade***	
R	PA1543	LAN ProNavigator® UTP/STP continuity tester & remote	
R	PA1573	Telephone Test Set & LAN Cable-Check™	
R	PA1902	RJ45 8-way adapter	
	DIE SETS:		
R	PA2062	RJ11/12 WE/SS-style**	
R	PA2687	RJ45 WE/SS-style & RG6/RG6 QS CATV "F"**	

^{*} Replaced with LC CST-58/59 coax stripper PA1255

^{**} Contains 110 & Krone blades PA4575 (only with PA9010531 Kit)

^{† 68} spring- compression blades precisely adjust to the insulation.

^{**} Replaced with RJ45 AMP-style & RG58/59 BNC/TNC dies PA2034, PA2064, PA2065

^{***} Replaced with BIX or Krone blade #PA4575 (only with PA9010391 Kit)











Network Tool Bundle



This new bundle provides the perfect solution for the do-ityourselfers that want to use professional tools or for small contractors just starting out installing networks. It includes everything you need but the cable to get the job done

CAT. NO.	DESCRIPTION	WEIGHT	
PA4909	Network Tool Bundle	18.4 oz	

PA4909 NETWORK TOOL BUNDLE INCLUDES

R	PA1116	Data SureStrip® UTP/STP & flat satin cutter/stripper
R	PA1561	All-in-One Phone & Data Tool
R	PA3580	Non-impact 110 punchdown
R	PA9546	10, RJ45 Cat5e plugs
R	PA9520	10, RJ11 plugs

NORTH AMERICA LATIN AMERICA EMEA
PHONE 1 800-642-2155 PHONE 1 760-510-9539 PHONE +44 (0) 1633 627710

Computer Service Kit



- · 3.6V cordless screwdriver, battery & charger
- · ESD wrist strap
- 30-watt soldering iron
- Desolderer & soldering aid with pick & scraper/cutter tip
- Needle nose pliers (2)
- · Angled-head lead cutter
- Insulated tweezers
- · Component gripper & IC extractor
- 10-piece driver socket set
- 24-piece driver bit set: Torx, Hex, Phillips, Pozidrive, Slotted, and Square-Head
- · Socket adapter/extender & socket bit holder/extender

CAT. NO.	DESCRIPTION	WEIGHT
PA4370	Computer service kit	4.5 lbs

Cordless Screwdriver & Socket Set



- Adjustable torque up to 21.7in-lbs (2.4 N-m)
- Includes 3.6V rechargeable battery
- AC adapter/battery charger & bit holder included
- Forward/reverse direction
- One-hand operation
- · Handle swings easily from pistol to rod form
- Includes 14-piece socket set: 6-12 mm; 3/16"-1/2"
- Includes 26-piece driver bits: 3 slotted, 5 Torx, 3 Phillips, 3 Robertson, 12 hex
- Accepts 1/4" bits

SPECIFICATIONS

Weight	1.38 lbs. (.63 kg)
Length	9.52" (242 mm)
Power Requirements	3.6V NiCd battery
Battery Life	Approx. 600 cycles
Charging Time	3-6 hours
AC adapter input	120VAC 50-60Hz
No-load Speed	170 rpm
Motor	3.6VDC
Max. torque	21.7 in-lbs. (2.4 N-m)

Not for use on precision torque screw requirements.

	CAT. NO.	DESCRIPTION
	PA4336	Cordless screwdriver & socket set
R	PA6000	Replacement battery
	PA6001	Battery charger









Voice and Category 5 Data Termination Kit



- Includes the tools and connectors necessary for installing a voice and data network
- Durable Cordura® Plus zipper case protects and organizes tools and includes a see-through pouch for storing connectors
- · Outside pockets provide convenient storage of instruction manuals or worksite documents

CAT. NO.	UPC NO.	DESCRIPTION	
45469	45469	Voice and Category 5 Data Termination Kit	
Kit Includes	s:		
45482	45482	Cable Cutter	
45579	45579	Kwik Stripper® Twisted Pair Stripper	
46023	46023	Punchdown Tool with 110 Blade	
46022	46022	66 Style Punchdown Blade	
45575	45575	Telephone Ratchet Crimper for 4-, 6- and 8- Position Modular Plugs	
45479	45479	Zipper Case	

Category 5 Data Termination and Test Kit



- · Includes the tools, connectors and testers necessary for installing a Cat 5 data network
- Durable Cordura® Plus zipper case protects and organizes tools and includes a see-through pouch for storing connectors
- · Outside pockets provide convenient storage of instruction manuals or worksite documents

CAT. NO.	UPC NO.	DESCRIPTION	
45470	45470	Category 5 Data Termination and Test Kit	
Kit Includes	S:		
45482	45482	Cable Cutter	
45579	45579	Kwik Stripper® Twisted Pair Stripper	
46023	46023	Punchdown Tool with 110 Blade	
45575	45575	Telephone Ratchet Crimper for 4-, 6- and 8- Position	
		Modular Plugs	
468T	60379	Modular Cable Tester Transmitter with Tone	
		Generator	
468R	60380	Modular Cable Tester Receiver	
45485	45485	Zipper Case	

NORTH AMERICA PHONE 1 800-642-2155

LATIN AMERICA

EMEA

PHONE 1 760-510-9539 PHONE +44 (0) 1633 627710

HAND TOOLS Telecom Splice Crimpers



- Side cutter for AWG 19-26 copper
- · Non-slip grips for precision control
- · Limited lifetime warranty
- · Crimp capacity
 - UR: AWG 19-26
 - UY: AWG 22-26
 - UG: AWG 19-26

PA1180 only

- · Stripping cavity for AWG 22 wire
- Needle-nose with knurled surface for gripping, wrapping and looping

CAT. NO.	DESCRIPTION
PA1180	4-in-1 Telecom Splice Crimper
PA1178	Telecom Splice Crimper

Round Cable Cutters



- · Cuts solid or stranded cable up to AWG 6
- · Precise and effortless cuts
- · Round cutting form won't deform cables
- Ideal for UTP and Coax, RG58, RG59 and RG6/6Q; RG7 and RG11 with PA1175
- · Limited lifetime warranty

CAT. NO.	DESCRIPTION
PA1175	Contour Round Cable Cutter
PA1179	Dual-Contour Round Cable Cutter

Cable Cutter, 8 AWG



- Designed to cut solid, stranded wire up to 8 AWG (10 mm²) and multi-conductor cable up to 1/2" (12.7 mm) in diameter
- · Curved cutting blades ensure an easy cut
- · Economically priced
- · Cushioned-grip handle for comfortable use
- · Heat-treated for long life
- Stamped and precision ground from high-carbon tool steel
- Return spring
- Locking latch
- · Rust-resistant black oxide finish

CAT. NO.	UPC NO.	DESCRIPTION	
45482	45482	Cable Cutter	









Cable Splicer's Knife and Splicer's Snips



- Cuts cable, telephone wire and strips insulation
- · Tough, tempered steel knife blade holds its edge longer
- · Full-sized knife handle provides greater comfort
- · Knife has a short, coping-type blade made of the finest cutlery steel
- Scissors have an upper blade with two stripping notches to strip most insulations from 19-24 AWG.

CAT. NO.	UPC NO.	DESCRIPTION
PT-K01A	12997	Scissors and Knife Kit in Pouch

DataComm Snips, Electrician's Snips



- Cuts, strips and trims data and phone cables
- Ergonomic design nests in hand for comfort and added cutting power
- One fully serrated blade for clean cuts
- "V" stripping notches for 19 and 23 AWG wire
- Manufactured from high-carbon steel, chrome over nickel plate

CAT. NO.	UPC NO.	DESCRIPTION
PT-T03	89195	Snips

Pro Stainless Steel Wire Strippers / Cutters / Crimpers



1955-SS

- · Cutlery grade stainless steel prevents wear and corrosion to provide 5X longer life
- Pliers grab, form and bend wires
- · Precision ground strippers engineered for clean, easy insulation removal
- · Bolt Threaders clean threads after shearing
- · Comfort Grips are double molded, lightweight and easy to grab
- · Professional, multi-function tool includes a crimper, looper, non-obstructive lock mechanism, spring return, and high grade shears
- · Note: this is not an insulated tool
- Lifetime warranty

CAT. NO.	UPC NO.	DESCRIPTION	SOLID S	Stranded Strip	BOLT Shear	CRIMP
1950-SS	02241	Pro Stainless Wire Stripper / Cutter / Crimper	10-18	12-20	6-32, 8-32	16-10
1955-SS	01361	Pro Stainless Wire Stripper / Cutter / Crimper (Curve)	10-18	12-20	6-32, 8-33	16-10
1956-SS	02242	Pro Stainless Wire Stripper / Cutter / Crimper (Curve)	6-14	8-16	6-32, 8-34	16-10

NORTH AMERICA PHONE 1 800-642-2155

LATIN AMERICA

FMFA

PHONE 1 760-510-9539 PHONE +44 (0) 1633 627710

GripP-Strippers 10 & 20



- Head of tool and handles designed at optimum 22° angle to prevent awkward wrist bends
- Precision grould blades ensure consistent stripping and cutting
- Features screw cutter and wire loops embedded in frames
- · Built-in safety lock
- Gripping jaws on front of tool for pulling wire
- · PA1117 will work on Romex household cable
- · Note: This is not an insulated tool

		CA	AP (AWG)
CAT. NO.	DESCRIPTION	SOLID	STRANDED
PA1117	GripP 10 cutter/stripper	10-22	12-24
PA1118	GripP 20 cutter/stripper	20-30	22-32
PA1123	Wire Stipper Bundle, includes both PA1117 and PA1118		

Do not use on live circuits.



- Strips heavy-duty and industrial insulations including THHN & THHW
- Strips standard insulations including PVC, rubber and silicone.
- Provides nick-free stripping of insulation with no damage to conductors
- Built-in cutter provides a smooth, straight cut without distorting the conductor
- Fine adjustment slider on top of tool lets you adjust to the insulation thickness
- Handles designed for comfort and require low hand force
- Not for Teflon or Kapton hard insulations (use part number PA1115P mini-stripax Plus with a Teflon blade for these insulations)
- · Perfect companion for any of our wire ferrule crimpers
- Strippers carry a lifetime warranty; blade warranty is one year for defects only
- · Lifetime limited warranty

	CAT. NO.	DESCRIPTION	WEIGHT
R	PA1113	stripax® Pro 6 (28-10 AWG) (.08-6.0 mm2)	5.5 oz
	PA2113	stripax® Pro 6 replacement stripping blade set	

Do not use on live circuits

† 68 spring- compression blades precisely adjust to the insulation.

Teflon® is a registered trademark of Dupont

Cutter on bottom means less

hand force required

Round stripping blades on Pro 16 cut insulation cleanly











mini-stripax® plus





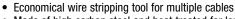
- Strips flexible and solid conductors with PVC, Teflon, silicone and other special insulations
- Strips multiple conductors and thin ribbon-cable conductors simultaneously
- Adjustable wire stop and built-in wire cutter
- 28-18 AWG (0.80-1.0 mm2) PVC blade included
- See replacement blades in next section
- · Limited lifetime warranty

Strips PVC only. Do not use on live circuits. For Teflon, order blades separately see below in mini-stripax plus Replacement Blades Section.

CAT. NO.	DESCRIPTION	WEIGHT
PA1115P	mini-stripax® plus (28-18 AWG)	4 oz

Teflon® is a registered trademark of Dupont

Adjustable Wire Stripper & Cutter



- Made of high carbon steel and heat treated for long life
- Adjustable settings for wire sizes from 30-10 AWG

Do not use on live circuits.





NORTH AMERICA PHONE 1 800-642-2155

LATIN AMERICA PHONE 1 760-510-9539 PHONE +44 (0) 1633 627710

EMEA

Combo UTP/Coax SureStrip®



- Professional all-in-one cutter/stripper for coaxial and twisted pair cables
- Cuts and strips multiple cable types:
 - Coax: RG6, RG6 Quad and RG59
- Twisted Pair (UTP/STP): Cat6, Cat5e and Cat5
- Easy-to-use combination cutter/stripper
- Adjustable stripping blade for UTP/STP; accommodates different insulation thicknesses without damaging conductors
- · Self-regulating cassette blade prevents nicks
- Coax blade cassette is removable to adjust stripping depth of both blades with hex key included (Note: Hex key stores securely in bottom of tool)
- · Contoured finger grips for cutting power

CAT. NO.	DESCRIPTION	WEIGHT
PA1119	Combo UTP/Coax SureStrip®	2.5 oz
PA2119	Coax Blade Cassette	_
PA2120	UTP Cut/Strip Blade	_

Data SureStrip®



- Small, compact tool that cuts and strips multiple cable types:
 - 4-, 6- and 8- conductor flat satin cables
 - 4-, 6- and 8- conductor UTP/STP data cables
 - 25- vpair UTP/STP data and telephone cables
- Multi-conductor round bundled cables with a maximum diameter of .5" (12.7 mm)
- 14-8 AWG (2.5-75mm2) wire
- · Nylon reinforced ABS plastic with stainless steel blade
- · Fully adjustable with simple thumb screw
- · Self-regulating to prevent nicking
- · Contoured finger grips for power cutting

CAT. NO.	DESCRIPTION	WEIGHT
PA1116	Data SureStrip®	2.5 oz







CST vario Stripper



- · Most flexible coax stripping tool on the market
- · Easy to set up and adjust
- · Two- and three-level stripping
- Minimum center-to-center strip length is 0.13" (3.2 mm)
- Maximum total strip length is 0.67" (17 mm)
- Adjustable blade positioning in 0.04" (1 mm) increments
- Lifetime warranty on frame only

*Not recommended for use on LMR or Teflon cables.

	CAT. NO.	DESCRIPTION
	PA3240	CST vario stripper
R	PA3242	Replacement blade holder, blades & allen hex key

Teflon® is a registered trademark of Dupont

CST Strippers



- Fixed blade system that accommodates 0.1"-0.315" (2.5-8.0mm) cable diameters including RG58/59/62AU, RG6, RG6 Quad, RG174, Belden 1505A, 1855A and 8281
- Cam adjustment ensures precise and repeatable hold on cable
- Memory blocks reduce set-up time and are easy to interchange and mark for various applications
- Blades are two-sided for longer use
- No cable jacket distortion during stripping process
- Blade cassettes easy to change
- Lifetime warranty on frame only

	A + -	A + + B
PA1240	Paladin Tools: CST	ONE TO
PA2245	Y-block – inserts into tool to tighten up rollers for smaller cable sizes	

CAT. NO.	DESCRIPTION	COMMON USES
PA1240	CST Green - 3 Level (A=.279, B=.201)	Common 2- & 3-piece
PA2240	Green Blade Cassette only	
PA1243	CST Brown - 3 Level (A=.295, B=.137)	
PA2243	Brown Blade Cassette only	
PA1247	CST Orange - 3 Level (A=.327, B=.146)	Kings, Amphenol 3-piece
PA2247	Orange Blade Cassette only	
PA1248	CST Black - 3 Level (A=.344, B=.094)	ADC, Amphenol HDTV
PA2248	Black Blade Cassette only	
PA1250	CST Frame only	
PA2245	CST Memory Cartridge only	



PA2240

NORTH AMERICA LATIN AMERICA **EMEA** PHONE 1 760-510-9539 PHONE +44 (0) 1633 627710 PHONE 1 800-642-2155

CST Pro Coax Stripper



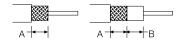






PA2282 3 Level

Blade Adjustment Screws



- New patent-pending coax stripping system for precision & accuracy
- Works with a wide range of cable diameters from .1" .315" (2.5-8.0mm) including: RG58/59/62AU, RG6/6QS, RG174, Belden 1505A, 1855A & 8281 and mini-coax
- Pre-set for standard 2- and 3- level strip lengths
- Coax stripper designed for pros requiring precision, versatility & ease of use.
- Reversible-rollers easily adjust for various cable sizes including mini-coax.
- Dual roller mechanism perfectly centers cable & applies equal pressure to eliminate cable distortion
- · Quick-change pre-set blade cassettes
- Cam adjustment ensures precise hold on cable
- Fixed blade cassettes pre-set for standard 2- and 3- level strip lengths
- Interchangeable blades reduce set-up time
- · Lifetime warranty on frame only

CAT. NO.	DESCRIPTION	COMMON USES
PA1280	CST Pro Green 3-level (A=.279, B=.201)	Common 2- & 3-piece
PA2280	Green Blade Cassette only	
PA1281	CST Pro Orange 3-level (A=.327, B=.146)	Kings, Amphenol RFX 3-piece
PA2281	Orange Blade Cassette only	
PA1282	CST Pro Black 3-level (A=.344, B=.094)	ADC, Kings, Amphenol HDTV, Mini's
PA2282	Black Blade Cassette only	
PA1283	CST Pro Blue 2-level (A=.250)	Standard RG6/6QS & RG59,
		CATV "F", Mini's
PA2283	Blue Blade Cassette only	
PA1285	CST Pro Frame only	
PA2284	CST Pro Rollers only	
	-	

LC CST Strippers



	CAT. NO.	DESCRIPTION
	PA1255	LC CST-58/59 - 2- & 3-Level, Adjustable
	PA1256	LC CST-11 - 2- & 3Level, Adjustable
	PA1257	LC CST CATV "F" - 2-Level
	PA1258	LC CST-Mini
R	PA2263	Replacement Blade

*To adjust strip lengths simply change blade locations in the lower jaw to attain the following: .157" (4 mm), .236" (6 mm), .315" (8 mm), .394" (10 mm) and .472" (12 mm)

Not recommended for use on LMR or Teflon cables.

Teflon® is a registered trademark of Dupont

- · Self-regulating tension
- Adjust cutting depth on each blade for varying cable thicknesses with the included hex key
- Pre-set for common strip lengths
- Blades adjust for strip dimensions other than our standard pre-set units*

•		
SPECIFICATIONS	PRESET STRIP LENGTHS*	CABLE USAGE
LC CST-58/59	0.315" outer jacket 0.157" inner dielectric	RG58, RG59, RG62 AU & RG6
LC CST-11	0.315" outer jacket 0.157" inner dielectric	RG8, RG11 & RG213
LC CST CATV "F"	0.236" outer jacket	RG59, RG6 & RG6 QUAD CATV"F" (preset for RG6 CATV "F")
LC CST-Mini	0.344" outer jacket 0.094" inner dielectric	RG178, RG179, RG188, AT&T 735(A), NT735, Belden 1855A, Belden 8218, RG180, RG187, RG188A, RG405 and more













Kwik Stripper® Twisted Pair Stripper



- No tool is better for trimming the jacket from twisted pair cable without damaging the individual conductors
- · Blade depth adjustment ensures precise cutting depth
- Blade penetration controlled by tension loop
- · Strip length gauge

CAT. NO.	UPC NO.	DESCRIPTION
45579	45579	Kwik Stripper® Twisted Pair Stripper



Typically used for Modular Plug Connectors (See pages 373)

Pro Kwik Stripper® CATV



- Designed for the professional CATV cable installer. Uses reversible stripping cartridges for RG6, RG59, RG11 and RG7 CATV cables that are replaceable
- · No adjustments needed
- Included with the tool, the RG6/RG59 cartridge strips cable jacket and dielectric to 1/4" (6.4 mm)
- Included with the tool, the RG11/RG7 cartridge strips cable jacket and dielectric to 1/4" (6.4 mm)
- · Extra-large finger hole

CAT. NO.	UPC NO.	DESCRIPTION
45591	01174	Pro Kwik Stripper® CATV

NORTH AMERICA PHONE 1 800-642-2155 LATIN AMERICA

EMEA

PHONE 1 760-510-9539 PHONE +44 (0) 1633 627710

AM 25 Slitter





- Strips and slits 0.18" to 1.0" (4.5-25mm) diameter Round Cables
- · Adjustable cutting depth
- · Swivel blade for circular, longitudinal and spiral cuts
- · Spare blade in handle
- · Cable holding clip with integrated edge for removing slit insulation
- · Laser-trimmed, stainless-steel blade for long use
- · Slits PVC, Teflon and THHN
- · Perfect for armored cable

	CAT. NO.	DESCRIPTION
	PA1820	AM 25
R	PA2109	Replacement blade

NOTE: Do not use on live circuits. Not for polyethylene, polypropylene or XLP insulations
Teflon® is a registered trademark of Dupont

AM 35 Slitter





- Strips and slits 1.0" to 1.4" (25-35mm) diameter Round Cables
- Adjustable cutting depth for insulation up to 0.18" (4.5 mm) thick
- · Swivel blade for circular, longitudinal and spiral cuts
- · Spare blade in handle
- Cable holding clip with integrated edge for removing slit insulation
- · Laser-trimmed, stainless-steel blade for long use
- · Slits PVC, Teflon and THHN

	CAT. NO.	DESCRIPTION
	PA1821	AM 35
R	PA2109	Replacement blade

Teflon® is a registered trademark of Dupont

NOTE: Do not use on live circuits. Not for polyethylene, polypropylene or XLP insulations

Universal Slitter





- Strips and slits 0.18" to 1.0" (4.5-25mm) diameter Round Cables
- Precision stripping and slitting of rubber, PVC, nylon and most insulation materials
- · Adjustable depth of cut
- · Swivel blade for circular, longitudinal and spiral cuts
- · Cable is supported during use
- · Cable support arm edge is used to pry off thick insulation
- · Laser-trimmed, stainless-steel blade for long use
- · A perfect tool for mid-point taps
- · Spare blade included

	CAT. NO.	DESCRIPTION
	PA1822	Universal splitter
R	PA2109	Replacement blade

 ${\it NOTE: Do\ not\ use\ on\ live\ circuits.\ Not\ for\ polyethylene,\ polypropylene\ or\ XLP\ insulations}$















Pocket Cable Stripper



- Specifically designed for stripping power and telecommunications cables from 3/4" to 1-1/2" in diameter (19 mm to 40 mm)
- Strips solid conductor, stranded conductor and multiple conductor cables
- Easy blade depth adjustment
- Blade rotates for circular, longitudinal and spiral cuts.

	CAT. NO.	UPC NO.	DESCRIPTION
	1903	12679	Cable Stripping Tool
R	13544	13544	Replacement Blade (2 per package)
R	13545	13545	Replacement Small Hook
R	13546	13546	Replacement Large Hook

Cable TV "F" Flaring & Attachment Tool



- Flares RG59, RG6 and RG6 Quad Cable types
- Works with CATV "F" connectors
- · Save time on cable TV and satellite installations
- Flare the shield braid back from the dielectric without nicking your finger
- Make connections faster and easier with properly prepped cable
- Attachment tool enables you to hold the connector comfortably to insert onto cable

CAT. NO.	DESCRIPTION
PA1927	Cable TV "F" Flaring & Attachment Tool

Coax 3-Way Tool



- · Flares RG6 and RG6 Quad Cable types
- · Flares shield braid back from the dielectric without nicking your fingers
- Attachment tool enables you to hold the connector comfortably to insert connector onto cable
- Extraction tool to assist in coupling connector to port or to assist in uncoupling from port
- · Works with CATV "F" connectors

CAT. NO.	DESCRIPTION
PA1928	Coax 3-Way Tool

NORTH AMERICA LATIN AMERICA
PHONE 1 800-642-2155 PHONE 1 760-510-9539

LATIN AMERICA EMEA
PHONE 1 760-510-9539 PHONE +44 (0) 1633 627710

RG59/RG6/RG6 Quad Flaring Tool



- · Works on RG59 and RG6/6 Quad cable
- · Flares shield away from center dielectric
- · Saves time on CATV and satellite installation

CAT. NO.	DESCRIPTION
PA1917	RG59/6/6QS flaring tool

BNC and CATV "F" Extraction Tools



- · Chrome finish
- · Comfortable driver-style plastic handle
- 1908 CATV "F" is a combination tool. Use the hex socket to easily remove and insert the connectors; Use the threaded end to hold the connector while you insert cable for connectors. Helps to prevent finger injuries

CAT. NO.	DESCRIPTION
PA1908	CATV 8" (203 mm)
PA1907	BNC 8" (203 mm)
PA1916	BNC 12" (305 mm)

SealTite® ProM Coax Crimper



- Crimps weatherproof linear CATV "F", BNC, RCA & right- angle compression-type connectors from all manufacturers
- Works with RG6, RG6 Quad, RG59 & RG62AU coax cables
- Versatile tool accommodates multiple connectors
- The only tool with a single, reversible head eliminating need for adapters.
- No additional parts, attachments or other tools required to change from one crimp style to another
- · Quickly & easily adjust crimp height
- · Once properly set, lock with adjustment lock
- Rated life cycle 30,000 (unloaded)

CAT. NO.	DESCRIPTION
PA1559	SealTite® ProM Coax Crimper













RG59/6Q-7/11 Pro Coax Compression Tool



- Versatile tool crimps RG59, RG6, RG6 Quad , RG 7/11, BNC and RCA **Compression Connectors**
- Cable holder rotates to accommodate different connector sizes
- Adjustable Crimp length accommodates most manufacturers' connectors
- Once adjusted, no additional parts or adapters are needed to change from one crimp style to another

CAT. NO.

DESCRIPTION

PA70020

RG59/6Q-7/11 Pro Coax Compression Tool

SealTite® 59/6 CATV "F" Compression Crimper



- Performs compression crimping of waterproof CATV "F" connectors for RG59 and RG6/RG6 Quad 75 ohm coaxial cables
- Works on Augat/T&B Snap-N-Seal™ connectors, AIM CATV "F" waterproof connectors and Paladin SealTite[™] connectors
- · Fully ratcheting one-cycle crimp function

CAT. NO.

DESCRIPTION

PA901024

SealTite® Crimper

NORTH AMERICA PHONE 1 800-642-2155 LATIN AMERICA

EMEA PHONE 1 760-510-9539 PHONE +44 (0) 1633 627710

SealTite® Cable TV "F" Compression Connectors



Large hex nut for easy installations

- Patented design with 360° cable gripping sleeve
- Solid brass construction with nickel plating to prevent UV degradation

RG6 &	
BCC Ouad	BC6 Ouad

	ทนอย	nuo yuau	nuo yuau
DESCRIPTION	CAT. NO.	CAT. NO.	CAT. NO.
10 Pack Clamshell	PA9642	PA9643	PA9644
20 Pack Clamshell	PA9610	PA9611	PA9612
50 Pack Jar	PA9645	PA9646	PA9647
100 Pack Bulk	N/A	PA9614	PA9615

*Also available in retail jar pack, PA9687.

SealTite® RCA Compression Connectors



• Patented design with 360° cable gripping sleeve

- · Full gold contacts for low signal loss
- Includes slip-on color bands for easy cable identification
- A set of bands includes 4 red, 2 green, 2 blue, 2 yellow and 2 white per ten connectors
- · Constructed from solid brass with nickel plating

	RG59	RG6 & RG6 Quad
DESCRIPTION	CAT. NO.	CAT. NO.
10 Pack Clamshell	PA9720	PA9714
50 Pack Jar	PA9721	PA9716

SealTite® BNC Compression Connectors



- Patented design with 360° cable gripping sleeve
- · Full gold contacts for low signal loss
- Includes slip-on color bands for easy cable identification
- A set of bands includes 4 red, 2 green, 2 blue, 2 yellow and 2 white per ten connectors
- · Constructed from solid brass with nickel plating

		RG6 &
	RG59	RG6 Quad
DESCRIPTION	CAT. NO.	CAT. NO.
10 Pack Clamshell	PA9730	PA9715
50 Pack Jar	PA9731	PA9740

Hex Crimp Cable TV "F" Connectors



- Crimp-on style cable TV "F" connectors
- · All-brass with nickel plating for durability
- · Designed for indoor use

	RG59	RG6	RG6 Quad
DESCRIPTION	CAT. NO.	CAT. NO.	CAT. NO.
10 Pack Clamshell	PA9676	PA9677	PA9678

Twist-On Cable TV "F" Connectors



- Connectors twist onto cable for quick installation
- Sharp threads firmly grip cable for good connections
- EZ-SPIN[™] hex nut for easy installation

	RG59	RG6
DESCRIPTION	CAT. NO.	CAT. NO.
10 Pack Clamshell	PA9694	PA9695





PHONE 1 800-642-2155 PHONE 1 760-510-9539 PHONE +44 (0) 1633 627710







Push-On Cable TV "F" Connectors



- No crimp tool required. Simply strip cable and push connector onto it
- · Special knurled nut offers superior grip for strong connection
- · All brass, nickel-plated for durability and low signal loss
- · For indoor usage only

		RG59	RG6
DES	CRIPTION	CAT. NO.	CAT. NO.
10 P	ack Clamshell	PA9682	PA9683

Other Coaxial Connectors





Connect CATV "F" cables to RCA plugs.

- · Eliminate the need for new cabling
- · Solid brass with nickel plate
- 75 ohm rating

CAT. NO.	DESCRIPTION
PA9719	Adapter, CATV "F" (female) to RCA (male) (Qty. 10)
PA901074	Adapter, CATV "F" (female) to BNC (male) (Qty.1)

Dual Port Ground Block



- · Provides a positive ground connection between two coaxial shields and the ground wire
- · Creates a connection for the dissipation of any unwanted electrical charges
- Solid nickel plated zinc alloy
- High-performance, 360° contact, for up to 3.0 GHz
- Suitable for satellite or cable TV
- UL/CSA approved

CAT. NO.	DESCRIPTION
PA9675	Dual Port Grounding Block

Cable TV "F" Terminators





- · Solid brass body with nickel plating
- 1/2 watt resistor (5% tolerance); 75 ohm

CAT. NO.	DESCRIPTION
PA9686	CATV "F" Terminators (10)

Female Splice Adapter



- · Cable TV "F" female-to-female barrel adapter
- Designed for performance up to 3.0 GHz
- Gold-plated contacts
- 2 pack

CAT. NO.	DESCRIPTION
PA9675	Female Splice Adapter

BNC Coaxial Adapter



· Precision manufactured from machined brass and nickel plated for corrosion resistance

CAT. NO.	DESCRIPTION
45728	BNC Straight Jack to Jack (1)

NORTH AMERICA PHONE 1 800-642-2155 LATIN AMERICA PHONE 1 760-510-9539 PHONE +44 (0) 1633 627710

EMEA

Cable TV Splitters



- Split analog and digital cable TV signals to 2 to 4 outlets
- · HDTV compatible and works with cable modems
- 75 ohm impedence
- 5-1000 MHz bandwith
- · "F"-style female ports

CAT. NO.	DESCRIPTION
PA9688	2-Way Cable TV Splitter
PA9689	3-Way Cable TV Splitter
PA9690	4-Way Cable TV Splitter

Satellite TV Splitters



- · Split satellite and digital signals to multiple outlets
- · Compatible with most digital satellite brands, digital cable TV and HDTV.
- 75 ohm impedence
- 5-2400 MHz bandwith
- · "F"-style female ports

DESCRIPTION
2-Way Satellite TV Splitter
3-Way Satellite TV Splitter
4-Way Satellite TV Splitter

Satellite Diplexer



- Combines signal from satellite dish and UHF/VHF antenna into single coax cable output
- 5-860 MHz antenna and 950-2450 satellite power pass
- . For RG6 or RG6 Quad
- An additional diplexer can be used to split signals again for connection to satellite and antenna ports on receivers
- Diplexed signals can be distributed through an amplifier to send signal to multiple outlets

CAT. NO.		DESCRIPTION
	PA9673	Satellite Diplexer

In-Line Amplifier



- Boost signals to multiple outlets or on long cable runs
- Works with satellite dish or terrestrial antenna installations with over 50' of cable
- Digital TV ready
- 20 dB gain
- DC 12-18V
- 950-2400 MHz maximum bandwidth

CAT. NO.	DESCRIPTION
PA9672	In-Line Amplifier











SurePunch Pro Punchdown Tool



- Terminate cable in single punch including 23 AWG Cat6
- Detachable light with long-life LED specially designed to focus the light on the panel work area
- · Luminous intesity of the LED is 2200 mcd
- Finger grips and non-slip rubber-embedded cushioned handle for comfort
- Multi-use spudger that can be used as a screwdriver or an IDC contact insertion tool
- Hook to feed wires through holes
- Pick to separate bonded twisted-pair cables or to strip insulation and cut wire
- Adjustable HI/LO spring compression for all cable types LO = 27.5 lbs (122 N), HI = 37.5 lbs (167 N)
- Uses twist-and-lock style blades
- Blade storage area in end of handle with comfortable latch cover

CAT. NO.	DESCRIPTION
	Tools with lights
PA3590	SurePunch <i>Pro</i> PDT handle (no blade) and light
PA3584	SurePunch <i>Pro</i> PDT with Double 110 blade and light
PA3587	SurePunch <i>Pro</i> PDT with 110 & 66 reversible cut & punch/punch-only blades and light
PA3588	SurePunch <i>Pro</i> PDT with 1110/66 combination cut-only blade and light
PA3596	SurePunch <i>Pro</i> PDT with 110 reversible cut & punch/punch-only blade and light
PA3598	SurePunch <i>Pro</i> PDT with BIX™ cut-only (scissors type) blade and light
PA3599	SurePunch <i>Pro</i> PDT with Krone® LSA cut-only (scissors type) blade and light
	Tools without lights
PA3589	SurePunch <i>Pro</i> PDT handle (no blade)
PA3585	SurePunch <i>Pro</i> PDT with Double 110 blade
PA3586	SurePunch Pro PDT with 110 & 66 reversible cut &
	punch/punch-only blades
PA3591	SurePunch <i>Pro</i> PDT with 1110/66 combination cut-only blade
PA3592	SurePunch <i>Pro</i> PDT with 110 reversible cut & punch/punch-only blade
PA3593	SurePunch <i>Pro</i> PDT with 66 reversible cut & punch/punch-only blade
PA3595	SurePunch Pro PDT with Krone® LSA cut-only (scissors type) blade
PA4599	SurePunch <i>Pro</i> PDT detachable light and batteries

NORTH AMERICA LATIN AMERICA EMEA
PHONE 1 800-642-2155 PHONE 1 760-510-9539 PHONE +44 (0) 1633 627710

SurePunch Punchdown Tools



- · Cushion grip, molded to the shape of your hand, for comfort and a sure, non-slip hold
- Increased HI/LO impact force to meet demands of new cable types and AWG sizes: L0= 30 lbs (133 N), HI= 40 lbs (178 N)
- For 28-22 AWG (0.08 0.34 mm2), solid or stranded wire
- · Uses twist-and-lock style blades
- · Cushioned heel for comfort in the palm of your hand
- · New latch cover blade storage area in end of handle
- · Lanyard holes in end

	CAT. NO.	DESCRIPTION
	PA3570	SurePunch PDT® handle (no blade)
	PA3571	SurePunch PDT® with 110/66 combination cut-only blade
	PA3572	SurePunch PDT® with 110 reversible cut & punch/punch-only blade
	PA3573	SurePunch PDT® with 66 reversible cut & punch/punch-only blade
	PA3574	SurePunch PDT® with BIX™ cut-only (scissors type) blade
	PA3575	SurePunch PDT® with Krone®: SA (scissors type) blade
	PA3576	SurePunch PDT® with Double - 110 blade
	PA3579	SurePunch PDT® with both 110 and 66 reversible cut &
		punch/punch-only blades
R	PA4571	SurePunch 110/66 combination cut-only blade
R	PA4572	SurePunch 110 reversible blade
R	PA4573	SurePunch 66 reversible blade
R	PA4574	SurePunch BIX™ cut-only blade
R	PA4575	SurePunch Krone® LSA cut-only blade
R	PA4591	SurePunch Double - 110 blade
	PA6514	Telephone Unwrap Bit

Impact Punchdown Tools







- For 28-24 AWG Solid or Stranded conductor
- · Standard impact compression design
- · Adjustable HI/LO settings for compression force
- Impact force: HI = 35 lbs. (110 N), L0 = 25 lbs. (155 N)
- · Reversible clip-in blades (except BIX & Krone)
- Punches down with or without cut function (except BIX & Krone) • Spare blade stores in handle of tool (except BIX & Krone)
- · Impact handle and blades available separately
- · Leather holster available to attach to belt

	CAT. NO.	DESCRIPTION
	PA3526	Impact punchdown (tool handle only)
	PA3527	Impact punchdown w/66 blade
	PA3528	Impact punchdown w/110 blade
R	PA4527	Replacement 66 blade
R	PA4528	Replacement 110 blade
R	PA4531	Replacement Krone®-type blade









Punchdown Tool



- · Inserts wire for a corrosion-resistant termination and trims off excess wire
- Terminates 66, 110, BIX and Krone cross-connect and wall jacks
- Spring-loaded for fast, low-effort wire seating and termination
- Internal impact mechanism eliminates jamming for longer, trouble-free service life
- Adjustable low and high-impact force settings
- Bayonet-style blade locking mechanism
- Neoprene pad for shock absorption
- Spare blade storage in the handle
- Color-coded yellow on the cut side of tool

CAT. NO.	UPC NO.	DESCRIPTION
46020	46020	Punchdown Tool Only
46021	46021	Punchdown Tool w/66 Blade
46023	46023	Punchdown Tool w/110 Blade
46022	46022	66 Style Blade
46024	46024	110 Style Blade
46025	46025	BIX Style Blade

ProPunch™ 110 Multi-pair Punchdown



Terminates and cuts up to five pairs of data/voice cable at the same time! We designed it to perform over 30,000 cycle punches and to terminate most 23 AWG cable pairs in one punch! This tool delivers more than one and a half times the force of other multi-punchdown tools on the market today. The rugged "no-slip" handle fits comfortably in your hand with the handle end contoured to the heel of your hand

- · Fewer punches saves time
- Smooth operation and rugged, comfortable handle absorbs punch recoil
- Terminates 28-22 AWG (.08 .34 mm2) solid or stranded wires with single insulation
- Cut and punch blade cassette or switch blades for punch only
- · Designed to work with 23 AWG CAT 6 cable

	CAT. NO.	DESCRIPTION
	PA3560	ProPunch 110 with 5-pair head
	PA3561	ProPunch 110 with 4-pair head
R	PA4560	Replacement 5-pair head
R	PA4561	Replacement 4-pair head
R	PA4562	Replacement 5-pair blade cassette
R	PA4563	Replacement 4-pair blade cassette

NORTH AMERICA PHONE 1 800-642-2155

LATIN AMERICA

EMEA

PHONE 1 760-510-9539 PHONE +44 (0) 1633 627710


Non-Impact Punchdown Tools with Fixed Blades



- Non-impact, low-cost punchdown tools for 110, 66 & BIX
- Works with 28-22 AWG (.08 .5 mm2)
- · Solid or stranded, single insulation wire
- Comfortable rubber handle grip
- Performs both cut and punch functions
- · Perfect for small jobs and the do-it-yourself installer
- · Fits in the palm of your hand
- Typically lower in cost than replacement blades for punchdown tools

CAT. NO.	DESCRIPTION	WEIGHT
PA3580	110 Punchdown Tool	3 oz
PA3581	66 Punchdown Tool	3 oz
PA3582	BIX™ Punchdown Tool	3 oz

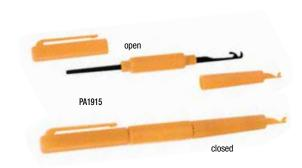
Punchdown Stripper



- Self-regulating strip depth
- · Fast and easy to use
- Great for CAT-5, CAT-5e, and CAT-6 data cable
- Built-in 110 punchdown (punch only)

CAT. NO.	DESCRIPTION	WEIGHT
PA1913	Punchdown stripper	2 oz

Pocket Probe Pick



Probe pick for pulling wire, slicing, stripping cable and cleaning debris off terminal panels. Small and lightweight—pen-sized with clip for carrying in pocket

- · Spudger tip
- Wire hook
- · Wire stripper and slitting tooth
- · Non-conductive scraping tip

CAT. NO.	DESCRIPTION	WEIGHT
PA1915	Pocket probe pick	3 oz

Can Wrench



- · Strips PVC insulation
- Strips outer jacket of AWG 22/4 and 24/4 telephone cable
- · Strips insulation of AWG 22 (.34 mm2) and AWG 24 (.20 mm2) wire
- 3/8" (9.5 mm) and 7/16" (11 mm) hex sockets for accessing panels
- · Durable shock-resistant design

CAT. NO.	DESCRIPTION: HEAVY DUTY KEYSTONE TIP-	WEIGHT
PA1900	Can Wrench	5 oz















Jack Terminator



- High-grade, hardened steel frame offers superior performance and durability
- Ratcheted action to ensure proper, consistent termination
- Adjustment feature for extra leverage applications
- Quick-change punch sets require no tools Removable jack cradle allows for alternate lacing option
- · Punch heads can be purchased separately
- Rubber-embedded handles provide extra comfort
- For use with Modular Jacks listed below including CommScope® (Systimax®, Uniprise®), Leviton®, OCC®, HellermannTyton®, Hubbell®Premise Wiring and Legrand® (Ortronics®)
- Lifetime Warranty (crimper frame only)

SPECIFICATIONS

Specifications	PA8100	General Jack Terminator™ With Punch Down Head-Set	General Punchdown Head-Set	General Punch Head Only
Length	9.6" (245 mm)	9.75" (248 mm)	1.6" (40 mm)	1" (26 mm)
Height	3.25" (80 mm)	4" (102 mm)	4" (102 mm)	2.1" (55 mm)
Width	1.25" (32 mm)	1.25" (32 mm)	1.25" (32 mm)	1.25" (32 mm)
Weight	1.25 lbs (575 a)	1.4 lbs (652 g)	2 oz (54 g)	0.8 oz (23 a)

CAT. NO.	DESCRIPTION	JACK COMPABILITY
PA8100	Jack Terminator™ Crimper Frame	Punchdown Head Set not Included
PA8105	Jack Terminator™ with Punchdown Head-Set	Systimax® - MPS100E, Uniprise® UNJ600/500
PA3711	Replacement Punchdown Head-Set	Systimax® - MPS100E, Uniprise® UNJ600/500
PA3811	Replacement Punch Head Only	Systimax® - MPS100E, Uniprise® UNJ600/500
PA8106	Jack Terminator™ with Punchdown Head-Set	Systimax® - MGS400, MGS500, MGS600
PA3712	Replacement Punchdown Head-Set	Systimax® - MGS400, MGS500, MGS600
PA8107	Jack Terminator [™] with Punchdown Head-Set	Leviton® - 41106, 41108, 5G108
PA3713	Replacement Punchdown Head-Set	Leviton® - 41106, 41108, 5G108
PA8108	Jack Terminator™ with Punchdown Head-Set	Leviton® - 61110, 5G110, 6110G
PA3714	Replacement Punchdown Head-Set	Leviton® - 61110, 5G110, 6110G
PA8109	Jack Terminator™ with Punchdown Head-Set	OCC® - KMJA5E, KMJA6, K6A
PA3715	Replacement Punchdown Head-Set	OCC® - KMJA5E, KMJA6, K6A
PA8110	Jack Terminator™ with Punchdown Head-Set	HellermannTyton® - RJ45FC5E, RJ45FC6
PA3716	Replacement Punchdown Head-Set	HellermannTyton® - RJ45FC5E, RJ45FC6
PA8111	Jack Terminator™ with Punchdown Head-Set	Hubbell® - HXJ Series
PA3717	Replacement Punchdown Head-Set	Hubbell® - HXJ Series
PA8112	Jack Terminator™ with Punchdown Head-Set	Ortronics® - TJ5E00, TJ600, TJ610
PA3718	Replacement Punchdown Head-Set	Ortronics® - TJ5E00, TJ600, TJ610

NORTH AMERICA LATIN AMERICA **EMEA** PHONE 1 760-510-9539 PHONE +44 (0) 1633 627710 PHONE 1 800-642-2155

All-in-One UTP Snagless Crimper



- · Cuts and strips round or flat cable
- All metal construction
- · Cushion grips for improved comfort and control
- For standard and "snagless" RJ45 connectors
- Also crimps RJ11/22 and RJ22 WE/SS style plugs

CAT. NO.	DESCRIPTION
PA1561	All-in-One UTP Snagless Crimper

All-in-One Ultra Telephone Tools



- · 4 crimp functions with a single tool without changing dies
- Crimps 4- position RJ22 handset
- Crimps 4- and 6- position RJ11/RJ12 connectors
- Crimps 8- position RJ45 (non-keyed)
- Embedded cable cutter and stripper
- Crimps 28-24 AWG (.08 .20 mm2) telephone and data cables
- Advanced ratchet system
- · Precision die-cast aluminum head
- Crimps 6- position RJ11-DEC offset type connectors (P/N 901014)

	CAT. NO.	DESCRIPTION
	PA901014	All-in-One Ultra Telephone Tool AMP (Tyco)
	PA901016	All-in-One Ultra Telephone Tool (WE/SS)
R	PA2530	Replacement blade kit

All-in-One Pro Telephone Tools



- Crimps 4- position RJ22 connectors
- Crimps 4- and 6- position RJ11/RJ12 connectors
- Crimps 8- position RJ45 (non-keyed) connectors
- Embedded cable cutter and stripper
- Crimps 28-24 AWG (.08 .20 mm2) telephone and data cables
- · Comfortable rubber-embedded handles
- · Built-in safety ratchet release

	CAT. NO.	DESCRIPTION
	PA1540	All-in-One Pro Telephone Tool AMP (Tyco)
	PA1530R	All-in-One Pro Telephone Tool (WE/SS)
R	PA2530	Replacement blade kit





B = BARE TOOL



Telephone Ratchet Crimper





- Combination tool terminates 8- position, 6- position and 4- position (45575 only) modular style plugs
- · No need to change crimping dies
- · Full-cycle ratchet mechanism provides consistent, quality terminations every cycle
- · Straight action ensures uniform crimp
- Small, compact design
- Built-in wire cutter and stripper for flat cable
- · All-steel frame has rust-resistant, black oxide finish

CAT. NO.	UPC NO.	DESCRIPTION
45553	45553	Telephone Ratchet Crimper
45575	45575	Telephone Ratchet Crimper

45575

Typically used for Modular Plug Connectors (See below) Our Telephone Ratchet Crimper was designed with a compact head to fit into tight spaces and ergonomic handles for operator comfort.

Modular Plug Connectors





RJ45

- RJ45 8-conductor modular plugs
- 50 micron gold plating
- Meets or exceeds EIA/TIA specifications

- RJ11 6-conductor modular plugs
- · For use with stranded wire
- 50 micron gold plating

WE/SS-STYLE 8P8C CONNECTORS

CONNECTOR TYPE	CABLE TYPE	QUANTITY	CAT. NO.
RJ45	Cat5e, Solid or Stranded Round, Flat or Oval	10/Pack 50/Pack 100/Pack	PA9546 PA9655 PA9549

RJ11



WE/SS-STYLE 6P6C CONNECTORS

	DESCRIPTION		
CONNECTOR TYPE	CABLE TYPE	QUANTITY	CAT. NO.
RJ11	Solid or Stranded Round, Flat or Oval	10/Pack	PA9520

NORTH AMERICA PHONE 1 800-642-2155

LATIN AMERICA

EMEA

PHONE 1 760-510-9539 PHONE +44 (0) 1633 627710

www.greenlee.com

EK50ML Micro Crimping Tool



Note: EK50ML138 is compatible with all Greenlee Kwik Cycle® and CrimpALL® dies for various types of cables and sizes.

See page 375-377 for the complete line of dies.

- · Ergonomic; total weight less than 2.2 lbs
- Crimp 3x faster with 90% less force
- LED work light
- 65% faster crimping cycle vs ratcheting tool.
- 250 crimps per cycle charge when crimping 10AWG wire.
- · Patented Jaw Actuation for crimping cycle
- Innovative trigger with PowerSense™ Technology
- · Overmolded grip for maximum comfort
- 10.8V Li-lon battery with charge indicator

SPECIFICATIONS

	Weight	2.2 lbs (1	l kg)
	CAT. NO.	UPC NO.	DESCRIPTION
N	EK50ML12011	03105	Crimping tool kit with 12mm jaw and 110V charger with carrying case
N	EK50ML13811	03108	Crimping tool kit with 13.8mm jaw and 110V charger with carrying case
N	EK50ML12022	03123	Crimping tool kit with 12mm jaw and 230V charger with carrying case
N	EK50ML13822	03124	Crimping tool kit with 13.8mm jaw and 230V charger with carrying case
N	EK50ML120B	03128	12mm jaw EK50ML bare tool
N	EK50ML138B	03130	13.8mm jaw EK50ML bare tool
R	MBP108	03127	10.8V EK50ML Li-lon Battery
R	MBC110	03125	10.8V EK50ML Li-lon Battery Charger, 110V
R	MBC230	03126	10.8V EK50ML Li-lon Battery Charger, 230V
R	EK50MLCASE	03131	EK50ML Carrying Case

COMPATIBLE DIE SETS

	Wezag®	Panduit®	Thomas & Betts®	Ideal®
EK50ML120	CS30, CS150	CT-2600,CT-300	Sta-Kon®	
EK50ML138				Crimpmaster™

CrimpALL® 8000 Series Crimpers



- · Ultra-smooth, fully ratcheting crimp cycle with built-in safety release
- Interchangeable die sets of heat-treated steel for long life
- · Soft, rubber-embedded handles
- Long-lasting tool that delivers over 50,000 crimp cycles.
- Rugged, double-plated jaw design to increase life span.
- · Lifetime warranty on tool; one-year on die sets
- · Angled head to prevent awkward wrist bending during operation
- Reduced handle grip distance makes it easy for both small and large hands
- Higher crimp force produced with less hand force so hand doesn't tire as quickly
- No breakover hand force the effort required by most crimpers to make the last click at the end of the cycle to complete the crimp the CrimpALL does the work
- Manufactured using the newest fine blanking technologies.
- EZI-Change[™] die screws make changing dies quick and easy no screwdriver required

	CAT. NO.	DESCRIPTION
	PA8000	CrimpALL® tool frame
R	PA2303	Replacement EZI-Change [™] die screws (2)









1300 Series Crimpers



- · Fully-ratcheting cycle with built-in safety release
- · Interchangeable die sets of heat-treated steel for long life
- Easy to use and maintain
- · Available as complete tool with die set inserted or separate tool frame and individual die sets
- Foam-lined case available to hold frame and 6 die sets together.
- · Lifetime warranty on tool; one-year on die sets
- EZI-Change[™] die screws make changing dies quick and easy no screwdriver required
- · Most precise and tightest tolerances on die sets in the industry
- Six ratchet gear settings for optimum crimp performance

	CAT. NO.	DESCRIPTION
	PA1302	Crimp tool frame
R	PA2303	Replacement EZI-Change™ die screws (2)
R	PA2346	Replacement Spring
_		The place of the second of the

CrimpALL® Interchangeable Die Sets for Modular Plugs

	DESC	CRIPTION		CAT. NO.	CAT. NO.	
	CABLE TYPE	CONNECTION	CRIMP SIZES	TOOL WITH DIE	DIE ONLY	REMARKS
2051 O 8-M5 WE/GS 2061	RJ45 - 8P8C (8 Pin)	Flat/Round, Solid/Stranded	RJ45 Unkeyed WE and SS	PA8030 PA1307	PA2061	Western Electric (WE)/Stewart Connector (SS)
2662 O Estroiz 9675 2062 O 2062	RJ11 & RJ12 - 6P6C, 6P4C, 6P2C	Flat/Round, Solid/Stranded	RJ11 & RJ12 Unkeyed WE and SS	PA8031 PA1340	PA2062	Western Electric (WE)/Stewart Connector (SS)
0 2063 RJ22 HANDSET 2063	RJ22 Handset - 4P4C (4 Pin)	Flat/Round, Solid/Stranded	4 Pin Handset WE and SS	PA8032	PA2063	Western Electric (WE)/Stewart Connector (SS)
2064 O RASS AMP 2064 O 2064	RJ45 - 8P8C (8 Pin)	Flat/Round, Solid/Stranded	RJ45 Unkeyed AMP	PA8033 PA1342	PA2064	AMP (Tyco) Inc. Connectors Only
2000 0	RJ50 - 10P10C (10 Pin)	Flat/Round, Solid/Stranded	RJ50 Unkeyed WE and SS	PA8036 PA1345	PA2068	Virginia Plastics (VP)
O 2000	British Telecom 6 Pole Plug	Flat/Round, Solid/Stranded	BT 6 Pole		PA2032	British Telecom Plugs Only
0 26M	RJ45, AMP/Molex Connectors for dia. Cable	6.0mm Dia. Round, Shielded (STP)	RJ45 STP AMP & Molex, 6.0mm dia. cable		PA2674	AMP (Tyco) Inc. & Molex

CrimpALL® Interchangeable Die Sets for Specialty Crimpers

DESCRIPTION					
CABLE TYPE	CONNECTION	CRIMP SIZES	TOOL WITH DIE	DIE ONLY	REMARKS
RJ45 WE/SS & RG6/RG6 Quad CATV "F"	UTP 4-Pair & RG6/ RG6 Quad	RJ45 WE/SS 8-pin & 0.360" (9.1mm) HEX/0.324" (8.2mm) HEX	PA8045 PA1387	PA2687	For standard RJ45 WE/SS Modular Plugs & 1-piece RG6/RG6 Quad CATV "F" conns.

NORTH AMERICA PHONE 1 800-642-2155 LATIN AMERICA

EMEA

PHONE 1 760-510-9539 PHONE +44 (0) 1633 627710

CrimpALL® Interchangeable Die Sets for Coaxial Connectors

	DE	SCRIPTION		CAT. NO.	CAT. NO.	
	CABLE TYPE	CONNECTION	CRIMP SIZES	TOOL WITH DIE	DIE ONLY	REMARKS
O 2004 .213 .256 .088 2004 O	RG58, RG59, RG62AU	BNC/TNC and 3 Piece	0.256" (6.5mm, 0.213" (5.4mm), 0.068" (1.7mm) HEX	PA8001 PA1317	PA2034	Common 2-piece and 3-piece BNC/TNC
0 2848 178 0,62,068 285 187 2448 0	RG174, RG59/62, mini-coaxial 75-ohm	HDTV SMA, True 75-ohm BNC/TNC, Mini-UHF	0.255" (6.5mm), 0.197" (5.0mm), 0.178" (4.5mm), 0.068" (1.7mm) HEX & 0.042" (1.0mm) SQ	PA8002 PA1366	PA2648	Common 2-piece and 3-piece BNC/ TNC (Kings, ADC, Amphenol, etc.)
0 Note 324 Note 325 Note 325 N	RG59, RG6, Belden 8281, Belden 1694A	HDTV BNC/TNC/CATV "f" True 75-ohm	0.324" (8.2mm), 0.255" (6.5mm), 0.068" (1.7mm) HEX & 0.052" (1.3mm), 0.042" (1.0mm) SQ	PA8003 PA1367	PA2649	Common 2-piece and 3-piece BNC/ TNC (Kings, ADC, Amphenol, etc.)
O 2857 U	RG6, Belden 1694, Bleden 1694A	HDTV BNC/TNC True 75-ohm	0.278" (7.0mm), 0.275" (6.9mm), 0.068" (1.7mm) HEX & 0.042" (1.0mm) SQ	PA8004 PA1368	PA2657	Common 3-piece BNC/TNC (Kings & ADC HDTV)
0 1055 150 210 042 068 197 176	RG58, Mini-59, RG- 174, small coaxial	SMA, SMB, Mini-59 BNC/ TNC, Mini-UHF	0.128" (3.2mm), 0.213" (5.4mm), 0.197" (5.0mm), 0.178" (4.5mm), 0.068" (1.7mm) HEX & 0.042"(1.0mm) SQ	PA8005 PA1363	PA2653	Common 2-piece and 3-piece SMA/ SMB/BNC/TNC & Mini-UHF
2046 0 2046 0	RG58, RG174, AT&T 735, 50 and 75-ohm	Thinnet, BNC/TNC, Mini-UHF	0.213" (5.4mm), 0.178" (4.5mm) 0.068" (1.7mm) HEX & 0.042" (1.0mm) SQ	PA8006 PA1335	PA2046	50/75 ohm small 2-piece & 3-piece BNC/TNC (Kings, ADC, etc.)
0 2047 .088 ur 315 .292 .042 2047 0	RG59, RG62, Belden 8281, 50 and 75-ohm	BNC/TNC and Mini-UHF	0.315" (8.0mm), 0.252" (6.4mm), 0.068" (1.7mm), HEX 0.042" (1.0mm) SQ	PA8007 PA1336	PA2047	75 ohm 2-piece & 3-piece BNC/TN0 (Kings, ADC, Amphenol, etc.)
0 2051 .173 .128 .468 0	RG174, RG179 and Small Cable Connection	BNC/TNC	0.178" (4.5mm), 0.128" (3.2mm), 0.068" (1.7mm) HEX	PA8008 PA1338	PA2051	Common 2-piece and 3-piece BNC/ TNC/SMA/SMB
2048 O 204 208 O	RG6 and RG6 Quad, Belden 1694A	BNC and CATV "F" Type & HDTV	0.360" (9.1mm), 0.324" (8.2mm), 0.068" (1.7mm) HEX	PA8012 PA1356	PA2045	Common 2-piece and 3-piece BNC/ TNC and CATV "F" 2-piece
2042 .346 .256 .315 2042 O	RG59, RG6 Video Cable	CATV "F" Type	0.346" (8.8mm)m 0.319" (8.2mm), 0.256" (6.5mm) HEX	PA8013 PA1328	PA2042	Crimps Ferrules or Sleeves Only
0 2656 429 480 100 2636 O	RG8, RG11, RG213	N-Type	0.429" (10.9mm), 0.100" (2.54mm), 0.080" (2.03mm) HEX	PA8014 PA1365	PA2656	Common 2-piece and 3-piece "N"- Type (Kings, ADC, Amphenol, etc.)
O 2039 U	RG8, RG11, RG213, RG216	N-Type, MS39012 Type	0.415" (10.5mm), 0.095" (2.4mm) HEX	PA8015 PA1319	PA2039	Crimps Pins and Ferrules
0 90 90 90 90 90 90 90 90 90 90 90 90 90	Belden 1855A, 1865A, 1505A, 1505F, 1694A, 1694F, 179DT	HDYV BNC/TNC True 75-ohm	0.178" (4.5mm), 0.255" (6.5mm), 0.278" (7.0mm), 0.068" (1.7mm), 0.041" (1.0) HEX	PA8049 PA1389	PA2699	Kings, ADC, B&L, Trompeter, Amphenol, Switchcraft

Teflon® is a registered trademark of Dupont











CrimpALL® Interchangeable Die Sets for Insulated Terminal Crimpers

	DESCRIPTION					CAT. NO.	
		CABLE TYPE	CONNECTION	CRIMP SIZES	TOOL WITH DIE	DIE ONLY	REMARKS
_@	2035 O	Insulated Terminals and Lugs	Solid or Stranded Wire, 22-10 AWG (.34 - 6 mm²)	12-10 (Yellow), 16-14 (Blue), 22-18 (Red), (6-4 / 2.5 - 1.5 / .3475 mm²)	PA8021 PA1305	PA2035	For Large Professional Terminals (Panduit, T & B, etc.)
	2040 O	Insulated Terminals and Lugs	Solid or Stranded Wire, 22-12 AWG (.34 - 4 mm²)	12-10 (Yellow), 16-14 (Blue), 22-18 (Red), (4/1.5 - 2.5 / .34 75 mm²)	PA8022 PA1308	PA2040	For Standard Commercial Terminals (Hardware Store Brands)
1111	2029 O	Insulated Terminals and Lugs	Solid or Stranded Wire, 26-14 AWG (.10 - 2.5 mm²)	16-14 (Blue), 22-18 (Red), 22-26 (Yellow) (1.5 - 2.5 / .34 - .75 / .3410 mm²)	PA8023 PA1334	PA2029	For Smaller Wire Barrel Terminals

CrimpALL® Interchangeable Die Sets for Non-Insulated Terminal Crimpers

	DESCRIPTION				CAT. NO.	CAT. NO.	
		CABLE TYPE	CONNECTION	CRIMP SIZES	TOOL WITH DIE	DIE ONLY	REMARKS
ומו ומו	0 2031 0 2031 0	Non-Insulated Terminals and Lugs	Solid or Stranded Wire, 22-8 AWG (.3410 mm2)	10-8 / 14-12 / 18-16 / 22-20 (6 - 10 / 2.5 - 4 / .75 - 1.5 / .3450 mm2)	PA8024 PA1322	PA2031	For Standard Commercial Terminals

CrimpALL® Interchangeable Die Sets for Open Barrel, Box and Terminal Systems

DESCRIPTION					CAT. NO.	
	CABLE TYPE	CONNECTION	CRIMP SIZES	TOOL WITH DIE	DIE ONLY	REMARKS
D 20033 O 2003 O 2003 O O O O O O O O O O O O O O O O O O	Open Barrel Non- Insulated Terminals, Narrow Lugs and Power Contacts	Solid or Stranded Wire, 22-10 AWG (.34 - 6 mm²), F Type*	22-18 / 16-14 / 12-10 (3475 / 1.5 - 2.5 / 4-6 mm²)	PA8026 PA1306	PA2033	For Standard Commercial Terminals
O 2099 0 2099 0 2099	Open Barrel Non- Insulated Terminals, Wide Lugs and Power Contacts	Solid or Stranded Wire, 22-14 AWG (.34 - 2.5 mm²), F Type*	16-14 / 22-18 (1.5 - 2.5 / .3475 mm²)	PA8027	PA2096	For Standard Commercial Terminals
O 2097 O O	Open Barrel D-Sub Contact Pins RS-232	Solid or Stranded Wire, 28-20 AWG (.0850 mm²), F Type*	28-24 / 22-20 (.082 / .345 mm²)	PA8029 PA1359	PA2097	For Standard D-sub Pins Only; not for HD D-subs

CrimpALL® Interchangeable Die Sets for Wire Ferrules

	DESCRIPTION					CAT. NO.	
		CABLE TYPE	CONNECTION	CRIMP SIZES	TOOL WITH DIE	DIE ONLY	REMARKS
200	0 84 0	Insulated & Non- Insulated Wire Ferruls	Solid or Stranded Wire, 22-10 AWG (.34 - 6 mm2)	22-20 / 18-16 / 14-12 / 10 (.3455 / .75 - 1.5 / 2.5 - 4 / 6 mm2)	PA8025 PA1360	PA2095	For DIN or US Type Wire Ferrules

LATIN AMERICA EMEA NORTH AMERICA PHONE 1 800-642-2155 PHONE 1 760-510-9539 PHONE +44 (0) 1633 627710

D-sub Indent Crimpers



- · Adjustable Pin Height Locator
- · Cushion Grips for comfort

CAT. NO.	DESCRIPTION
PA1460	D-sub 4 Indent Crimper 26-20 AWG
PA1461	D-sub 4 Indent Crimper 20-12 AWG
PA1462	D-sub 8 Indent Crimper 26-20 AWG

Electrical Terminal Crimper



- D-sub Pins & Sockets 26-28 AWG
- Butt-Insulated Connectors 22-26 AWG
- Telephone Piercing Spade Lugs 22-26 AWG
- · Open Barrel Connectors 14-18, 20-22 AWG

CAT. NO.	DESCRIPTION
PA1176	Multi-Purpose Electrical Terminal Crimpe

EDAC/ELCO Crimper



Pin locators



Crimp tool for broadcast professionals terminating loose 28-18 AWG (.08-75 mm²) EDAC and ELCO rack and panel open barrel contacts

- Crimps EDAC pins 516-290-590 & 516-290-591 along with ELCO pins 000-60-8017-03-13
- Embedded pin locators properly align pins to ensure accurate, reliable crimping
- · Fully-ratcheted to prevent under crimping
- · Requires low hand force and provides superior crimp force
- True ergonomic design for extreme comfort and performance
- Non-slip, soft rubber handles
- Double-plated for extended long-life and crimping accuracy
- · Factory-calibrated and set for precision

SPECIFICATIONS

 Weight
 19 oz. (538 g)

 CAT. NO.
 DESCRIPTION

 PA1670
 EDAC/ELCO Crimper





Open Barrel Contact Pin Crimper



Professional crimping tool for open-barrel box and round connector contacts with a wire range of 30-18AWG (0.05-.75 mm2)

- · Precision fixed dual-plate dies for crimp accuracy
- · Crimps non-insulated terminal lugs, cable lugs and parallel and serial splices or "F-Type"
- Works with Molex, Waldom & Leoco-type connectors
- Durable steel construction for long life
- Rubber-embedded ergonomic handles for low-effort operation

SPECIFICATIONS

Weight 14 oz. (400 g)

Range Small: 30-24 AWG (0.05-.20 mm2)

Medium: 22-18 AWG (.34-.75 mm2)

CAT. NO.

DESCRIPTION

PA1645 Open Barrel Contact Pin Crimper

Open Barrel Contact Pin Crimper



Professional crimping tool for open-barrel box and round connector contacts with a wire range of 24-14 AWG (0.2-2.5 mm2)

- · Precision fixed dual-plate dies for crimp accuracy
- · Built-in locator
- Crimps non-insulated terminal lugs, cable lugs and parallel and serial splices or "F-Type"
- · Works with Molex, Waldom & Leoco-type connectors
- · Durable steel construction for long life
- Rubber-embedded ergonomic handles for low-effort operation

SPECIFICATIONS

Weight 14 oz. (400 g)

Range Small: 24-22 AWG (0.05-.20 mm2)

Medium: 18-14 AWG (.34-.75 mm2)

CAT. NO.

DESCRIPTION

PA1631

Open Barrel Contact Pin Crimper

NORTH AMERICA PHONE 1 800-642-2155 LATIN AMERICA

EMEA

PHONE 1 760-510-9539 PHONE +44 (0) 1633 627710

www.greenlee.com

Kwik Cycle® 9" Crimp Frame



- Used to manually crimp a wide variety of connectors and terminals to factory specifications
- Frame features a precision full-cycle ratchet for accurate, repeatable crimps every cycle
- Crimp release lever improves throughput by eliminating rejected terminations due to improper connector positioning
- Frame features a tension adjustment preset at the factory for optimum performance
- High-leverage force and ergonomically-designed handle provides comfortable use
- Frame and dies are manufactured from heat-treated, hardened tool steel for superior function and long life
- All die sets are easily interchangeable with a simple screwdriver.

CAT. NO.	UPC NO.	DESCRIPTION
45504	45504	Kwik Cycle 9" Crimp Frame





Kwik Cycle® 9" Interchangeable Die Sets for Insulated & Non-Insulated Terminals

		DESCRIPTION		CAT. NO.	UPC NO.	CAT. NO.	UPC NO.
CON	NNECTION		FEATURES	TOOL WIT	H DIE	DIE ONLY	
	22-10 AWG	20 (0 D=0 =0	Color Coded nests for easy identification Standard insulated terminals, ring tongue, spade lug, slide on and but splices	45500	45500	45509	45509
	22-10 AWG	20 (0 D=0 =0	Color Coded nests for easy identification for fully insulated slide-on style connectors AMP Ultrafast™ style	45501	45501	45570	45570
	26-16 AWG	20 (0 0=0 =0	For mini insulated terminals with smaller wire barrels. Rlng tongue, spade, slide on and butt splices			45565	45565
E	22-8 AWG		For non-insulated terminals and splices	45505	45505	45507	45507









Heat Gun



- Electronic variable heat control ranging from 250-1100° F (120-590° C)
- Two speeds: high & low
- · Double insulation safeguards injury from possible electrical failure inside gun
- · Comfortable, lightweight design reduces operator fatigue
- Three nozzles included: window nozzle, deflection nozzle and .47" (12 mm) focusing nozzle
- UL listed

SPECIFICATIONS

Power reqs.	120VAC 60 Hz
Current draw	7.5 amps max.
Power cons.	1200 watts max.

ı	CAT. NO.
	PA1873

DESCRIPTION

Heat gun

Desoldering Tools



- Removes solder with simple push-button operation
- Standard (regular & anti-static) replacement tips available
- Repair kits come complete with replacement spring and suction rods
- Durable metal frame

CAT. NO. DESCRIPTION: DESOL		DESCRIPTION: DESOLDERING TOOLS
	PA1700	Desoldering tool (standard)
R	PA2712	Standard replacement tip

Cable Tie Gun



- For use with plastic cable ties up to 0.25" (6.35 mm) in width
- · Neatly fastens and cuts in one action
- · Adjustable tension for changing cable bundle pressure
- · Automatic cable tie cut off

DESCRIPTION CAT. NO. PA1828-1 Cable tie gun

Note: Leaves 1 mm tab of lock after cut is made.

Kwik Cycle® Cable Tie Guns



- Tension adjustment allows the user to adapt the tool to the size of the tie
- · Automatic cut-off eliminates sharp edges on ties

CAT. NO.	UPC NO.	DESCRIPTION
45306	45306	Standard Cable Tie Gun
45300	45300	Heavy-Duty Cable Tie Gun

HDMI TOOLS

A PRODUCT VIDEO IS
AVAILABLE, SCAN THIS QR
CODE OR VISIT:
www.youtube.com/GreenleeDEMO





- Use with Greenlee® 24 AWG HDFT™ cable & connectors
- Cuts 24 AWG HDFT[™] cables, strips outer jacket and twisted pair shielding
- Curved blade for cutting HDMI®* and HDFT™ cables
- Precision stripping cavity for removing outer jacket on 24 AWG HDFT™ cables
- Exclusive cavity for removing twisted pair shielding on 24 AWG HDFT[™] cables

CAT NO.	UPC NO.	DESCRIPTION
PA1192	00072	Cable Prep Tool

24 AWG HDMI®* Field Terminating Cable



- Use with Greenlee® HDFT™ Connectors
- Make premium HDMI®* High Speed with Ethernet cables
- Supports HDMI®* 1.4 features: 3D, Ethernet and Audio Return
- 100' 24 AWG HDFT™ cable
- Solid-core long grain copper
- Fifth twisted pair for Ethernet and audio return
- Other HDMI®* 1.4** features supported: 10.2 Gbps Data Rate, 3D Video Formats, Deep Color and 4k x 2k Resolution

CAT NO.	UPC NO.	DESCRIPTION	
FTHD24-100	00079	100' 24 AWG Field Terminating Cable	

HDMI®* Field Terminating Connectors



HDMI Equivalent HDMI® Registered trademark of HDMI Licensing, LLC HDFT™ Trademark owned by the Quest Group

- Make custom length, premium HDMI®* cables
- Eliminates cable clutter
- Costs less than pre-terminated cables
- 10 or 50 pack 24 AWG HDFT™ Connector Components
- Use With Greenlee® 24 AWG HDMI®* Field Terminating Cable only
- Includes main connector terminal block and wire guides
- Guides are mated and colorcoded for 24 AWG HDMI®* Field Terminating cable
- Make custom length, premium HDMI®* High Speed with Ethernet cables

CAT NO.	UPC NO.	DESCRIPTION	
HDCN24-10	00073	Field Terminating Connectors (10 Pack)	
HDCN24-50	00074	Field Terminating Connectors (50 Pack)	







HDFT™ Pro Deluxe Kit



- Make custom length, premium HDMI®* cables
- · Eliminates cable clutter
- · Costs less than pre-terminated cables

14 Piece Kit Includes:

- 1) PA1192 HDMI®* HDFT™ Cable Prep Tool
- (1) PA8700 HDMI®* HDFT™ Termination Tool
- (10) HDCN24-10 HDMI®* Field Terminating Connectors
- (1) PA1175 Media Cable Cutter
- (1) TC-30 Deluxe Carrying Case

CAT NO.	UPC NO.	DESCRIPTION
PA4017	00099	Pro Deluxe Kit

HDFT™ Pro Kit



12 Piece Kit Includes:

- (1) PA1192 HDMI®* HDFT™ Cable Prep Tool
- (1) PA8700 HDMI®* HDFT™ Termination Tool
- (10) HDCN24-10 HDMI®* Field Terminating Connectors

CAT NO.	UPC NO.	DESCRIPTION
PA4019	00101	Pro Kit

Pro HDMI® Cable Tester



- 14 LED readout for easy checking
- · Sweep function checks for crossed wires
- 9V battery included

CAT NO.	UPC NO.	DESCRIPTION
PA1599	00075	Pro Cable Tester

HDFT™ Die Set



HDMI Equivalent HDMI® Registered trademark of HDMI Licensing, LLC HDFT™ Trademark owned by the Quest Group

- · Precision cast 4140 steel for durability
- · High tensile steel cutting blades for long life
- · Error-proof design avoids misalignment

CAT NO.	UPC NO.	DESCRIPTION
PA4003	00098	Die Set

NOTES



