

(2.54 mm) .100"

IM BODY FLAT RIBBON IDC CABLES

SPECIFICATIONS

For complete specifications see www.samtec.com?IDSS. www.samtec.com?IDSD, www.samtec.com?IDMS or www.samtec.com?IDMD

Insulator Material: Black Glass Filled Polyester

Plating: Au over 50 μ " (1.27 μ m) Ni or Sn over 100 μ " (2.54 μ m) Cu or 50 μ " (1.27 μ m) Ni Wire:

28 AWG 7/36 stranded Tinned Copper
Temperature Range:
-20 °C to +105 °C
(Rainbow Cable) -40 °C to +105 °C (Gray Cable) Contact (IDSS/IDSD):

Terminal (IDMS/IDMD):

Phosphor Bronze Current Rating (IDSD/TST): 3.4 A per pin (2 pins powered)

Current Rating (IDMD):

3 A per pin (2 pins powered) **Lead Size Range:** (0.56 mm) .022" SQ to (0.71 mm) .028" SQ Lead Insertion Depth: (5.59 mm) .220" to (6.22 mm) .245"

RoHS Compliant:

RECOGNITIONS

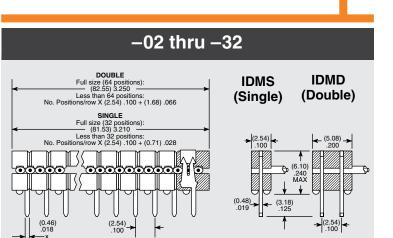
For complete scope of recognitions see www.samtec.com/quality

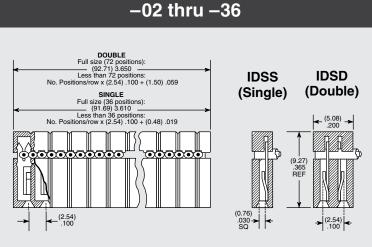


Mates with: TSW, MTSW, TSM, EJH, PHT, HMTSW, HTSW, HW, DW, EW, ZW, MTLW **IDSD Mates with:** TST, HTST, ZST, BST, EJH



NO. PINS **STRIP** OPTION **PER ROW** = Single = Double (Color coded cable N/A for 31 thru 36 pins/row.

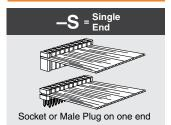




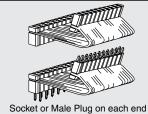
(For square or long tail see HCMX Series)

Due to technical progress, all designs, specifications and components are subject to change without notice WWW.SAMTEC.COM

ASSEMBLY



-D = Double End






Male Plug on one end with socket on other. **Begin part number with IDM.**

OTHER SOLUTIONS

Molded-To-Position IDC Assemblies

- Low profile
- Skinny side locks
- Dual beam contacts
- Single and double row




Note:

This Series is non-standard, non-returnable.



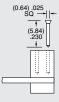


"XX.XX" = Assembled Length



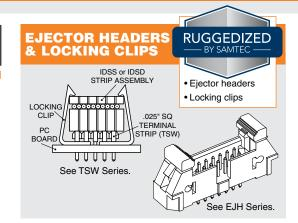
OPTION

POLARIZING KEY



Optional polarizing key for use with IDSS & IDSD Series. Also polarizes SSW, SSQ, ESW & ESQ Series. Black High Temperature Thermoplastic

Order: Part Number PK-01-06 (Available in wheels of six each)



= Tin Plating (Both ends)

Tin IDM 10 μ" (0.25 μm) Gold IDS (-T End Assembly Required)

10 $\mu^{\text{\tiny{II}}}$ (0.25 $\mu m)$ Gold IDM Tin IDS (-T End Assembly Required)

Standard plating is selective gold over BeCu contact for IDS; Selective gold over phosphor bronze for IDM.

–P "XX"

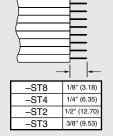


cable has one red edge. IDSS and IDMS uses .100" centerline cable. IDSD and IDMD uses .050" centerline cable. Cable is 28 AWG 7/36 copper wire. Standard cable is same as above except color coded.

-ST "X"

= Stripped & Tinned

Specify Suffix from table. All dimensions are ± 1/16" Not available in 28 positions and higher.

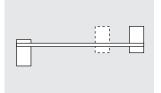


-S "XX" = Daisy Chain Single

"XX" ± 1/8" min. Single Row Connectors (IDSS) Outer Most 4 " minimum —

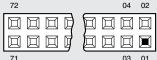
When mating double row connector with two single row connectors, the outer most single will be connected to Conductor #1 and the inside single to Conductor #2.

-R= Reversed



−M = Middle Reversed

=Polarized

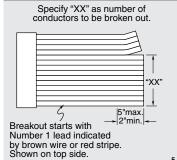


Specify "XX" as position. For Double the same position will be polarized on both ends. (Not available on IDM unless transfer, then only the socket is polarized.)

-G = Gray Cable

Specify -G for Gray cable. Gray

B "XX"

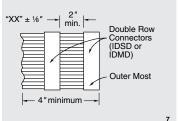


-RW = Reversed Wiring

#1 wire opposite position #1.

–D "XX"

= Daisy Chain, Double



<u>-W "XX"</u>

= Wiring Reversed Daisy Chain, Single

Same as -S "XX" except outer strip connected to Conductor #2 and inside strip connected to Conductor #1.



Requires -SXX, -WXX or -DXX

-O = Outside Reversed



Requires -SXX, -WXX or -DXX

Due to technical progress, all designs, specifications and components are subject to change without notice.

WWW.SAMTEC.COM