*95706-X X X X

1

FÇ

2	
5	

PDS: Rev :D3

STATUS:Released

		\subseteq	~			\subseteq		
1	2		FCIconnect	.cor			3 4	
	PRODUCT NO.	STAND OFF		DIM "P"		MOUNTING STYLE	7	
	95706-XXX		SOLDER TAIL	(mm)	SHEET NO.	TO PCB		
	000	0	R/A	2.8			-	
	000LF	0	R/A	2.8		TOP MOUNT		
	001	0	SMT STAGGERED	//	NO.2	BLACK_COLOR		
	002	0	SMT IN LINE	<i></i> //				
	010	4	R/A	2.8				
	020	5	R/A	2.8		<u>/////////////////////////////////////</u>		
	040	2	R/A	2.5				
	010LF	4	R/A	2.8	NO.3			
	020LF	5	R/A	2.8				
	040LF	2	R/A	2.5				
	500	0	R/A	2.8				
	500LF	0	R/A	2.8				
	501	0	SMT STAGGERED	<i></i> //	NO.4	BOTTOM MOUNT		
	502	0	SMT IN LINE			95706-5XX		
	510	4	R/A	2.8				
	520	5	R/A	2.8		╽╺┨╷└╺╍────┕╴┝		A
	540	2	R/A	2.5	NO.5	-NATURAL(WHITE)COLOR		
	510LF	4	R/A	2.8				
	520LF	5	R/A	2.8				
	540LF	2	R/A	2.5				
K X X LEAD FREE LF	0 : R/A 1 : SMT ST 2 : SMT IN 5 : R/A	AGGERED (F LINE (F	OR LOWER & SIN OR LOWER ONLY) OR LOWER ONLY) OR UPPER ONLY)	GLE)				
STAND OFF	0 : 0mm 1 : 4mm 2 : 5mm 4 : 2mm 0 : TOP M0 5 : BOTTOM				B V00619 RGD 3, C N05-0048 WB 05 D EX-N-011445 ZK 04 - - - - - - - - - - - - - - - - - - - - - - - - - - - - - - - -	ISU1302 ISU1101 a.te tolerances unless /30/00 angle angle /29/03 angle angle /29/03 angle angle /20/01 often angle /20/02 often angle /20/03 often angle /20/03 often angle /20/03 often angle /20/03 often angle /20/04 angle angle /20/05 angle angle /20/05 angle angle /20/05 angle blannn /20/05 blannn angle	13 68 POS. EJECTOR HEADER ASS 1051 scale 1:1 FOR LOW VOLTAGE	ize 14
					index sheet	1 2 3 4 5		F

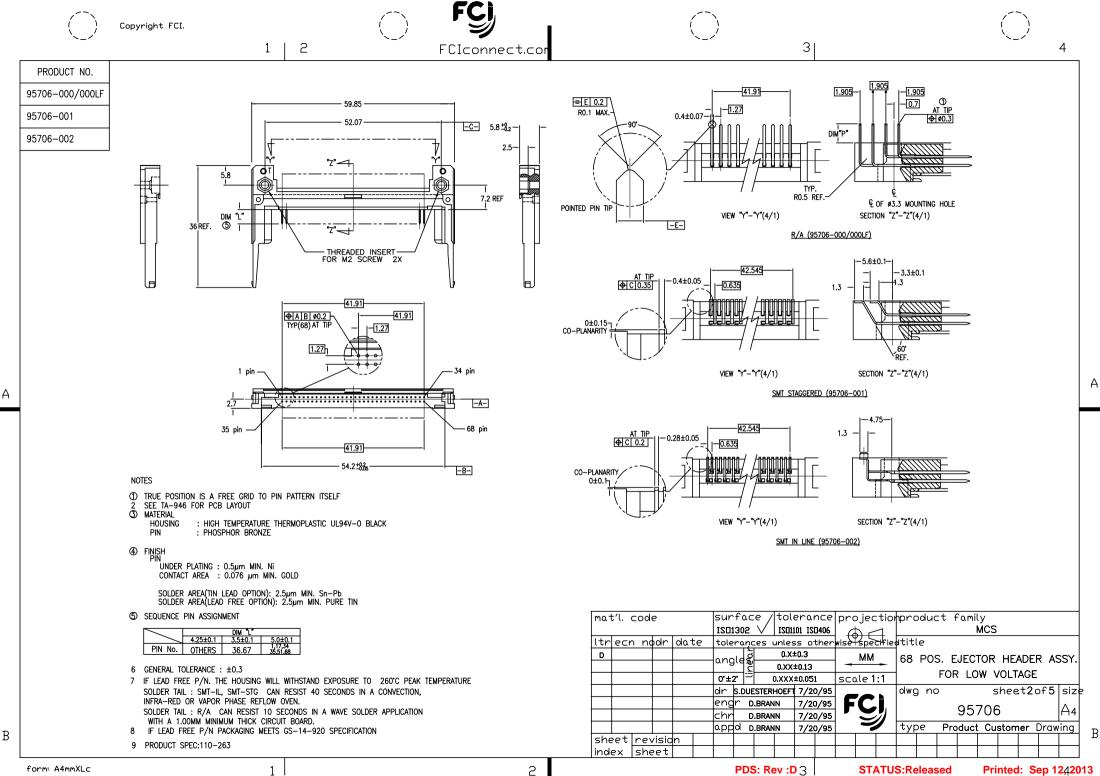
А



Printed: Sep 124 2013

В

2

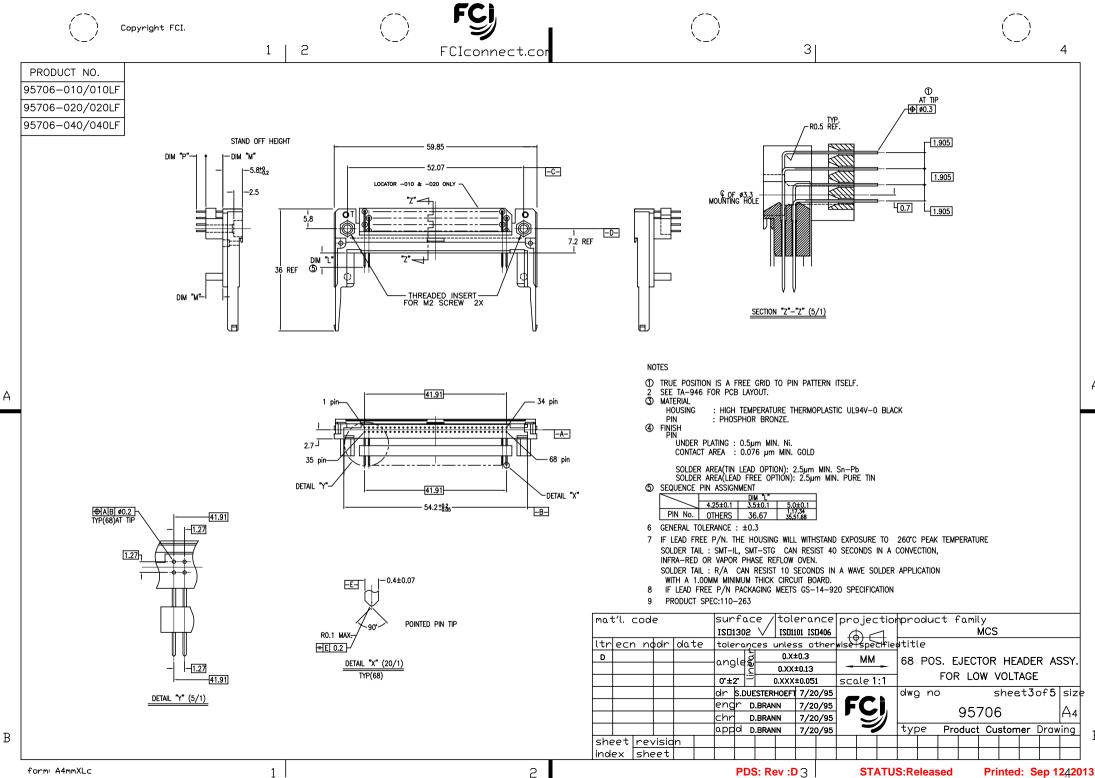


2

В

PDS: Rev :D 3

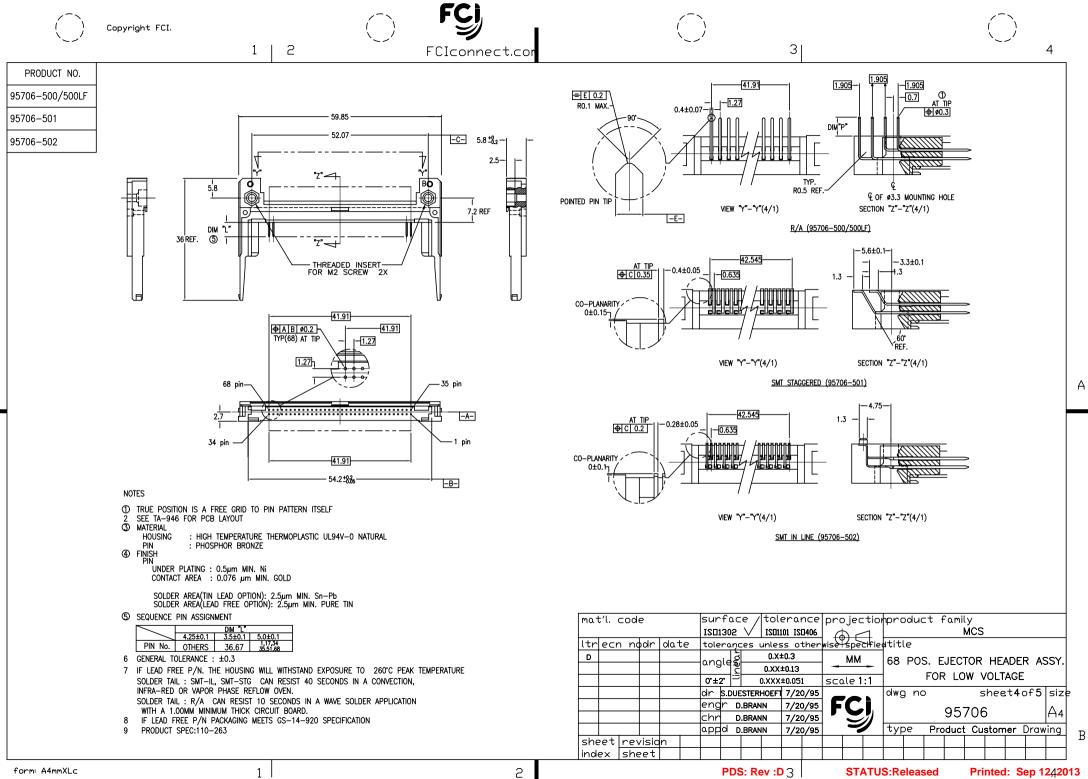
STATUS:Released Printed: Sep 1242013



Α

В

2

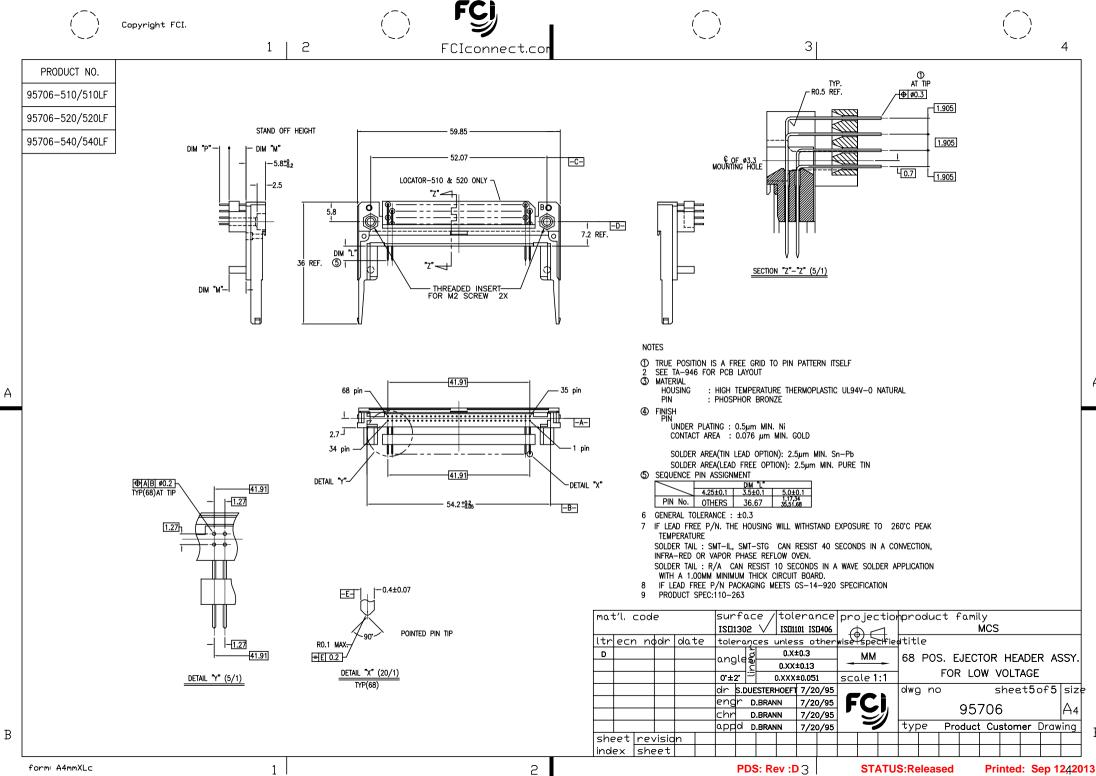


В

Α

PDS: Rev :D3

STATUS:Released



Α

В